

BUISE STRIE

FOOTBALL

BOISE STATE MEDIA RELATIONS

1910 University Dr.; Boise, ID 83725

Joe Nickell, Assistant AD/Communications // joenickell@boisestate.edu Aaron Juarez, Assistant SID // aaronjuarez@boisestate.edu Pete Clark, Graduate Assistant SID // peterclark736@boisestate.edu

2016 SCHEDULE / RESULTS

Sept. 3 (SAT)	@ Louisiana
ESPN3	W, 45-10
Sept. 10 (SAT)	WASHINGTON ST
ESPN2	W, 31-28
Sept. 24 (SAT)	@ Oregon State
FS1	W, 38-24
Oct. 1 (SAT)	UTAH STATE *
ESPN2	W, 21-10
Oct. 7 (FRI)	@ New Mexico *
CBS SN	W, 49-21
Oct. 15 (SAT)	COLORADO ST *
ESPN2	W, 28-23
Oct. 20 (THUR)	BYU
ESPN	W, 28-27
Oct. 29 (SAT)	@ Wyoming *
CBS SN	5 p.m.
Nov. 4 (FRI)	SAN JOSE ST *
ESPN2	8:15 p.m.
Nov. 12 (SAT)	@ Hawai'i *
CBS SN	5 p.m.
Nov. 18 (FRI)	UNLV *
	_
ESPN2	7 p.m.
ESPN2 Nov. 25 (FRI)	7 p.m. @ Air Force *

QUICK FACTS

Location: Boise, Idaho
Founded: 1932
Enrollment:
Nickname: Broncos
Colors: Blue and Orange
Stadium: Albertsons Stadium
(36,387)
Surface: Blue Field Turf
Conference: Mountain West
President: Dr. Robert Kustra
Athletic Director: Curt Apsey
Head Coach: Bryan Harsin
Record at Boise State:
28-6, 3rd Year

Overall Record: 35-11, 4th Year

GAME 8

BOISE STATE @ WYOMING

#13 (AP)/#13 (COACHES) BOISE STATE 7-0, 3-0 MW

DATE:.....Saturday, Oct. 29
TIME:5 p.m. (MT)
TV:CBS Sports Notwork
.....Rich Waltz (Play-by-Play)
.....Adam Archuleta (Analyst)
.....Cassie McKinney (Sidelines)

WYOMING 5-2, 3-0 MW

LOCATION: Laramie, Wyo. STADIUM:
.. War Memorial Stadium (29,181)
RADIO: ... Bronco Radio Network
..... Bob Behler (Play-by-Play)
..... Pete Cavender (Analyst)

BRONCO GAME NOTES

THE GAME: The Boise State football team, now ranked 13th in both the Associated Press and Amway Coaches Polls, travels to Laramie, Wyo., this week to square off against Wyoming in a match-up of Mountain West teams tied atop the Mountain Division standings. The Broncos (7-0, 3-0 MW) and Cowboys (5-2, 3-0 MW) are slated to kick at 5 p.m. at War Memorial Stadium, and the game will be nationally televised by CBS Sports Network.

THE SERIES: The Broncos are a perfect 10-0 against the Cowboys in a series that dates back to 2002, including five-straight victories as conference rivals in the Mountain West. The Broncos' five wins at War Memorial Stadium have been by an average of 30.8 points.



The 2016 Boise State football campaign marks the 30th anniversary of the world-famous Blue Turf at Albertsons Stadium.

Boise State installed the first nongreen field for the 1986 season, and since that time is a combined 169-36 on The Blue, a winning percentage of .824.

Since 2000, Boise State has gone 100-6 at home (.943), the nation's best home winning percentage during that time.

TABLE OF CONTENTS

3 National Polls / Poll Notes 4 National Rankings 5 Mount Rushmore / MW Standings / MW Schedule 6 Opponent Schedules / Future Schedules / Depth Chart 8 Game Notes / Drive Summary 9 Game Notes / The Hammer 10 Game Notes / Explosives 11 Game Notes / Broncos in the NFL 12 Game Notes / Jersey Combinations 13 Game Notes / Jersey Combinations 14 Game Notes / Bronco Radio Network 15 Individual Notes / Bronco Radio Network 15 Individual Notes / All-Blue Team 16 Individual Notes / Captains 18 Head Coach Bryan Harsin 19 Bronco Assistant Coaches 20 Power Five Comparison 21 Statistical Comparison 22 Starters / Participation 23 .The Blue / Albertsons Stadium 24 Non-Saturday Games
•
24 Non-Saturday Games
25-27 The Last Time 28-31. Game-by-Game Summaries
32-33 Rosters / Pronunciation
34-39 2016 Statistics

BRONCO GAME NOTES

ONE OF THE LAST UNBEATENS: Boise State, at 7-0, is one of only nine schools in the country that has yet to lose a game in 2016, a list that also includes Alabama (8-0), Baylor (6-0), Clemson (7-0), Michigan (7-0), Nebraska (7-0), Washington (7-0), West Virginia (6-0) and Western Michigan (7-0).

A CHANCE TO CONTROL THE MOUNTAIN: Saturday's meeting between a pair of 3-0 (Mountain West) teams in Boise State and Wyoming is crucial to the Broncos' pursuit of the Mountain Division crown. While the teams are tied atop the division, a Bronco win would give Boise State what would amount to a two-game lead over the Cowboys, as well as one-loss New Mexico, with four to play as the Broncos would hold the head-to-head tiebreakers over each team. Boise State also holds the head-to-head tiebreakers with Mountain Division foes Colorado State (2-2) and Utah State (1-3), and is three games ahead of Air Force (1-3).

EXORCISING DEMONS: Boise State lost four games last season, and all four teams are back on the schedule for 2016. The Road to Redemption began Oct. 1 against Utah State, and continued against New Mexico (Oct. 7) and BYU (Oct. 20). The Broncos have avenged the first three losses, knocking off the Aggies (21-10), downing the Lobos (49-21) and defeating the Cougars (28-27), and have one more chance for retribution - against Air Force in the regular-season finale, Nov. 25.

Stringing together back-to-back wins is rare for Boise State's opponents. Since the Broncos joined the Western Athletic Conference in 2001, only two opponents have notched back-to-back victories over Boise State - San Diego State (2012-13) and Air Force (2014-15). Only 10 conference opponents in school history have accomplished the feat against Boise State.

MON 24

NOON Bronco Luncheon (Apsey)

1:30 PM Players Lobby

Stueckle

TUE 25

11:30 AMHarsin *Team Room*

NOON Coordinators Team Room

3:10-5:10 PMPractice (Limited)

WED 26

12:30 PM Players *Lounge*

3:05-5:05 PMPractice (Limited)

5:15 PMAssistants *Lobby*

6:30 PMInside Bronco Football *KTVB*

THU 27

12:30 PM Players Lounge

2:45 PMHarsin On-field

2:55-4:20 PM Practice (Closed)

7 PMCoach Harsin Weekly (Radio Show)

SAT 29

5 PMWyoming
(CBS SN)

Harsin/ Players Following Game

BRONCOS IN THE POLLS

ONE OF THE VOTERS: Boise State head coach Bryan Harsin is one of 64 voters in the 2016 Amway Coaches Poll.

15 YEARS IN THE RANKINGS: When Boise State cracked the polls entering week five of the 2016 season, it marked the 15th-consecutive season (2002-16; AP) that Boise State had been ranked for at least one week. The streak is tied with USC for the eighth-longest in the country. The nation's 10-longest streaks can be found on page 18.

MOVIN' ON UP: The Broncos' ranking of No. 13 in both the Associated Press and Coaches Polls this week is the highest since concluding 2011 ranked eighth and sixth, respectively.

IT'S COOL, GUYS: Boise State did not open the 2016 season ranked in either the AP or Coaches Polls. However, historically, that seems to bode well for the Broncos. Over the course of the previous 14 seasons, Boise State did not open the season ranked in the preseason polls on six occasions. Each year -2002, 2003, 2004, 2006, 2008 and 2014 - the Broncos finished ranked in the top 25. In two of those seasons (2006 and 2014), the Broncos capped their season with wins in the Fiesta Bowl.

SUCCESS WHEN RANKED: Boise State has an all-time record of 98-13 (.883) when ranked in the top 25 of the AP and/or Coaches Polls.

ASSOCIATED PRESS POLL

(Oct 23)

(Oct.	20)		
Team R	ecor	d Pts	Pvs.
1. Alabama (60)	8-0	1524	1
2. Michigan (1)	7-0	1446	3
3. Clemson	7-0	1382	4
4. Washington	7-0	1373	5
5. Louisville	6-1	1276	7
6. Ohio State	6-1	1143	2
7. Nebraska	7-0	1083	8
8. Baylor	6-0	1063	9
9. Texas A&M	6-1	1007	6
10. West Virginia	6-0	997	12
11. Wisconsin	5-2	980	10
12. Florida State	5-2	725	13
13. Boise State	7-0	716	14
14. Florida	5-1	654	15
15. Auburn	5-2	641	21
15. Auburn 16. Oklahoma			21 16
	5-2		
16. Oklahoma	5-2 5-2	626	16
16. Oklahoma 17. Utah	5-2 5-2 7-1	626 584	16 19
16. Oklahoma 17. Utah 18. Tennessee	5-2 5-2 7-1 5-2	626 584 572 352	16 19 18
16. Oklahoma 17. Utah 18. Tennessee 19. LSU	5-2 5-2 7-1 5-2 5-2	626 584 572 352 349	16 19 18 25
16. Oklahoma 17. Utah 18. Tennessee 19. LSU 20. W. Michigan	5-2 5-2 7-1 5-2 5-2 8-0	626 584 572 352 349	16 19 18 25 20
16. Oklahoma 17. Utah 18. Tennessee 19. LSU 20. W. Michigan 21. N. Carolina	5-2 5-2 7-1 5-2 5-2 8-0 6-2	626 584 572 352 349 328 251	16 19 18 25 20 22
16. Oklahoma 17. Utah 18. Tennessee 19. LSU 20. W. Michigan 21. N. Carolina 22. Navy	5-2 5-2 7-1 5-2 5-2 8-0 6-2 5-1	626 584 572 352 349 328 251	16 19 18 25 20 22 24

Dropped from rankings: Houston 11, Arkansas 17, Ole Miss 23

Others receiving votes: Washington State 84, Houston 67, Oklahoma State 62, Arkansas 14, Troy 6, USC 5, San Diego State 2, Pittsburgh 2, SMU 1

AMWAY COACHES POLL

(Oct.	23)		
Team R	ecor	d Pts	Pvs.
1. Alabama (63)	8-0	1599	1
2. Michigan	7-0	1486	4
3. Clemson (1)	7-0	1485	3
4. Washington	7-0	1434	5
5. Louisville	6-1	1321	7
6. Baylor	6-0	1194	8
Nebraska	7-0	1194	9
8. Ohio State	6-1	1137	2
9. West Virginia	6-0	1007	13
10. Texas A&M	6-1	979	6
11. Wisconsin	5-2	963	10
12. Florida	5-1	821	12
13. Boise State	7-0	776	14
14. Florida State	5-2	767	15
15. Oklahoma	5-2	692	16
16. Utah	7-1	664	18
17. Auburn	5-2	552	24
18. Tennessee	5-2	523	19
19. LSU	5-2	424	23
20. N. Carolina	6-2	388	21
21. W. Michigan	8-0	352	20
22. Navy	5-1	243	25
23. Colorado	6-2	242	NR
24. Houston	6-2	144	11
25. Virginia Tech	5-2	116	NR

Dropped from rankings: Arkansas 17, Ole Miss 22

Others receiving votes:
Washington State 93, Penn
State 80, Oklahoma State 64,
San Diego State 15, Arkansas 11,
USC 7, Troy 6, Miami 5, Middle
Tennessee 3, South Florida 3,
Ole Miss 3, Tulsa 2, Pittsburgh 2,
Appalachian State 2, Wyoming 1

ALL-TIME WINNING PERCENTAGE

CONFERENCE WINNING % (SINCE 2000)

TE	AM	W	L	Т	PCT	TEAM	RECORD	PCT
1.	Michigan	932	331	36	.731	1. Boise State	114-13	.898
2.	Notre Dame	894	318	42	.729	2. Ohio State	108-24	.818
3.	Boise State	424	159	2	.726	Oklahoma	116-27	.811
4.	Ohio State	881	321	53	.723	4. Florida State	98-34	.742
5.	Alabama	872	326	43	.7199	5. Oregon	105-38	.734
6.	Oklahoma	866	321	53	.7197	6. TCU	98-36	.731
7.	Texas	889	357	33	.708	7. USC	102-41	.713
8.	Nebraska	887	368	40	.700	8. Florida	95-40	.704
9.	USC	817	336	54	.699	9. Texas	97-41	.703
10.	Penn State	861	383	41	.686	10. LSU	94-41	.696
11.	Florida State	527	243	17	.6804	11. Virginia Tech	91-40	.695
12.	Tennessee	823	373	53	.6801	12. LSU	93-41	.694
13.	LSU	775	406	47	.650	13. Alabama	93-42	.689
14.	Georgia	791	416	54	.6486	14. Georgia	92-44	.676
15.	Ga. Southern	374	201	10	.6478	15. Louisville	79-43	.648

HOME WINNING % (SINCE 2000)

OVERALL WINNING % (SINCE 2000)

TE	AM	RECORD	PCT	TEAM	RECORD	РСТ
1.	Boise State	100-6	.943	1. Boise Sta	ate 183-32	.851
2.	Oklahoma	92-9	.911	2. Ohio Stat	te 176-38	.822
3.	Ohio State	103-13	.888	3. Oklahom	a 177-43	.805
4.	LSU	103-15	.873	4. LSU	165-50	.767
5.	TCU	83-16	.838	5. TCU	157-51	.755
6.	Georgia	87-19	.821	6. Oregon	158-55	.742
7.	Oregon	89-20	.817	7. USC	158-56	.738
8.	Florida	89-21	.809	8. Alabama	159-58	.733
9.	Wisconsin	92-23	.800	9. Georgia	158-58	.731
10.	Florida State	85-22	.794	10. Texas	154-58	.726
11.	USC	83-22	.790	11. Florida S	tate 158-60	.725
12.	Alabama	94-25	.7899	12. Florida	152-61	.712
13.	Virginia Tech	86-23	.7890	13. Virginia T	ech 155-63	.711
14.	Nebraska	93-25	.788	14. Wisconsi	n 150-66	.694
15.	Texas	79-22	.782	15. Auburn	145-68	.681

HIGHEST-SCORING TEAMS (SINCE 2000)

WINS BY WEST COAST TEAMS (SINCE 2000)

TE	AM	GMS	PTS	AVG	TE	AM	WINS
1.	Boise State	215	8,587	39.94	1.	Boise State	183
2.	Oregon	213	8,153	38.28	2.	Oregon	158
3.	Oklahoma	220	8,235	37.43		USC	158
4.	Texas Tech	211	7,824	37.08	4.	Utah	140
5.	Texas	212	7,414	34.97	5.	BYU	135
6.	USC	243	7,234	33.80	6.	Fresno State	123
7.	TCU	208	7,018	33.74	7.	Stanford	117
8.	Kansas State	210	6,891	32.81		UCLA	117
9.	Louisville	210	6,730	32.05	9.	Arizona State	116
10.	Florida	212	6,697	31.59	10.	Oregon State	113

MOUNT RUSHMORE

BIG PLAYS AGAINST THE COWBOYS

The following is the Mount Rushmore of big plays against Wyoming for Boise State:

Donte Deayon's 75-yard Punt Return TD Nov. 22, 2014

Boise State, already up 49-7 in Laramie, forced the Cowboys into a three-and-out with just under seven minutes left in the third quarter. Ethan Wood punted 44 yards where Donte Deayon fielded it at the Bronco 25. Deayon, from the left hash mark, eluded four Wyoming pursuers before finding open space, and made one final juke to shed a defender at the 35 before finishing off the return. Boise State went on to win the game, 63-14.

Jay Ajayi Scores On Statue Left Nov. 22, 2014

Leading 21-7 and aiming to put a stranglehold on the game, Boise State had a 1st-and-10 at the Wyoming 20 and dialed up a play from its past. Quarterback Grant Hedrick faked a throw to the right while Jay Ajayi took the handoff from behind Hedrick's back and went nearly untouched for the touchdown. It was Ajayi's second touchdown of the contest, and he went on to finish the 63-14 Bronco win with 110 rushing yards and two scores on 16 carries, and two catches for 92 yards and another score.

Quinton Jones' 61-Yard Pick-Six Sept. 16, 2006

Looking to improve to 3-0 in what would go on to be a historic season, Boise State led Wyoming 10-3 midway through the second quarter when defensive back Quinton Jones made the big play, picking off Jacob Doss and taking it 61 yards for the touchdown. The score put the Broncos up, 17-3, and the Jones and the Bronco defense would hold firm in the second half to preserve Boise State's 17-10 win in Laramie.

Darian Thompson With The Pick-Six Nov. 22, 2014

Boise State was already well in control of the contest, leading Wyoming 42-7 in the third quarter, when safety Darian Thompson got in on the highlight-reel act. The Bronco All-America safety picked off a Tom Thornton third-down pass at the Cowboy 36 and followed his blockers all the way to paydirt, putting the Broncos ahead 49-7. The interception was Thompson's sixth of the season, and he would go on to finish the year with seven.

MOUNTAIN WEST STANDINGS

TEAM	MW	PCT	OVERALL	PCT
MOUNTAIN				
Boise State	3-0	1.000	7-0	1.000
Wyoming	3-0	1.000	5-2	.714
New Mexico	2-1	.667	4-3	.571
Colorado State	2-2	.500	4-4	.500
Air Force	1-3	.250	4-3	.571
Utah State	1-3	.250	3-4	.429
WEST				
San Diego State	3-0	1.000	6-1	.857
Hawai'i	3-1	.750	4-4	.500
UNLV	2-2	.500	3-5	.375
Nevada	1-3	.250	3-5	.375
San Jose State	1-3	.250	2-6	.250
Fresno State	0-4	.000	1-7	.125

MOUNTAIN WEST SCHEDULE

DATE	GAME	TV	TIME (MT)
Oct. 28	San Diego State		
	@ Utah State	CBS SN	6 p.m.
Oct. 28	Air Force		
	@ Fresno State	ESPN2	8:30 p.m.
Oct. 29			_
	@ Wyoming	CBS SN	5 p.m.
Oct. 29	UNLV		
	@ San Jose State	CBS SN	8:30 p.m.
Oct. 29			10
	@ Hawai'i	Oceanic Spo	rts 10 p.m.

FUTURE SCHEDULES

A look at Boise State's future nonconference schedules by year can be found below:

2017
2018 @ Troy
2019 @ Florida State MARSHALL @ BYU
2020
2021 UTEP OKLAHOMA STATE @ BYU
2022@ Oregon StateMICHIGAN STATE@ UTEPBYU
2023 OREGON STATE RICE RICE BYU BYU
2024 @ Rice CINCINNATI

..... @ Cincinnati

2016 OPPONENT SCHEDULES

	@ Louisiana - Sept.	3		BYU - Oct. 20) ,
DATE	BOISE STATE MCNEESE STATE SOUTH ALABAMA * @ Tulane	E (MT)/SCORE	DATE	OPP	TIME (MT)/SCORE
Sept. 3	MONEECE STATE	L, 10-45	Sept. 3 Sept. 10	vs. Arizona	VV, 18-16
Sept. 10 Sept. 17	SOUTH ALABAMA *	W, 30-22 W, 28-23	Sept. 10	W Otali	L, 19-20
Sept. 24	@ Tulane	L. 39-41	Sept. 24	vs. West Virginia	L. 32-35
Oct. 1	@ New Mexico State *	L, 31-37 (2OT)	Sept. 30	TOLEDO	W, 55-53
Oct. 12	APPALACHIAN STATE *	L, 0-24	Oct. 8	@ Michigan State	W, 31-14
Oct. 22	@ Texas State *	W, 27-3	Oct. 14	MISSISSIPPI STATE	W, 28-21 (2OT)
Nov. 5 Nov. 10	@ Georgia Southern *	5:30 n m	Oct. 20 Nov. 5	@ Cincinnati	L, 27-28
Nov. 19	@ Georgia	TBA	Nov. 12	SOUTHERN UTAH	1 p.m.
Nov. 26	ARKANSAS STATE *	TBA	Nov. 19	UMASS	TBA
Dec. 3	@ Tulane @ New Mexico State * APPALACHIAN STATE * @ Texas State * IDAHO * @ Georgia Southern * @ Georgia ARKANSAS STATE * @ ULM *	1 p.m.	Nov. 26	West Virginia TOLEDO @ Michigan State MISSISSIPPI STATE @ Boise State @ Cincinnati SOUTHERN UTAH UMASS UTAH STATE	ТВА
	WASHINGTON STATE - Se	ept. 10	DATE	@ Wvoming - Oc	t. 29
DATE Sept. 3	OPP TIM EASTERN WASHINGTO		DATE Sept. 3	OPP NORTHERN ILLINOI	
Sept. 10	@ Boise State	L. 28-31	Sept. 10	@ Nebraska	L. 17-52
Sept. 17	IDAHO	W, 56-6	Sept. 17	UC DAVIS	W, 45-22
Oct. 1	OREGON *	W, 51-33	Sept. 23	@ Eastern Michigan	L, 24-27
Oct. 8	@ Stanford *	W, 42-16	Oct. 1	@ Colorado State *	W, 38-17
Oct. 15 Oct. 22	@ Arizona State *	W, 27-21 W/ 37-32	Oct. 8 Oct. 22	@ Nevada *	W, 35-26 W 42-34
Oct. 29	@ Oregon State *	TBA	Oct. 29	BOISE STATE *	5 p.m.
Nov. 5	ARIZONA *	TBA	Nov. 5	UTAH STATE *	TBA
Nov. 12	CALIFORNIA *	TBA	Nov. 12	@ UNLV *	1 p.m.
Nov. 19 Nov. 25	@ Boise State IDAHO OREGON * @ Stanford * UCLA * @ Arizona State * @ Oregon State * ARIZONA * CALIFORNIA * @ Colorado * WASHINGTON *	TBA 1:30 p.m.	Nov. 19 Nov. 26	© Nebraska UC DAVIS © Eastern Michigan © Colorado State * AIR FORCE * © Nevada * BOISE STATE * UTAH STATE * © UNLV * SAN DIEGO STATE *	1:30 p.m. TBA
DATE	@ Oregon State - Sept OPP TIM	E (MT)/SCORE	DATE	SAN JOSE STATE - OPP ® Tulsa PORTLAND STATE UTAH ® lowa State ® New Mexico * HAWAI'I * NEVADA * ® San Diego State * UNLV * ® Boise State * AIR FORCE * ® Fresnot *	TIME (MT)/SCORE
Sept. 1	@ Minnesota	L, 23-30	Sept. 3 Sept. 10	@ luisa	L, 10-45
Sept. 17 Sept. 24	BOISE STATE	I 24-38	Sept. 17	UTAH	VV, 00-35
Oct. 1	@ Colorado *	L, 6-47	Sept. 24	@ Iowa State	L, 10-44
Oct. 8	CALIFORNIA *	W, 47-44 (OT)	Oct. 1	@ New Mexico *	L, 41-48
Oct. 15	UTAH *	W, 14-19	Oct. 8	HAWAI'I *	L, 17-34
Oct. 22 Oct. 29	@ Washington *	L, 1/-41	Oct. 15 Oct. 21	NEVADA *	W, 14-10
Nov. 5	@ Stanford *	TRA	Oct. 21	UNIV*	8:30 n m
Nov. 12	@ UCLA *	TBA	Nov. 4	@ Boise State *	8:15 p.m.
Nov. 19	ARIZONA *	TBA	Nov. 19	AIR FORCE *	8:30 p.m.
Nov. 26	@ Oregon State - Sept OPP TIM @ Minnesota IDAHO STATE BOISE STATE @ Colorado * CALIFORNIA * UTAH * @ Washington * WASHINGTON STATE * @ Stanford * @ UCLA * ARIZONA * OREGON *	IBA	Nov. 26	@ Fresno State *	1:30 p.m.
DATE	UIAH SIAIE - UCL.	ı	DATE	@ Hawai'i - Nov	. 12 TIME (MT)/SCORE
DATE Sept. 1	UIAH SIAIE - UCL.	ı	DATE Aug. 26	@ Hawai'i - Nov OPP vs. California	1. 12 TIME (MT)/SCORE L, 31-51
DATE Sept. 1 Sept. 10	UIAH SIAIE - UCL.	ı	Aug. 26 Sept. 3	@ Hawai'i - Nov OPP vs. California @ Michigan	L, 31-51 L, 31-53 L, 3-63
DATE Sept. 1 Sept. 10 Sept. 16 Sept. 24	UIAH SIAIE - UCL.	ı	Aug. 26 Sept. 3 Sept. 10	@ Hawai'i - Nov OPP vs. California @ Michigan UT MARTIN @ Arizona	. 12 TIME (MT)/SCORE L, 31-51 L, 3-63 W, 41-36 I 28-47
DATE Sept. 1 Sept. 10 Sept. 16 Sept. 24 Oct. 1	UIAH SIAIE - UCL.	ı	Aug. 26 Sept. 3	@ Hawai'i - Nov OPP vs. California @ Michigan UT MARTIN @ Arizona NEVADA *	. 12 TIME (MT)/SCORE L, 31-51 L, 3-63 W, 41-36 L, 28-47 W, 38-17
DATE Sept. 1 Sept. 10 Sept. 16 Sept. 24 Oct. 1 Oct. 8	UIAH SIAIE - UCL.	ı	Aug. 26 Sept. 3 Sept. 10 Sept. 17 Oct. 1 Oct. 8	@ Hawai'i - Nov OPP vs. California @ Michigan UT MARTIN @ Arizona NEVADA * @ San Jose State *	: 12 TIME (MT)/SCORE L, 31-51 L, 3-63 W, 41-36 L, 28-47 W, 38-17 W, 34-17
DATE Sept. 1 Sept. 10 Sept. 16 Sept. 24 Oct. 1 Oct. 8 Oct. 22	UIAH SIAIE - UCL.	ı	Aug. 26 Sept. 3 Sept. 10 Sept. 17 Oct. 1 Oct. 8 Oct. 15	@ Hawai'i - Nov OPP vs. California @ Michigan UT MARTIN @ Arizona NEVADA * @ San Jose State * UNLV *	. 12 TIME (MT)/SCORE L, 31-51 L, 3-63 W, 41-36 L, 28-47 W, 38-17 W, 38-17 L, 38-41
DATE Sept. 1 Sept. 10 Sept. 16 Sept. 24 Oct. 1 Oct. 8 Oct. 22 Oct. 28	UIAH SIAIE - UCL.	ı	Aug. 26 Sept. 3 Sept. 10 Sept. 17 Oct. 1 Oct. 8 Oct. 15 Oct. 22	@ Hawai'i - Nov OPP vs. California @ Michigan UT MARTIN @ Arizona NEVADA * @ San Jose State * UNLV * @ Air Force *	. 12 TIME (MT)/SCORE L, 31-51 L, 3-63 W, 41-36 L, 28-47 W, 38-17 L, 38-41 W, 34-27
DATE Sept. 1 Sept. 10 Sept. 16 Sept. 24 Oct. 1 Oct. 8 Oct. 22 Oct. 28 Nov. 5 Nov. 12	UIAH SIAIE - UCL.	ı	Aug. 26 Sept. 3 Sept. 10 Sept. 17 Oct. 1 Oct. 8 Oct. 15 Oct. 22 Oct. 29	@ Hawai'i - Nov OPP vs. California @ Michigan UT MARTIN @ Arizona NEVADA * @ San Jose State * UNLV * @ Air Force * NEW MEXICO * @ San Diego State *	. 12 TIME (MT)/SCORE L, 31-51 L, 3-63 W, 41-36 L, 28-47 W, 38-17 W, 34-17 L, 38-41 W, 34-27 10 p.m.
DATE Sept. 1 Sept. 10 Sept. 16 Sept. 24 Oct. 1 Oct. 8 Oct. 22 Oct. 28 Nov. 5 Nov. 12 Nov. 19	UIAH SIAIE - UCL.	ı	Aug. 26 Sept. 3 Sept. 10 Sept. 17 Oct. 1 Oct. 8 Oct. 15 Oct. 22	@ Hawai'i - Nov. OPP vs. California @ Michigan UT MARTIN @ Arizona NEVADA * @ San Jose State * UNLV * @ Air Force * NEW MEXICO * @ San Digg State * BOISE STATE *	. 12 TIME (MT)/SCORE L, 31-51 L, 3-63 W, 41-36 L, 28-47 W, 38-17 W, 34-17 L, 38-41 W, 34-27 10 p.m. 5 p.m.
DATE Sept. 10 Sept. 10 Sept. 16 Sept. 24 Oct. 1 Oct. 8 Oct. 22 Oct. 28 Nov. 5 Nov. 12 Nov. 19 Nov. 26	UIAH SIAIE - UCL.	ı	Aug. 26 Sept. 3 Sept. 10 Sept. 17 Oct. 1 Oct. 8 Oct. 22 Oct. 29 Nov. 5 Nov. 12 Nov. 19	@ Hawai'i - Nov. OPP vs. California @ Michigan UT MARTIN @ Arizona NEVADA * @ San Jose State * UNLV * @ Air Force * NEW MEXICO * @ San Diego State * BOISE STATE * @ Fresno State *	. 12 TIME (MT)/SCORE L, 31-51 L, 3-63 W, 41-36 L, 28-47 W, 34-17 L, 38-41 W, 34-27 10 p.m. 5 p.m. 5 p.m.
DATE Sept. 10 Sept. 10 Sept. 16 Sept. 24 Oct. 1 Oct. 8 Oct. 22 Oct. 28 Nov. 5 Nov. 12 Nov. 19 Nov. 26	UIAN SIAIE - UCL.	ı	Aug. 26 Sept. 3 Sept. 10 Sept. 17 Oct. 1 Oct. 8 Oct. 15 Oct. 22 Oct. 29 Nov. 5 Nov. 12	@ Hawai'i - Nov. OPP vs. California @ Michigan UT MARTIN @ Arizona NEVADA * @ San Jose State * UNLV * @ Air Force * NEW MEXICO * @ San Diego State * BOISE STATE * @ Fresno State * UMASS	. 12 TIME (MT)/SCORE L, 31-51 L, 3-63 W, 41-36 L, 28-47 W, 38-17 W, 34-17 L, 38-41 W, 34-27 10 p.m. 5 p.m. 5 p.m. 9 p.m.
	WEBER STATE @ USC ARKANSAS STATE AIR FORCE * @ Boise State * @ Colorado State * FRESNO STATE * SAN DIEGO STATE * @ Wyoming * NEW MEXICO * @ Nevada * @ BYU @ New Mexico - Oct.	E (MT)/SCORE W, 45-6 L, 7-45 W, 34-20 L, 20-27 L, 10-21 L, 24-31 L, 20-38 6 p.m. TBA TBA TBA TBA TBA	Aug. 26 Sept. 3 Sept. 10 Sept. 17 Oct. 1 Oct. 8 Oct. 22 Oct. 29 Nov. 5 Nov. 12 Nov. 19 Nov. 26	W Hawai'i - Nov. OPP vs. California @ Michigan UT MARTIN @ Arizona NEVADA * @ San Jose State * UNLV * @ Air Force * NEW MEXICO * @ San Diego State * BOISE STATE * @ Fresno State * UMASS	. 12 TIME (MT)/SCORE L, 31-51 L, 3-63 W, 41-36 L, 28-47 W, 38-17 W, 34-17 L, 38-41 W, 34-27 10 p.m. 5 p.m. 5 p.m. 9 p.m.
DATE	WEBER STATE @ USC ARKANSAS STATE AIR FORCE * @ Boise State * G Colorado State * FRESNO STATE * SAN DIEGO STATE * O Wyoming * NEW MEXICO * O Nevada * O BYU Proving New Mexico - Oct. OPP	E (MT)/SCORE W, 45-6 L, 7-45 W, 34-20 L, 20-27 L, 10-21 L, 24-31 L, 20-38 6 p.m. TBA TBA TBA TBA TBA TBA TBA	Aug. 26 Sept. 3 Sept. 10 Sept. 17 Oct. 1 Oct. 29 Nov. 5 Nov. 19 Nov. 26	W Hawai'i - Nov. OPP vs. California @ Michigan UT MARTIN @ Arizona NEVADA * @ San Jose State * UNLV * @ Air Force * NEW MEXICO * @ San Diego State * BOISE STATE * @ Fresno State * UMASS UNLV - Nov. 1 OPP	TIME (MT)/SCORE L, 31-51 L, 3-63 W, 41-36 L, 28-47 W, 38-17 W, 34-17 L, 38-41 W, 34-27 10 p.m. 5 p.m. 5 p.m. 9 p.m. 8 TIME (MT)/SCORE
	WEBER STATE @ USC ARKANSAS STATE AIR FORCE * @ Boise State * @ Colorado State * FRESNO STATE * SAN DIEGO STATE * @ Wyoming * NEW MEXICO * @ Nevada * @ BYU @ New Mexico - Oct.	E (MT)/SCORE W, 45-6 L, 7-45 W, 34-20 L, 20-27 L, 10-21 L, 24-31 L, 20-38 6 p.m. TBA TBA TBA TBA TBA	Aug. 26 Sept. 3 Sept. 10 Sept. 17 Oct. 1 Oct. 8 Oct. 22 Oct. 29 Nov. 5 Nov. 12 Nov. 19 Nov. 26	W Hawai'i - Nov. OPP vs. California @ Michigan UT MARTIN @ Arizona NEVADA * @ San Jose State * UNLV * @ Air Force * NEW MEXICO * @ San Diego State * BOISE STATE * @ Fresno State * UMASS	. 12 TIME (MT)/SCORE L, 31-51 L, 3-63 W, 41-36 L, 28-47 W, 38-17 W, 34-17 L, 38-41 W, 34-27 10 p.m. 5 p.m. 5 p.m. 9 p.m.
DATE Sept. 1 Sept. 10 Sept. 17	WEBER STATE @ USC ARKANSAS STATE AIR FORCE * @ Boise State * G Colorado State * FRESNO STATE * SAN DIEGO STATE * @ Wyoming * NEW MEXICO * @ Nevada * @ BYU @ New Mexico - Oct. OPP TIM SOUTH DAKOTA @ New Mexico State @ Rutgers	E (MT)/SCORE W, 45-6 L, 7-45 W, 34-20 L, 20-27 L, 10-21 L, 24-31 L, 20-38 6 p.m. TBA	Aug. 26 Sept. 3 Sept. 10 Sept. 17 Oct. 1 Oct. 15 Oct. 29 Nov. 5 Nov. 12 Nov. 19 Nov. 26	W Hawai'i - Nov. OPP vs. California @ Michigan UT MARTIN @ Arizona NEVADA * @ San Jose State * UNLV * @ Air Force * NEW MEXICO * @ San Diego State * BOISE STATE * @ Fresno State * UMASS UNLV - Nov. 1 OPP JACKSON STATE @ UCLA @ Central Michigan	TIME (MT)/SCORE L, 31-51 L, 3-63 W, 41-36 L, 28-47 W, 38-17 W, 34-17 L, 38-41 W, 34-27 10 p.m. 5 p.m. 5 p.m. 9 p.m. 8 TIME (MT)/SCORE W, 63-13 L, 21-42 L, 21-44
DATE Sept. 1 Sept. 10 Sept. 17 Oct. 1	WEBER STATE @ USC ARKANSAS STATE AIR FORCE * @ Boise State * @ Colorado State * FRESNO STATE * SAN DIEGO STATE * @ Wyoming * NEW MEXICO * @ Nevada * @ BYU @ New Mexico - Oct. OPP TIM SOUTH DAKOTA @ New Mexico State @ Rutgers SAN JOSE STATE *	TE (MT)/SCORE W, 45-6 L, 7-45 W, 34-20 L, 20-27 L, 10-21 L, 24-31 L, 20-38 6 p.m. TBA	Aug. 26 Sept. 3 Sept. 10 Sept. 17 Oct. 1 Oct. 29 Nov. 5 Nov. 12 Nov. 19 Nov. 26 DATE Sept. 1 Sept. 10 Sept. 17 Sept. 24	W Hawai'i - Nov. OPP Vs. California @ Michigan UT MARTIN @ Arizona NEVADA * @ San Jose State * UNLV * @ Air Force * NEW MEXICO * @ San Diego State * BOISE STATE * @ Fresno State * UMASS UNLV - Nov. 1 OPP JACKSON STATE @ UCLA @ Central Michigan IDAHO	TIME (MT)/SCORE L, 31-51 L, 3-63 W, 41-36 L, 28-47 W, 38-17 W, 34-17 L, 38-41 W, 34-27 10 p.m. 5 p.m. 5 p.m. 5 p.m. 9 p.m. 8 TIME (MT)/SCORE W, 63-13 L, 21-42 L, 21-44 L, 30-33
DATE Sept. 1 Sept. 10 Sept. 17 Oct. 1 Oct. 7	WEBER STATE @ USC ARKANSAS STATE AIR FORCE * @ Boise State * @ Colorado State * FRESNO STATE * SAN DIEGO STATE * SAN DIEGO STATE * @ Wyoming * NEW MEXICO * @ Nevada * @ BYU @ New Mexico - Oct. OPP TIM SOUTH DAKOTA @ New Mexico State @ Rutgers SAN JOSE STATE * BOISE STATE *	TE (MT)/SCORE W, 45-6 L, 7-45 W, 34-20 L, 20-27 L, 10-21 L, 24-31 L, 20-38 6 p.m. TBA	Aug. 26 Sept. 3 Sept. 10 Sept. 17 Oct. 1 Oct. 29 Nov. 5 Nov. 12 Nov. 19 Nov. 26 DATE Sept. 10 Sept. 10 Sept. 24 Oct. 1	W Hawai'i - Nov. OPP Vs. California @ Michigan UT MARTIN @ Arizona NEVADA * @ San Jose State * UNLV * @ Air Force * NEW MEXICO * @ San Diego State * BOISE STATE * @ Fresno State * UMASS UNLV - Nov. 1 OPP JACKSON STATE @ UCLA @ Central Michigan IDAHO FRESNO STATE *	TIME (MT)/SCORE L, 31-51 L, 3-63 W, 41-36 L, 28-47 W, 38-17 W, 34-17 L, 38-41 W, 34-27 10 p.m. 5 p.m. 5 p.m. 5 p.m. 9 p.m. 8 TIME (MT)/SCORE W, 63-13 L, 21-42 L, 21-44 L, 30-33 W, 45-20
DATE Sept. 1 Sept. 10 Sept. 17 Oct. 1 Oct. 7 Oct. 15	WEBER STATE @ USC ARKANSAS STATE AIR FORCE * @ Boise State * @ Colorado State * FRESNO STATE * SAN DIEGO STATE * @ Wyoming * NEW MEXICO * @ Nevada * @ BYU @ New Mexico - Oct. OPP SOUTH DAKOTA @ New Mexico State @ Rutgers SAN JOSE STATE * BOISE STATE * BOISE STATE * SAN FORCE *	TE (MT)/SCORE W, 45-6 L, 7-45 W, 34-20 L, 20-27 L, 10-21 L, 24-31 L, 20-38 6 p.m. TBA	Aug. 26 Sept. 3 Sept. 10 Sept. 17 Oct. 1 Oct. 29 Nov. 5 Nov. 12 Nov. 19 Nov. 26 DATE Sept. 10 Sept. 17 Sept. 24 Oct. 8	W Hawai'i - Nov. OPP Vs. California @ Michigan UT MARTIN @ Arizona NEVADA * @ San Jose State * UNLV * @ Air Force * NEW MEXICO * @ San Diego State * BOISE STATE * @ Fresno State * UMASS UNLV - Nov. 1 OPP JACKSON STATE @ UCLA @ Central Michigan IDAHO	TIME (MT)/SCORE L, 31-51 L, 3-63 W, 41-36 L, 28-47 W, 38-17 W, 34-17 L, 38-41 W, 34-27 10 p.m. 5 p.m. 5 p.m. 5 p.m. 8 TIME (MT)/SCORE W, 63-13 L, 21-42 L, 21-44 L, 30-33 W, 45-20 L, 7-26
DATE Sept. 1 Sept. 10 Sept. 17 Oct. 1 Oct. 7 Oct. 15 Oct. 22 Oct. 29	WEBER STATE @ USC ARKANSAS STATE AIR FORCE * @ Boise State * @ Colorado State * FRESNO STATE * SAN DIEGO STATE * SAN DIEGO STATE * @ Wyoming * NEW MEXICO * @ Nevada * @ BYU @ New Mexico - Oct. OPP SOUTH DAKOTA @ New Mexico State @ Rutgers SAN JOSE STATE * BOISE STATE * VS. Air Force * ULM @ Hawai'i *	TE (MT)/SCORE W, 45-6 L, 7-45 W, 34-20 L, 20-27 L, 10-21 L, 24-31 L, 20-38 6 p.m. TBA	Aug. 26 Sept. 3 Sept. 10 Sept. 17 Oct. 1 Oct. 8 Oct. 22 Oct. 29 Nov. 5 Nov. 12 Nov. 19 Nov. 26 DATE Sept. 10 Sept. 10 Sept. 17 Sept. 24 Oct. 8 Oct. 8 Oct. 15 Oct. 22	W Hawai'i - Nov. OPP Vs. California @ Michigan UT MARTIN @ Arizona NEVADA * @ San Jose State * UNLV * @ Air Force * NEW MEXICO * @ San Diego State * BOISE STATE * @ Fresno State * UMASS UNLV - Nov. 1 OPP JACKSON STATE @ UCLA @ Central Michigan IDAHO FRESNO STATE * @ San Diego State * @ Hawai'i * COLORADO STATE *	TIME (MT)/SCORE L, 31-51 L, 3-63 W, 41-36 L, 28-47 W, 38-17 W, 34-17 L, 38-41 W, 34-27 10 p.m. 5 p.m. 5 p.m. 5 p.m. 9 p.m. 8 TIME (MT)/SCORE W, 63-13 L, 21-42 L, 21-44 L, 30-33 W, 45-20 L, 7-26 W, 41-38 L, 23-42
DATE Sept. 1 Sept. 10 Sept. 17 Oct. 1 Oct. 7 Oct. 15 Oct. 22 Oct. 29 Nov. 5	WEBER STATE @ USC ARKANSAS STATE AIR FORCE * @ Boise State * @ Colorado State * FRESNO STATE * SAN DIEGO STATE * @ Wyoming * NEW MEXICO * @ Nevada * @ BYU @ New Mexico - Oct. OPP SOUTH DAKOTA @ New Mexico State @ Rutgers SAN JOSE STATE * BOISE STATE * ULM @ Hawai'i * NEVADA *	TE (MT)/SCORE W, 45-6 L, 7-45 W, 34-20 L, 20-27 L, 10-21 L, 24-31 L, 20-38 6 p.m. TBA	Aug. 26 Sept. 3 Sept. 10 Sept. 17 Oct. 1 Oct. 29 Nov. 5 Nov. 12 Nov. 19 Nov. 26 DATE Sept. 10 Sept. 17 Sept. 24 Oct. 1 Oct. 8 Oct. 15 Oct. 29 Oct. 22 Oct. 22 Oct. 22 Oct. 22 Oct. 22 Oct. 22 Oct. 22 Oct. 22 Oct. 22 Oct. 22	W Hawai'i - Nov. OPP vs. California @ Michigan UT MARTIN @ Arizona NEVADA * @ San Jose State * UNLV * @ Air Force * NEW MEXICO * @ San Diego State * BOISE STATE * @ Fresno State * UMASS UNLV - Nov. 1 OPP JACKSON STATE @ Central Michigan IDAHO FRESNO STATE * @ San Diego State * @ Hawai'i * COLORADO STATE * @ San Jose State *	TIME (MT)/SCORE L, 31-51 L, 3-63 W, 41-36 L, 28-47 W, 38-17 W, 34-17 L, 38-41 W, 34-27 10 p.m. 5 p.m. 5 p.m. 5 p.m. 9 p.m. 8 TIME (MT)/SCORE W, 63-13 L, 21-44 L, 30-33 W, 45-20 L, 7-26 W, 41-38 L, 23-42 8:30 p.m.
DATE Sept. 1 Sept. 10 Sept. 17 Oct. 1 Oct. 7 Oct. 15 Oct. 22 Oct. 29 Nov. 5 Nov. 12	WEBER STATE @ USC ARKANSAS STATE AIR FORCE * @ Boise State * @ Colorado State * FRESNO STATE * SAN DIEGO STATE * @ Wyoming * NEW MEXICO * @ Nevada * @ BYU @ New Mexico - Oct. OPP TIM SOUTH DAKOTA @ New Mexico State @ Rutgers SAN JOSE STATE * BOISE STATE * BOISE STATE * ULM @ Hawai'i * NEVADA * @ Utah State *	TE (MT)/SCORE W, 45-6 L, 7-45 W, 34-20 L, 20-27 L, 10-21 L, 24-31 L, 20-38 6 p.m. TBA	Aug. 26 Sept. 3 Sept. 10 Sept. 17 Oct. 1 Oct. 29 Nov. 5 Nov. 19 Nov. 26 DATE Sept. 10 Sept. 10 Sept. 17 Sept. 24 Oct. 1 Oct. 29 Nov. 15 Nov. 15 Nov. 26	W Hawai'i - Nov. OPP Vs. California @ Michigan UT MARTIN @ Arizona NEVADA * @ San Jose State * UNLV * @ Air Force * NEW MEXICO * @ San Diego State * BOISE STATE * @ Fresno State * UMLV - Nov. 1 OPP JACKSON STATE @ UCLA @ Central Michigan IDAHO FRESNO STATE * @ San Diego State * @ Hawai'i * COLORADO STATE * @ San Jose State * WYOMING *	TIME (MT)/SCORE L, 31-51 L, 3-63 W, 41-36 L, 28-47 W, 38-47 W, 34-17 L, 38-41 W, 34-27 10 p.m. 5 p.m. 5 p.m. 9 p.m. 8 TIME (MT)/SCORE W, 63-13 L, 21-42 L, 21-44 L, 30-33 W, 45-20 L, 7-26 W, 41-38 L, 23-42 8:30 p.m. 1 or 1:30 p.m.
DATE Sept. 1 Sept. 10 Sept. 17 Oct. 1 Oct. 7 Oct. 15 Oct. 22 Oct. 29 Nov. 5	WEBER STATE @ USC ARKANSAS STATE AIR FORCE * @ Boise State * @ Colorado State * FRESNO STATE * SAN DIEGO STATE * @ Wyoming * NEW MEXICO * @ Nevada * @ BYU @ New Mexico - Oct. OPP SOUTH DAKOTA @ New Mexico State @ Rutgers SAN JOSE STATE * BOISE STATE * ULM @ Hawai'i * NEVADA *	TE (MT)/SCORE W, 45-6 L, 7-45 W, 34-20 L, 20-27 L, 10-21 L, 24-31 L, 20-38 6 p.m. TBA	Aug. 26 Sept. 3 Sept. 10 Sept. 17 Oct. 1 Oct. 29 Nov. 5 Nov. 12 Nov. 19 Nov. 26 DATE Sept. 10 Sept. 17 Sept. 24 Oct. 1 Oct. 8 Oct. 15 Oct. 29 Oct. 22 Oct. 22 Oct. 22 Oct. 22 Oct. 22 Oct. 22 Oct. 22 Oct. 22 Oct. 22 Oct. 22	W Hawai'i - Nov. OPP vs. California @ Michigan UT MARTIN @ Arizona NEVADA * @ San Jose State * UNLV * @ Air Force * NEW MEXICO * @ San Diego State * BOISE STATE * @ Fresno State * UMASS UNLV - Nov. 1 OPP JACKSON STATE @ Central Michigan IDAHO FRESNO STATE * @ San Diego State * @ Hawai'i * COLORADO STATE * @ San Jose State *	TIME (MT)/SCORE L, 31-51 L, 3-63 W, 41-36 L, 28-47 W, 38-17 W, 34-17 L, 38-41 W, 34-27 10 p.m. 5 p.m. 5 p.m. 5 p.m. 9 p.m. 8 TIME (MT)/SCORE W, 63-13 L, 21-44 L, 30-33 W, 45-20 L, 7-26 W, 41-38 L, 23-42 8:30 p.m.
DATE Sept. 1 Sept. 10 Sept. 17 Oct. 1 Oct. 7 Oct. 22 Oct. 29 Nov. 5 Nov. 12 Nov. 19 Nov. 26	WEBER STATE @ USC ARKANSAS STATE AIR FORCE * @ Boise State * @ Colorado State * FRESNO STATE * SAN DIEGO STATE * @ Wyoming * NEW MEXICO * @ New Mexico - Oct. OPP TIM SOUTH DAKOTA @ New Mexico State @ Rutgers SAN JOSE STATE * BOISE STATE * VS. Air Force * ULM @ Hawai'i * NEVADA * @ Utah State * @ Colorado State * WYOMING * COLORADO STATE - Oct.	TE (MT)/SCORE W, 45-6 L, 7-45 W, 34-20 L, 20-27 L, 10-21 L, 24-31 L, 20-38 6 p.m. TBA	Aug. 26 Sept. 3 Sept. 10 Sept. 17 Oct. 1 Oct. 29 Nov. 5 Nov. 12 Nov. 19 Nov. 26 DATE Sept. 10 Sept. 10 Sept. 10 Sept. 10 Sept. 24 Oct. 15 Oct. 29 Nov. 26	W Hawai'i - Nov. OPP Vs. California @ Michigan UT MARTIN @ Arizona NEVADA * @ San Jose State * UNLV * @ Air Force * NEW MEXICO * @ San Diego State * BOISE STATE * @ Fresno State * UMASS UNLV - Nov. 1 OPP JACKSON STATE @ UCLA @ Central Michigan IDAHO FRESNO STATE * @ San Diego State * @ Hawai'i * COLORADO STATE * @ San Jose State * WYOMING * @ Boise State * NEVADA *	TIME (MT)/SCORE L, 31-51 L, 3-63 W, 41-36 L, 28-47 W, 38-17 W, 34-17 L, 38-41 W, 34-27 10 p.m. 5 p.m. 5 p.m. 5 p.m. 5 p.m. 8 TIME (MT)/SCORE W, 63-13 L, 21-42 L, 21-44 L, 30-33 W, 45-20 L, 7-26 W, 41-38 L, 23-42 8:30 p.m. 1 or 1:30 p.m. 7 p.m. TBA
DATE Sept. 1 Sept. 10 Sept. 17 Oct. 1 Oct. 7 Oct. 15 Oct. 29 Nov. 5 Nov. 12 Nov. 19 Nov. 26	WEBER STATE @ USC ARKANSAS STATE AIR FORCE * @ Boise State * @ Colorado State * FRESNO STATE * SAN DIEGO STATE * @ Wyoming * NEW MEXICO * @ Nevada * @ BYU @ New Mexico - Oct. OPP TIM SOUTH DAKOTA @ Rey Mexico State @ Rutgers SAN JOSE STATE * BOISE STATE * VS. Air Force * VLM @ Hawai'i * NEVADA * @ Utah State * WYOMING * COLORADO STATE - Oc. OPP TIM	7 E (MT)/SCORE W, 45-6 L, 7-45 W, 34-20 L, 20-27 L, 10-21 L, 24-31 L, 20-38 6 p.m. TBA TBA TBA TBA TBA TBA TBA TBA TBA TBA	Aug. 26 Sept. 3 Sept. 10 Sept. 17 Oct. 1 Oct. 29 Nov. 5 Nov. 12 Nov. 19 Nov. 26 DATE Sept. 10 Sept. 17 Sept. 24 Oct. 1 Oct. 8 Oct. 15 Oct. 29 Nov. 12 Nov. 18 Nov. 26	W Hawai'i - Nov. OPP vs. California @ Michigan UT MARTIN @ Arizona NEVADA* @ San Jose State * UNLV * @ Air Force * NEW MEXICO * @ San Diego State * BOISE STATE * @ Fresno State * UMASS UNLV - Nov. 1 OPP JACKSON STATE @ OCLA @ Central Michigan IDAHO FRESNO STATE * @ San Diego State * @ Hawai'i * COLORADO STATE * @ San Jose State * WYOMING * @ Boise State * NEVADA * @ Air Force - NoOPP	TIME (MT)/SCORE L, 31-51 L, 3-63 W, 41-36 L, 28-47 W, 38-17 W, 34-17 L, 38-41 W, 34-27 10 p.m. 5 p.m. 5 p.m. 5 p.m. 5 p.m. 2 p.m. 8 TIME (MT)/SCORE W, 63-13 L, 21-44 L, 30-33 W, 45-20 L, 7-26 W, 41-38 L, 23-42 E, 30-9 p.m. 1 or 1:30 p.m. 7 p.m. TBA V. 25 TIME (MT)/SCORE
DATE Sept. 10 Sept. 17 Oct. 17 Oct. 15 Oct. 22 Oct. 29 Nov. 12 Nov. 19 Nov. 26	WEBER STATE @ USC ARKANSAS STATE AIR FORCE * @ Boise State * @ Colorado State * FRESNO STATE * SAN DIEGO STATE * @ Wyoming * NEW MEXICO * @ Nevada * @ BYU @ New Mexico - Oct. OPP	7 E (MT)/SCORE W, 45-6 L, 7-45 W, 34-20 L, 20-27 L, 10-21 L, 24-31 L, 20-38 6 p.m. TBA TBA TBA TBA TBA TBA TBA TBA TBA TBA	Aug. 26 Sept. 3 Sept. 10 Sept. 17 Oct. 1 Oct. 29 Nov. 5 Nov. 12 Nov. 19 Nov. 26 DATE Sept. 10 Sept. 17 Sept. 10 Sept. 17 Sept. 24 Oct. 1 Oct. 29 Nov. 12 Nov. 18 Nov. 26	W Hawai'i - Nov. OPP Vs. California @ Michigan UT MARTIN @ Arizona NEVADA * @ San Jose State * UNLV * @ Air Force * BOISE STATE * @ Fresno State * UMLV - Nov. 1 OPP JACKSON STATE @ UCLA @ Central Michigan IDAHO FRESNO STATE * @ San Diego State * WYOMING * @ Boise State * WYOMING * @ Boise State * NEVADA * @ Air Force - NoOPP ABILENE CHRISTIAN	TIME (MT)/SCORE L, 31-51 L, 3-63 W, 41-36 L, 28-47 W, 38-17 W, 34-17 L, 38-41 W, 34-27 10 p.m. 5 p.m. 5 p.m. 5 p.m. 8 TIME (MT)/SCORE W, 63-13 L, 21-42 L, 21-44 L, 30-33 W, 45-20 U, 7-26 W, 41-38 L, 23-42 8:30 p.m. 1 or 1:30 p.m. 7 p.m. TBA V. 25 TIME (MT)/SCORE
DATE Sept. 1 Sept. 10 Sept. 17 Oct. 1 Oct. 7 Oct. 15 Oct. 29 Nov. 5 Nov. 12 Nov. 19 Nov. 26	WEBER STATE @ USC ARKANSAS STATE AIR FORCE * @ Boise State * @ Colorado State * FRESNO STATE * SAN DIEGO STATE * @ Wyoming * NEW MEXICO * @ Nevada * @ BYU @ New Mexico - Oct. OPP TIM SOUTH DAKOTA @ Rey Mexico State @ Rutgers SAN JOSE STATE * BOISE STATE * VS. Air Force * VLM @ Hawai'i * NEVADA * @ Utah State * WYOMING * COLORADO STATE - Oc. OPP TIM	7 E (MT)/SCORE W, 45-6 L, 7-45 W, 34-20 L, 20-27 L, 10-21 L, 24-31 L, 20-38 6 p.m. TBA	Aug. 26 Sept. 3 Sept. 10 Sept. 17 Oct. 1 Oct. 29 Nov. 5 Nov. 12 Nov. 19 Nov. 26 DATE Sept. 10 Sept. 17 Sept. 24 Oct. 1 Oct. 8 Oct. 15 Oct. 29 Nov. 12 Nov. 18 Nov. 26	W Hawai'i - Nov. OPP Vs. California @ Michigan UT MARTIN @ Arizona NEVADA* @ San Jose State * UNLV * @ Air Force * NEW MEXICO * @ San Diego State * BOISE STATE * @ Fresno State * UNLV - Nov. 1 OPP JACKSON STATE @ Central Michigan IDAHO FRESNO STATE * @ San Diego State * @ Cantral Michigan IDAHO FRESNO STATE * @ San Diego State * @ Hawai'i * COLORADO STATE * @ San Jose State * WYOMING * @ Boise State * NEVADA * @ Air Force - No OPP ABILENE CHRISTIAN GEORGIA STATE @ Utah State *	TIME (MT)/SCORE L, 31-51 L, 3-63 W, 41-36 L, 28-47 W, 38-17 W, 34-17 L, 38-41 W, 34-27 10 p.m. 5 p.m. 5 p.m. 5 p.m. 5 p.m. 2 p.m. 8 TIME (MT)/SCORE W, 63-13 L, 21-44 L, 30-33 W, 45-20 L, 7-26 W, 41-38 L, 23-42 E, 30-9 p.m. 1 or 1:30 p.m. 7 p.m. TBA V. 25 TIME (MT)/SCORE
DATE Sept. 10 Sept. 17 Oct. 17 Oct. 15 Oct. 22 Oct. 29 Nov. 19 Nov. 19 Nov. 26 DATE Sept. 10 Sept. 17 Sept. 17 Sept. 24	WEBER STATE @ USC ARKANSAS STATE AIR FORCE * @ Boise State * @ Colorado State * FRESNO STATE * SAN DIEGO STATE * @ Wyoming * NEW MEXICO * @ Nevada * @ BYU @ New Mexico - Oct. OPP TIM SOUTH DAKOTA @ New Mexico State @ Rutgers SAN JOSE STATE * BOISE STATE * BOISE STATE * BOISE STATE * WYOMING * @ Utah State * @ Colorado State * WYOMING * COPP TIM VS. Colorado UTSA NORTHERN COLORADO @ Minnesota	7 E (MT)/SCORE W, 45-6 L, 7-45 W, 34-20 L, 20-27 L, 10-21 L, 24-31 L, 20-38 6 p.m. TBA	Aug. 26 Sept. 3 Sept. 10 Sept. 17 Oct. 1 Oct. 15 Oct. 22 Nov. 5 Nov. 12 Nov. 19 Nov. 26 DATE Sept. 10 Sept. 10 Sept. 17 Sept. 24 Oct. 1 Oct. 22 Oct. 29 Nov. 18 Nov. 18 Nov. 26	W Hawai'i - Nov. OPP Vs. California @ Michigan UT MARTIN @ Arizona NEVADA * @ San Jose State * UNLV * @ Air Force * NEW MEXICO * @ San Diego State * BOISE STATE * @ Fresno State * UMLV - Nov. 1 OPP JACKSON STATE @ UCLA @ Central Michigan IDAHO FRESNO STATE * @ San Diego State * WYOMING * @ San Diego State * WYOMING * WYOMING * @ Air Force - NoOPP ABILENE CHRISTIAN GEORGIA STATE @ Utah State * NAVY	TIME (MT)/SCORE L, 31-51 L, 3-63 W, 41-36 L, 28-47 W, 38-17 W, 34-17 L, 38-41 W, 34-27 10 p.m. 5 p.m. 5 p.m. 5 p.m. 8 TIME (MT)/SCORE W, 63-13 L, 21-42 L, 21-44 L, 30-33 W, 45-20 U, 7-26 W, 41-38 L, 23-42 8:30 p.m. 1 or 1:30 p.m. 7 p.m. TBA V. 25 TIME (MT)/SCORE W, 43-14 W, 27-20 W, 48-14 W, 27-20 W, 28-14
DATE Sept. 10 Sept. 17 Oct. 1 Oct. 7 Oct. 15 Oct. 22 Oct. 29 Nov. 5 Nov. 12 Nov. 19 Nov. 26 DATE Sept. 10 Sept. 10 Sept. 17	WEBER STATE @ USC ARKANSAS STATE AIR FORCE * @ Boise State * @ Colorado State * FRESNO STATE * SAN DIEGO STATE * @ Wyoming * NEW MEXICO * @ Nevada * @ BYU @ New Mexico - Oct. OPP TIM SOUTH DAKOTA @ New Mexico State @ Rutgers SAN JOSE STATE * BOISE STATE * BOISE STATE * BOISE STATE * ULM @ Hawai'i * NEVADA * @ Utah State * @ Colorado State * WYOMING * COLORADO STATE - OCOPP TIM VS. COLORADO UTSA NORTHERN COLORADO @ Minnesota WYOMING *	7 E (MT)/SCORE W, 45-6 L, 7-45 W, 34-20 L, 20-27 L, 10-21 L, 24-31 L, 20-38 6 p.m. TBA	Aug. 26 Sept. 3 Sept. 10 Oct. 1 Oct. 15 Oct. 22 Oct. 29 Nov. 19 Nov. 26 DATE Sept. 10 Sept. 17 Sept. 10 Sept. 15 Oct. 15 Oct. 29 Nov. 18 Nov. 18 Nov. 18 Nov. 26	W Hawai'i - Nov. OPP Vs. California @ Michigan UT MARTIN @ Arizona NEVADA * @ San Jose State * UNLV * @ Air Force * NEW MEXICO * @ San Diego State * BOISE STATE * @ Fresno State * UMLV - Nov. 1 OPP JACKSON STATE @ UCLA @ Central Michigan IDAHO FRESNO STATE * @ Hawai'i * COLORADO STATE * @ Hawai'i * COLORADO STATE * @ San Diego State * WYOMING * @ Boise State * NEVADA * @ Air Force - NoOPP ABILENE CHRISTIAN GEORGIA STATE @ Utah State * NAVY @ Wyoming *	TIME (MT)/SCORE L, 31-51 L, 3-63 W, 41-36 L, 28-47 W, 38-17 L, 38-41 W, 34-17 L, 38-41 W, 34-27 10 p.m. 5 p.m. 5 p.m. 5 p.m. 9 p.m. 8 TIME (MT)/SCORE W, 63-13 L, 21-42 L, 21-44 L, 30-33 W, 45-20 L, 7-26 W, 41-38 L, 23-42 8:30 p.m. 1 or 1:30 p.m. TBA V. 25 TIME (MT)/SCORE I W, 48-14 W, 27-20 W, 28-14 L, 26-35
DATE Sept. 10 Sept. 17 Oct. 17 Oct. 17 Oct. 29 Nov. 5 Nov. 12 Nov. 19 Nov. 26 DATE Sept. 20 Sept. 17 Sept. 24 Oct. 1 Oct. 1	WEBER STATE @ USC ARKANSAS STATE AIR FORCE * @ Boise State * @ Colorado State * FRESNO STATE * SAN DIEGO STATE * @ Wyoming * NEW MEXICO * @ Nevada * @ BYU @ New Mexico - Oct. OPP TIM SOUTH DAKOTA @ New Mexico State @ Rutgers SAN JOSE STATE * BOISE STATE * VS. Air Force * VLM @ Hawai'i * NEVADA * @ Utah State * @ Colorado State * WYOMING * COLORADO STATE - Oc. OPP TIM VS. Colorado UTSA NORTHERN COLORADO @ Minnesota WYOMING * UTAH STATE *	7 E (MT)/SCORE W, 45-6 L, 7-45 W, 34-20 L, 20-27 L, 10-21 L, 24-31 L, 20-38 6 p.m. TBA	Aug. 26 Sept. 30 Sept. 10 Sept. 17 Oct. 1 Oct. 29 Nov. 5 Nov. 12 Nov. 19 Nov. 26 DATE Sept. 10 Sept. 17 Sept. 10 Sept. 17 Sept. 24 Oct. 1 Oct. 29 Nov. 12 Nov. 18 Nov. 26	W Hawai'i - Nov. OPP Vs. California @ Michigan UT MARTIN @ Arizona NEVADA* @ San Jose State * UNLV * @ Air Force * NEW MEXICO * @ San Diego State * BOISE STATE * @ Fresno State * UMASS UNLV - Nov. 1 OPP JACKSON STATE @ Central Michigan IDAHO FRESNO STATE * @ San Diego State * @ Hawai'i * COLCA @ San Diego State * @ Hawai'i * COLORADO STATE * @ San Jose State * WYOMING * @ Boise State * NEVADA * @ Air Force - No OPP ABILENE CHRISTIAN GEORGIA STATE @ Utah State * NAVY @ Wyoming * ys. New Mexico *	TIME (MT)/SCORE L, 31-51 L, 3-63 W, 41-36 L, 28-47 W, 38-17 W, 34-17 L, 38-41 W, 34-27 10 p.m. 5 p.m. 5 p.m. 9 p.m. 8 TIME (MT)/SCORE W, 63-13 L, 21-44 L, 30-33 W, 45-20 L, 7-26 W, 41-38 L, 21-44 L, 30-33 W, 45-20 L, 7-26 W, 41-38 L, 21-44 L, 30-33 W, 45-20 L, 7-26 W, 41-38 L, 21-44 L, 30-33 W, 45-20 L, 7-26 W, 41-38 L, 23-42 R:30 p.m. 1 or 1:30 p.m. 7 p.m. TBA V. 25 TIME (MT)/SCORE W, 48-14 W, 27-20 W, 28-14 L, 26-35 L, 40-45
DATE Sept. 10 Sept. 17 Oct. 1 Oct. 7 Oct. 15 Oct. 22 Oct. 29 Nov. 5 Nov. 12 Nov. 19 Nov. 26 DATE Sept. 10 Sept. 10 Sept. 17	WEBER STATE @ USC ARKANSAS STATE AIR FORCE * @ Boise State * @ Colorado State * FRESNO STATE * SAN DIEGO STATE * @ Wyoming * NEW MEXICO * @ Nevada * @ BYU @ New Mexico - Oct. OPP TIM SOUTH DAKOTA @ New Mexico State @ Rutgers SAN JOSE STATE * BOISE STATE * BOISE STATE * BOISE STATE * ULM @ Hawai'i * NEVADA * @ Utah State * @ Colorado State * WYOMING * COLORADO STATE - OCOPP TIM VS. COLORADO UTSA NORTHERN COLORADO @ Minnesota WYOMING *	7 E (MT)/SCORE W, 45-6 L, 7-45 W, 34-20 L, 20-27 L, 10-21 L, 24-31 L, 20-38 6 p.m. TBA	Aug. 26 Sept. 3 Sept. 10 Oct. 1 Oct. 15 Oct. 22 Oct. 29 Nov. 19 Nov. 26 DATE Sept. 10 Sept. 17 Sept. 10 Sept. 15 Oct. 15 Oct. 29 Nov. 18 Nov. 18 Nov. 18 Nov. 26	W Hawai'i - Nov. OPP Vs. California @ Michigan UT MARTIN @ Arizona NEVADA * @ San Jose State * UNLV * @ Air Force * NEW MEXICO * @ San Diego State * BOISE STATE * @ Fresno State * UMLV - Nov. 1 OPP JACKSON STATE @ UCLA @ Central Michigan IDAHO FRESNO STATE * @ Hawai'i * COLORADO STATE * @ Hawai'i * COLORADO STATE * @ San Diego State * WYOMING * @ Boise State * NEVADA * @ Air Force - NoOPP ABILENE CHRISTIAN GEORGIA STATE @ Utah State * NAVY @ Wyoming *	TIME (MT)/SCORE L, 31-51 L, 3-63 W, 41-36 L, 28-47 W, 38-17 W, 34-17 L, 38-41 W, 34-27 10 p.m. 5 p.m. 5 p.m. 5 p.m. 8 TIME (MT)/SCORE W, 63-13 L, 21-42 L, 21-44 L, 30-33 W, 45-20 U, 7-26 W, 41-38 L, 23-42 8:30 p.m. 1 or 1:30 p.m. 7 p.m. TBA V. 25 TIME (MT)/SCORE W, 47-20 W, 48-14 W, 27-20 W, 28-14 L, 26-35 L, 27-34
DATE Sept. 10 Sept. 17 Oct. 17 Oct. 15 Oct. 22 Nov. 19 Nov. 26 DATE Sept. 2 Sept. 10 Sept. 17 Sept. 24 Oct. 1 Oct. 1 Oct. 1 Oct. 22 Nov. 19 Nov. 26	WEBER STATE @ USC ARKANSAS STATE AIR FORCE * @ Boise State * @ Colorado State * FRESNO STATE * SAN DIEGO STATE * @ Wyoming * NEW MEXICO * @ Nevada * @ BYU @ New Mexico - Oct. OPP TIM SOUTH DAKOTA @ New Mexico State @ Rutgers SAN JOSE STATE * BOISE STATE * VS. Air Force * VLM @ Hawai'i * NEVADA * @ Utah State * @ Colorado State * WYOMING * COLORADO STATE - Oc. OPP TIM VS. Colorado UTSA NORTHERN COLORADO @ Minnesota WYOMING * UTAH STATE * @ Boise State * @ UNLV * FRESNO STATE *	7 E (MT)/SCORE W, 45-6 L, 7-45 W, 34-20 L, 20-27 L, 10-21 L, 24-31 L, 20-38 6 p.m. TBA	Aug. 26 Sept. 30 Sept. 10 Sept. 17 Oct. 1 Oct. 15 Oct. 22 Nov. 19 Nov. 26 DATE Sept. 10 Sept. 17 Sept. 10 Sept. 17 Sept. 10 Sept. 17 Sept. 10 Sept. 18 Oct. 18 Oct. 18 Oct. 18 Oct. 22 Nov. 18 Nov. 26 DATE Sept. 3 Sept. 10 Sept. 3 Sept. 10 Sept. 3 Sept. 10 Sept. 24 Oct. 1 Oct. 8 Oct. 15 Oct. 22 Oct. 29 Nov. 18 Nov. 26	W Hawai'i - Nov. OPP Vs. California @ Michigan UT MARTIN @ Arizona NEVADA* @ San Jose State * UNLV * @ Air Force * NEW MEXICO * @ San Diego State * BOISE STATE * @ Fresno State * UMASS UNLV - Nov. 1 OPP JACKSON STATE @ Central Michigan IDAHO FRESNO STATE * @ San Diego State * @ Hawai'i * COLCA @ San Diego State * @ Hawai'i * COLORADO STATE * @ Boise State * WYOMING * @ Boise State * NEVADA * @ Air Force - No OPP ABILENE CHRISTIAN GEORGIA STATE @ Utah State * NAVY @ Wyoming * vs. New Mexico * HAWAI'! * @ Fresno State * @ Army @ Army	TIME (MT)/SCORE L, 31-51 L, 3-63 W, 41-36 L, 28-47 W, 38-17 W, 34-17 L, 38-41 W, 34-27 10 p.m. 5 p.m. 5 p.m. 5 p.m. 9 p.m. 8 TIME (MT)/SCORE W, 63-13 L, 21-44 L, 30-33 W, 45-20 L, 7-26 W, 41-38 L, 23-42 8:30 p.m. 1 or 1:30 p.m. 7 p.m. 1 or 1:30 p.m. 7 p.m. 1 w, 48-14 W, 27-20 W, 28-14 L, 26-35 L, 27-34 8:30 p.m. TBA
DATE Sept. 10 Sept. 17 Oct. 1 Oct. 20 Nov. 12 Nov. 19 Nov. 26 DATE Sept. 2 Sept. 10 Sept. 17 Sept. 2 Sept. 10 Sept. 17 Sept. 2 Sept. 10 Sept. 17 Sept. 24 Oct. 1 Oct. 8 Oct. 15 Oct. 22 Nov. 5 Nov. 12	WEBER STATE @ USC ARKANSAS STATE AIR FORCE * @ Boise State * @ Colorado State * FRESNO STATE * SAN DIEGO STATE * @ Wyoming * NEW MEXICO * @ Nevada * @ BYU @ New Mexico - Oct. TIM SOUTH DAKOTA @ New Mexico State @ Rutgers SAN JOSE STATE * BOISE STATE * BOISE STATE * BOISE STATE * ULM @ Hawai'i * NEVADA * @ Utah State * @ Colorado State * WYOMING * COLORADO STATE - Oc. OPP TIM VS. Colorado UTSA NORTHERN COLORADO @ Minnesota WYOMING * UTAH STATE * @ Boise State * @ UNLV * FRESNO STATE * @ Air Force *	TE(MT)/SCORE W, 45-6 L, 7-45 W, 34-20 L, 20-27 L, 10-21 L, 24-31 L, 20-38 6 p.m. TBA	Aug. 26 Sept. 3 Sept. 10 Sept. 17 Oct. 1 Oct. 29 Nov. 5 Nov. 12 Nov. 19 Nov. 26 DATE Sept. 10 Sept. 17 Sept. 10 Sept. 17 Sept. 24 Oct. 15 Oct. 29 Nov. 12 Nov. 18 Nov. 26	W Hawai'i - Nov. OPP Vs. California (a) Michigan UT MARTIN (a) Arizona NEVADA * (a) San Jose State * UNLV * (a) Air Force * NEW MEXICO * (a) San Diego State * BOISE STATE * (a) Fresno State * UMLV - Nov. 1 OPP JACKSON STATE (a) Central Michigan IDAHO FRESNO STATE * (a) Central Michigan IDAHO FRESNO STATE * (a) San Diego State * WYOMING * (a) San Jose State * WYOMING * (a) Boise State * NEVADA * (b) Air Force - No. OPP ABILENE CHRISTIAN GEORGIA STATE (a) Utah State * NAVY (a) Wyoming * Vs. New Mexico * HAWAI'I * (a) Fresno State * (a) Army COLORADO STATE * (a) Army COLORADO STATE *	TIME (MT)/SCORE L, 31-51 L, 3-63 W, 41-36 L, 28-47 W, 38-17 W, 34-17 L, 38-41 W, 34-27 10 p.m. 5 p.m. 5 p.m. 5 p.m. 8 TIME (MT)/SCORE W, 63-13 L, 21-42 L, 21-44 L, 30-33 W, 45-20 L, 7-26 W, 41-38 L, 23-42 8:30 p.m. 1 or 1:30 p.m. 7 p.m. TBA V. 25 TIME (MT)/SCORE W, 37-21 W, 48-14 W, 27-20 W, 28-14 L, 26-35 L, 40-45 L, 27-34 8:30 p.m. TBA
DATE Sept. 10 Sept. 17 Oct. 17 Oct. 15 Oct. 22 Nov. 19 Nov. 26 DATE Sept. 2 Sept. 10 Sept. 17 Sept. 24 Oct. 1 Oct. 1 Oct. 1 Oct. 22 Nov. 19 Nov. 26	WEBER STATE @ USC ARKANSAS STATE AIR FORCE * @ Boise State * @ Colorado State * FRESNO STATE * SAN DIEGO STATE * @ Wyoming * NEW MEXICO * @ Nevada * @ BYU @ New Mexico - Oct. OPP TIM SOUTH DAKOTA @ New Mexico State @ Rutgers SAN JOSE STATE * BOISE STATE * VS. Air Force * VLM @ Hawai'i * NEVADA * @ Utah State * @ Colorado State * WYOMING * COLORADO STATE - Oc. OPP TIM VS. Colorado UTSA NORTHERN COLORADO @ Minnesota WYOMING * UTAH STATE * @ Boise State * @ UNLV * FRESNO STATE *	7 E (MT)/SCORE W, 45-6 L, 7-45 W, 34-20 L, 20-27 L, 10-21 L, 24-31 L, 20-38 6 p.m. TBA	Aug. 26 Sept. 30 Sept. 10 Sept. 17 Oct. 1 Oct. 15 Oct. 22 Nov. 19 Nov. 26 DATE Sept. 10 Sept. 17 Sept. 10 Sept. 17 Sept. 10 Sept. 17 Sept. 10 Sept. 18 Oct. 18 Oct. 18 Oct. 18 Oct. 22 Nov. 18 Nov. 26 DATE Sept. 3 Sept. 10 Sept. 3 Sept. 10 Sept. 3 Sept. 10 Sept. 24 Oct. 1 Oct. 8 Oct. 15 Oct. 22 Oct. 29 Nov. 18 Nov. 26	W Hawai'i - Nov. OPP Vs. California @ Michigan UT MARTIN @ Arizona NEVADA* @ San Jose State * UNLV * @ Air Force * NEW MEXICO * @ San Diego State * BOISE STATE * @ Fresno State * UMASS UNLV - Nov. 1 OPP JACKSON STATE @ Central Michigan IDAHO FRESNO STATE * @ San Diego State * @ Hawai'i * COLCA @ San Diego State * @ Hawai'i * COLORADO STATE * @ Boise State * WYOMING * @ Boise State * NEVADA * @ Air Force - No OPP ABILENE CHRISTIAN GEORGIA STATE @ Utah State * NAVY @ Wyoming * vs. New Mexico * HAWAI'! * @ Fresno State * @ Army @ Army	TIME (MT)/SCORE L, 31-51 L, 3-63 W, 41-36 L, 28-47 W, 38-17 W, 34-17 L, 38-41 W, 34-27 10 p.m. 5 p.m. 5 p.m. 5 p.m. 9 p.m. 8 TIME (MT)/SCORE W, 63-13 L, 21-44 L, 30-33 W, 45-20 L, 7-26 W, 41-38 L, 23-42 8:30 p.m. 1 or 1:30 p.m. 7 p.m. 1 or 1:30 p.m. 7 p.m. 1 w, 48-14 W, 27-20 W, 28-14 L, 26-35 L, 27-34 8:30 p.m. TBA

DEPTH CHART

OFFEN	SE		DEFEN	SE	
X	1 28	Cedrick Wilson (JR//6-3//184) A.J. Richardson (RS-SO//6-0//213)	DE OR	94 91 53	Sam McCaskill (RS-SR//6-3//256) Durrant Miles (SO//6-5//237) Sam Whitney (RS-FR//6-2//234)
H OR	82 81 8	Thomas Sperbeck (SR//6-0//180) Akilian Butler (SO//5-10//186) Sean Modster (RS-SO//5-11//186)	NT	55 98	David Moa (RS-SO//6-3//268) Sonatane Lui (FR//6-1//285)
Z	6 17	Chaz Anderson (RS-SR//5-10//184) Austin Cottrell (JR//6-2//205)	DT OR	96 97 90	Elliot Hoyte (RS-SR//6-4//276) Austin Silsby (RS-JR//6-3//250) Daniel Auelua (JR//6-2//290)
LT OR	74 72 77	Archie Lewis (RS-JR//6-3//300) Will Adams (RS-SR//6-7//297) John Molchon (RS-FR//6-5//305)	STUD OR	33 8 53	Gabe Perez (RS-JR//6-4//234) Jabril Frazier (RS-SO//6-4//239) Sam Whitney (RS-FR//6-2//234)
LG	73 52	Travis Averill (RS-SR//6-3//299) Andrew Tercek (RS-JR//6-1//272)	WLB	51 38	Ben Weaver (rS-SR//6-0//220) Leighton Vander Esch (RS-SO//6-4//236)
С	59 67	Mason Hampton (RS-JR//6-3//293) Garrett Larson (RS-FR//6-4//293)	MLB OR	7 44	Joe Martarano (RS-JR//6-3//237) Darren Lee (SR//6-1//230)
RG	70 60	Steven Baggett (RS-SR//6-3//297) Kellen Buhr (RS-SR//6-1//293)	SLB	20 36	Tanner Vallejo (SR//6-1//227) Blake Whitlock (JR//6-1//208)
RT	66 77	Mario Yakoo (RS-SR//6-4//320) John Molchon (RS-FR//6-5//305)	CB OR	25 14	Raymond Ford (RS-SR//5-10//187) Tyler Horton (SO//5-11//177)
TE	88 87 86 84	Jake Roh (RS-JR//6-3//226) Alec Dhaenens (RS-JR//6-3//247) Chase Blakley (RS-SO//6-4//239) Jake Knight (RS-SO//6-4//239)	FS	3 10	Chanceller James (RS-SR//6-2//212) Kekoa Nawahine (FR//6-2//195)
	47	Matt Pistone (RS-FR//6-3//248)	BS	37 24	Cameron Hartsfield (RS-JR//5-10//196) Kameron Miles (RS-JR//6-1//205)
QB	4	Brett Rypien (SO//6-2//195) Thomas Stuart (RS-JR//5-11//203)	СВ	2	Jonathan Moxey (SR//5-10//189) DeAndre Pierce (FR//5-11//168)
RB OR	13 26 22	Jeremy McNichols (JR//5-9//207) Devan Demas (RS-SR//5-8//181) Alexander Mattison (5-11//206//FR)			, ,

CD		ISTS

K		Tyler Rausa (RS-SR//5-9//192)	KO		Tyler Rausa (RS-SR//5-9//192)
	46	Joel Velazquez (FR//6-0//230)	KR	13	Jeremy McNichols (JR//5-9//207)
HOLD	19	Sean Wale (RS-SR//6-2//187)	OR	1	Cedrick Wilson (JR//6-3//184)
SNAP	42	Matt Cota (RS-JR//6-1//189)	PR	81	Akilian Butler (SO//5-10//186)
	50	Nicholai Pitman (FR//5-11//233)	OR	1	Cedrick Wilson (JR//6-3//184)
Р	19	Sean Wale (RS-SR//6-2//187)			
	46	Joel Velazquez (FR//6-0//230)			

DRIVE SUMMARY

BOISE STATE				
TOTAL	SCORING			
DRIVES	DRIVES			
4				
16				
6				
11				
6	1			
6	2			
6	5			
1	1			
11	11			
11	10			
4	4			
	TOTAL DRIVES 4 16 6 11 6 6 1 11 11			

POSSESSIONS WITH PLAYS FG **INSIDE THE:** TD 3 30-yd line 29 18 20-yd line 24 18 3 3 15-yd line 18 24 10-yd line 16 15 5-vd line 6

RED ZONE	TD	FG
	18-24	3-24
	.750	.125

TOTAL: 21-24 (.875)

	OPPONENT	
DRIVE	TOTAL	SCORING
YARDS	DRIVES	DRIVES
<0	12	
0-9	16	1
10-19	11	
20-29	14	2
30-39	8	2
40-49	8	4
50-59	9	4
60-69	1	
70-79	6	6
80-89	3	2
90-99		

POSSESSIONS WITH PLAYS						
INSIDE THE	:	TD	FG			
30-yd line	28	10	6			
20-yd line	20	10	5			
15-yd line	14	10	2			
10-yd line	6	5				
5-yd line	3	3				
RED ZONE		TD	FG			
		10-18	5-18			

.278

.556

TOTAL: 15-18 (.833)

GAME NOTES

THE HARSIN ERA: The Broncos are in their third year under head coach Bryan Harsin, a former Bronco quarterback and assistant coach. Harsin led the Broncos to a record of 12-2 in his debut season, which included the school's first outright Mountain West Championship since joining the league in 2011 and the school's third victory in the Fiesta Bowl. For his efforts in year one, Harsin was named a finalist for the Paul "Bear" Bryant National Coach of the Year Award, the Eddie Robinson National Coach of the Year Award and the Dodd Trophy, given annually by the Bobby Dodd Coach of the Year Foundation. In year two, the Broncos went 9-4 and defeated Northern Illinois 55-7 in the San Diego County Credit Union Poinsettia Bowl. And for the second-straight season, Harsin was named a midseason finalist for the Dodd Trophy, the only one from a non-Resource Five school.

COACHING CHANGES: The Broncos have a different offensive coordinator for the fourth time in as many seasons, but this time around, multiple people will handle the responsibilities. Offensive line coach Scott Huff and quarterbacks coach Zak Hill will serve as co-offensive coordinators, and head coach Bryan Harsin will call the plays. The Broncos also have a new defensive coordinator, as linebackers coach Andy Avalos takes over the defense in 2016. Hill is entering his first season with the Broncos, as are defensive backs/cornerbacks coach Ashley Ambrose and safeties coach Gabe Franklin. Hill spent the last seven seasons at Eastern Washington, where he helped lead the Eagles to the 2010 FCS National Championship. Ambrose, a former All-Pro cornerback in the NFL, was at Texas State in 2015. Franklin, a three-time all-league honoree for Boise State, spent the last five seasons at UTEP.

FEELS LIKE 2011: Boise State's 7-0 start to 2016 matches the program's best through the first seven games since 2011, when the Broncos finished 12-1. From 2006-11, the Broncos opened five of those six seasons (2007 being the exception) 7-0, and here's how Boise State finished each of those seasons:

2006 - 13-0 (Fiesta Bowl champions) 2008 - 12-1 (lost at Poinsettia Bowl) 2009 - 14-0 (Fiesta Bowl champions) 2010 - 12-1 (MAACO Bowl Las Vegas champions) 2011 - 12-1 (MAACO Bowl Las Vegas champions)

ALL GOOD THINGS...: This year's Boise State team set the program's FBS-era (1996-present) record for longest season-opening stretch without trailing, passing the 2009 team's previous mark of 306:35 in Oct. 15's game against Colorado State. However, Colorado State's game-opening field goal with 7:24 left in the opening quarter ended Boise State's status as the last FBS team to have not trailed in 2016, and ended the season-opening run at 307:36.

It was just the second time in school history that the Broncos had not trailed at any point through the season's first five games, and like the 2009 team, it was the sixth game of the season in which the run was snapped. The 2009 team's run was broken when Tulsa scored 6:35 into the sixth game of the season to go up 7-0. As noted above, Boise State had been the last FBS team in 2016 to trail in a contest. The Broncos had been tied twice during that span (7-7 against both Oregon State and Utah State).

CONFERENCE RECORD: Since 2000, Boise State is a national-best 114-13 (.897) in conference play. Since joining the FBS in 1996, the Broncos have played in three leagues: the Big West (1996-2000), WAC (2001-10) and Mountain West (2011-Present). Over the campaigns in those three conferences, the Broncos have posted an all-time record of 124-23 (.844). Boise State went 5-3 in Mountain West play in 2015, just the second time since 1998 - when Boise State went 2-3 in the Big West - that the Broncos lost three conference contests in a season. It was also just the fourth time since 2001 - Boise State's first year in the WAC - that the Broncos lost multiple conference games (also went 6-2 in WAC play in 2001).

THE HAMMER



Boise State awards The Hammer to the individual who makes the best special teams play the previous week, and that player leads the team out onto the field the following game.

Louisiana Darren Lee Washington State Jake Knight Oregon State Sam McCaskill Utah State David Moa
New Mexico Chase Hatada
Colorado State
Chanceller James
BYU Alexander Mattison
Wyoming
San Jose State
Hawaii
UNLV
Air Force

PREVIOUS WINNERS ON THE 2016 ROSTER

Chaz Anderson Chanceller JamesColorado State, 2015 Utah State, 2015 **Darren Lee** Oregon State, 2013 Louisiana-Lafayette, 2014 Fresno State, 2014 Washington, 2015 Idaho State, 2015 New Mexico, 2015 Northern Illinois, 2015 Joey Martarano BYU, 2015 Jake Roh San Jose State, 2015 **Tanner Vallejo** Fresno State, 2013 Fresno State (MW), 2014 **Leighton Vander Esch**

..... UNLV, 2015

GAME NOTES

CONFERENCE CHAMPIONSHIPS: Boise State will be looking for its 19th conference title in 2016. The Broncos have played in four leagues all time, and have won multiple conference championships in each: six in the Big Sky (1970-95), two in the Big West (1996-2000), eight in the WAC (2001-10) and two in the MW (2011-Present).

MW SUCCESS: Since joining the Mountain West for the 2011 season, Boise State has lost just eight conference games, with only two of those eight losses being by more than seven points. Prior to a 28-14 loss to Air Force (Sept. 27) in 2014, the Broncos' four league losses were by a combined seven points: TCU in 2011 (36-35); San Diego State in 2012 (21-19); Fresno State (41-40) and SDSU (34-31, OT) in 2013. That 14-point loss at Air Force, along with a 52-26 loss at Utah State last season, are Boise State's only two Mountain West losses of more than seven points. No team in the Mountain West boasts a winning record over Boise State.

AGAINST THE POWER FIVE: Boise State went 2-0 in its matchups with the Power Five in 2016, defeating Washington State (31-28) and Oregon State (38-24) in consecutive games. The wins improve the Broncos to 14-5 against schools from the Power Five since the start of the 2006 season, and up the team's winning streak against such opposition to five. Boise State has also won 15 games against Power Five schools since 2003, third-best among all Group of Five teams over that span (Navy – 22, BYU – 21). It should be noted that all five of Boise State's losses to Power Five schools since 2006 have come on the road or at a neutral site. Since notching its first victory over a Power Five school, a 34-16 win over lowa State in the 2002 Humanitarian Bowl, Boise State is 16-9 all-time in games against Power Five teams, and 16-21 overall.

PAC-12 SUCCESS: Boise State's 38-24 win at Oregon State (Sept. 24), combined with Sept. 10's 31-28 win over Washington State, improved the Broncos to 2-0 against the Pac-12 this season. While Boise State is 11-13 overall against the Pac-12, the Broncos are 11-5 against the Power Five conference since 2004 and are currently on a four-game winning streak dating back to the 2014 VIZIO Fiesta Bowl victory over Arizona.

AMONG THE GREATEST: Boise State is the third-best all-time winning percentage amongst the Football Bowl Subdivision. The Broncos' all-time record at the four-year level entering this Saturday is 425-159-2 (.727). Michigan is first on the all-time list (932-331-36; .7313) with Notre Dame is second (894-317-42; .7302). For the complete top 15, see page four.

ESTABLISHING A LEGACY: The Broncos are the winningest football program in the country since 2000, with an overall record of 183-32 (.851). Ohio State (175-38; .822), Oklahoma (176-43; .804), LSU (164-50; .766) and TCU (157-50; .758) round out the top five. For the complete top 15, see page four.

OUT OF THE NORM: The Broncos went 9-4 in 2015, missing double-digit victories for just the second time in the last decade. Boise State has won 10-or-more games in 13 of the last 17 seasons, including 12-or-more in six of the last 10.

SENIOR SUCCESS: Each of the last 14 Boise State senior classes have won at least 40 games during their careers, or an average of 10 victories per season. The 2016 class will need to win 11 games to make it 15-straight senior classes, having won eight games in 2013, 12 in 2014 and nine last season.

BOWLING AGAIN: Boise State made its 14th-straight bowl appearance and the 16th over the last 17 years in 2015, and with Oct. 15's victory over Colorado State is eligible for a 15th-straight bowl appearance. The current bowl-appearance streak is tied with Wisconsin for the sixth-longest in the country, trailing only Florida State (34), Virginia Tech (23), Georgia (19), Oklahoma (17) and LSU (16). Since the Broncos joined FBS in 1996, they have failed to make the postseason just four times (1996-98, 2001). In 2001, the last season in which the Broncos did not go bowling, Boise State was bowl-eligible with an 8-4 record but was not selected for a game.

EXPLOSIVE PLAYS

A complete game-by-game breakdown of explosive plays by both Boise State and its opponents during the 2016 season can be found below. For Boise State, explosive plays are defined as runs of 12-plus yards and passes of 15-plus.

OPPONENT	RUN	PASS	TOTAL
@ Louisiana	4	10	14
Wazzu	2	7	9
@ Oregon St	5	5	10
Utah St *	2	4	6
@ N. Mexico *	0	9	9
Colorado St *	1	5	6
BYU	1	6	7
@ Wyoming *			
San Jose St *			
@ Hawai'i *			
UNLV *			
@ Air Force *			
TOTAL	15	46	61

A complete game-by-game breakdown of opponent explosive plays can be found below:

OPPONENT	RUN	PASS TO	OTAL
@ Louisiana	3	5	8
Wazzu	0	8	8
@ Oregon St	4	4	8
Utah St *	2	5	7
@ N. Mexico *	9	0	9
Colorado St *	5	2	7
BYU	2	2	4
@ Wyoming *			
San Jose St *			
@ Hawai'i *			
UNLV *			
@ Air Force *			
TOTAL	25	26	51

GAME NOTES

RETURNING ALL-MW: Of the 13 Broncos named All-MW in 2015, seven return for the 2016 season. Quarterback Brett Rypien was named Mountain West Freshman of the Year in addition to being one of six Broncos named to the first team. He was joined on the first team by wide receiver Thomas Sperbeck and kicker Tyler Rausa. Tight end Jake Roh and running back Jeremy McNichols were each named second team, while linebacker Tanner Vallejo and offensive lineman Mario Yakoo were named honorable mention.

ACADEMIC SUCCESS: The Broncos were one of only five schools in the country to receive the NCAA's Public Recognition Award in football for ranking in the top-10 percent nationally in APR from 2010 through 2014. Joining the Broncos were Clemson, Duke, Northwestern and Rutgers. At the conclusion of the 2015-16 academic year, the Boise State football team posted a combined cumulative grade-point average of 3.12, the highest on record. Additionally, the Broncos boasted a league-high 30 members on the Fall Academic All-Mountain West Team. Boise State has led the MW in all-academic selections in each of its five seasons in the league.

NON-SATURDAY GAMES: Boise State will play five non-Saturday games during the 2016 season, the fourth-straight season with four-or-more such games. Included are three Friday games and a Thursday game. Including the bowl game, the Broncos played seven non-Saturday games last season. Boise State is 50-14 all-time in non-Saturday games after Oct. 7's 49-21 win at New Mexico.

DEFENSE...

THE "MOA CONSTRICTOR" DOES IT ALL: Redshirt sophomore nose tackle David Moa picked up a pair of solo tackles and a sack in Thursday night's 28-27 win over BYU, but where he made his biggest contribution was BYU's attempted game-winning field goal with 15 seconds remaining. Moa burst through the center of the BYU line and got his hand up, blocking Rhett Almond's 44-yard attempt to preserve the Bronco lead. For his efforts on the final drive, Moa was named Mountain West Special Teams Player of the Week, his first-career weekly conference honor.

Moa's sack upped his season total to 6.5, second in the Mountain West and the most by a Bronco interior lineman since Andrew Browning had 8.5 in 2006.

THE "MONEY DOWN": Through seven games Boise State's defense has answered the call when it comes to stops on third down, or, as the Bronco defense calls it, the "money down." Opponents have been successful on only 41-of-123 third-down conversions (33.3 percent), a figure that ranks seventh in the country and leads the Mountain West.

Thursday night, BYU went just 4-for-17 on its third-down plays as the Bronco defense did its job in getting off the field.

BANGIN' AND MASHIN': Redshirt senior defensive tackle Elliot Hoyte put together his best game of the season in Thursday's win over BYU, pacing the defensive line with seven tackles (five solo), 1.5 sacks and 2.5 tackles-for-loss. The big Englishman (Hoyte is from Tavistock, England) recorded his first sacks of the season in the contest, and for the year has made 15 tackles (nine solo) and 4.0 tackles-for-loss.

CLUTCH BLOCKS: David Moa's block of BYU's attempted game-winning field goal against BYU was Boise State's second blocked field goal of the season, following Sam McCaskill's block Sept. 10 against Washington State. Coincidentally, each block has factored heavily into the Broncos' winning margin of each contest, as Moa's block preserved a 28-27 win, and McCaskill's denied Washington State three points in a contest that ended up 31-28 in favor of the Broncos.

CONTROLLING THE SECOND LEVEL: Boise State's starting linebacker trio of Tanner Vallejo, Ben Weaver and Darren Lee has played a pivotal role all season, contributing to Boise State's defensive rankings of 42nd in rushing defense (141.3 ypg), 24th in scoring defense (20.4 ppg) and 40th in total defense (364.0 ypg).

BRONCOS IN THE NFL

There are currently 18 Broncos on National Football League rosters (as of Sept. 4), and 13 teams have at least one former member of the Boise State football team on its roster. At least one Bronco has been selected in the NFL Draft in each of the last seven seasons, and 18 players have been drafted during that time - including seven in the first two rounds. A complete list of Broncos in the NFL can be found below:

Baltimore Ravens
Kamalei Correa (LB)
Chicago BearsCharles Leno (OL)
Cincinnati Bengals
George Iloka (S)
Cleveland Browns
Jamar Taylor (CB) Dallas Cowboys
Tyrone Crawford (DT)
DeMarcus Lawrence (DE)
Kellen Moore (QB; IR)
Orlando Scandrick (CB) Denver Broncos
Matt Paradis (OL)
Billy Winn (DL)
Miami Dolphins
Jay Ajayi (RB) New England Patriots
Shea McClellin (LB)
New Orleans Saints
Kyle Wilson (CB; IR) New York Jets
Ryan Clady (OL)
New York Giants
Donte Deayon (CB; PS)
Darian Thompson (S) Seattle Seahawks
Rees Odhiambo (OL)
Tampa Bay Buccaneers
Doug Martin (RB)

IR = Injured Reserve PS = Practice Squad

GAME NOTES

The three linebackers are also Boise State's top-three tacklers, as Weaver leads the Broncos with 56 tackles this season, with Vallejo second with 47 and Lee third at 44. The trio has also contributed 11.5 tackles-for-loss and 4.0 sacks.

Also making an impact is this group is newcomer Blake Whitlock, a junior-college transfer from Saddleback College. Whitlock made his first start Oct. 1 against Utah State, and this year has 18 tackles (seven solo) with 1.5 sacks and 3.5 tackles-for-loss.

BREAKOUT SEASON FOR LEE: Redshirt senior linebacker Darren Lee has always been one of the Broncos' most intense performers on the field, making his bones as the team's special-teams ace. This year, however, Lee has stepped into a starter's role at linebacker and has excelled, currently ranking third on the team with 44 tackles (29 solo) while leading the Bronco linebackers' corps in sacks (3.0) and tackles-for-loss (6.5). Lee is also responsible for one of Boise State's two defensive touchdowns in 2016, stripping an Oregon State receiver of the ball and taking it 19 yards for the final points of the Broncos' 38-24 win in Corvallis on Sept. 24.

Prior to this year, Lee had made 49 tackles in his role on special teams and as a backup linebacker from 2013-15.

SAFETIES IN THE ACTION: Starting safeties Cameron Hartsfield and Chanceller James have been two of Boise State's most consistent tacklers and vital to the secondary's success in 2016. Hartsfield ranks fourth on the team with 39 tackles (25 solo), including 2.0 for loss, while James, despite missing Sept. 3's opener at Louisiana, is fifth on the team with 36 tackles (25 solo) and 2.0 tackles-for-loss. Thursday night against BYU, James made seven tackles (three solo) while Hartsfield recorded four tackles (two solo) of his own and broke up a pass.

DROPPING GUYS BEHIND THE LINE: Boise State, despite facing a larger offensive line in BYU, still managed to power its way into the backfield and make 4.0 sacks and 9.0 tackles-for-loss in Thursday's win. Defensive tackle Elliot Hoyte led the way with 1.5 sacks and 2.5 tackles-for-loss, while 11 different players recorded at least a share of a TFL. Boise State's defense now ranks fourth in the country and leads the Mountain West in sacks per game (3.57), with the team total of 21.0 ranking tied for fourth in the FBS.

This effort is paced by the defensive line trio of nose tackle David Moa (6.5 sacks), defensive end Sam McCaskill (5.0 sacks), STUD end Jabril Frazier (4.0 sacks) and Hoyte (1.5 sacks). Moa ranks second, McCaskill fifth and Frazier tied for eighth in the Mountain West in sacks. The Bronco defense has also made 57.0 tackles for loss, led by 10.5 from McCaskill and 7.0 from Moa.

BUT THEY SAID THIS WASN'T LAST YEAR'S D-LINE: Boise State's 2015 defensive line finished that season ranked fifth in the nation in rushing defense, allowing just 108.2 yards per game. After losing every starter from that unit to graduation or the NFL Draft, many had reservations about how well this year's unit would perform. The crew of Sam McCaskill, David Moa, Elliot Hoyte, Jabril Frazier and Gabe Perez have answered the call, helping the Boise State defense rank fourth in the nation with 3.57 sacks per game.

Leading the way has been McCaskill, a redshirt senior who started for the Broncos in 2014, and this year leads the unit with 30 tackles (20 solo) and 10.5 tackles-for-loss, along with 5.0 sacks. Redshirt sophomore David Moa leads the team with 6.5 sacks on the season, while Hoyte (15 tackles, 1.5 sacks, 4.0 tackles-for-loss) and Frazier (25 tackles, 4.0 sacks) have also brought the heat up front.

TWO GAMES, TWO DEFENSIVE TOUCHDOWNS: The Boise State defense came up with big, momentum-swinging touchdowns in consecutive games earlier this season. Sept. 10 against Washington State, it was cornerback Tyler Horton with the 85-yard pick-six on the opening drive of the game

JERSEY COMBINATIONS









OPP HELMET/JERSEY/PAI	NTS
@ Louisiana WT/WT/	WT
WASHINGTON ST BL/BL	/BL
@ Oregon State WT/WT/	WT
UTAH ST BL/BL	/BL
@ NEW MEXICO WT/WT/	WT
COLORADO ST BL/WT/	OR
BYU BL/BL	/BL
@ Wyoming	
SAN JOSE ST	
@ Hawaii	
UNLV	
@ Air Force	

GAME NOTES

to put the Broncos up, 7-0, and on Sept. 24 at Oregon State it was middle linebacker Darren Lee stripping Beaver receiver Seth Collins and taking it 19 yards to the end zone in the fourth quarter. Lee's play helped ice the win for the Broncos, as the Beavers had cut the Boise State lead to 14 (31-17) and was looking to drive for a score to make it a one-possession game.

VALLEJO MAKING PLAYS: Linebacker Tanner Vallejo is enjoying a productive senior season, racking up 47 tackles, second on the team despite missing Oct. 1's contest against Utah State. Vallejo made 14 tackles in Sept. 10's win over Washington State, and followed up with four (two solo) and a shared tackle-for-loss in abbreviated action at Oregon State. Thursday night against BYU he led the team with 11 tackles (five solo) and shared a sack.

For the season, Vallejo has also made 4.0 tackles-for-loss and shared a sack.

SECONDARY STANDING OUT: Boise State's secondary has performed well through the first six games of the season, led by first-time starter Cameron Hartsfield, who ranks fourth on the team with 39 tackles (25 solo). Fellow first-time starter Evan Tyler made four tackles (three solo) before suffering a season-ending knee injury Sept. 24 at Oregon State, while Chanceller James has contributed 36 tackles (25 solo) including 2.0 tackles-for-loss.

Cornerback Tyler Horton has contributed the play of the year so far for the secondary, recording an 85-yard pick-six Sept. 10 against Washington State, and earning Mountain West Defensive Player of the Week recognition for it. Raymond Ford made the unit's second interception of the season Oct. 7 at New Mexico.

NOT AS MANY NEW FACES AS YOU'D THINK: Boise State returns four starters from its 2015 defensive unit which ranked 12th in the FBS in total defense (318.3 yards per game) and fifth in rushing defense (108.2 yards per game). However, there is a stable of individuals returning with starting experience, including redshirt senior defensive lineman Sam McCaskill, redshirt senior defensive tackle Elliot Hoyte, redshirt junior linebacker Joey Martarano, cornerbacks Raymond Ford (redshirt senior) and Tyler Horton (sophomore), and safeties Dylan Sumner-Gardner (redshirt sophomore) and Kameron Miles (redshirt junior).

OFFENSE...

McNichols scored a touchdown on the ground and through the air in Thursday's 28-27 win over BYU, bringing his season touchdown total to 16, tied for the national lead with Louisville's Lamar Jackson. For McNichols, a three-time Mountain West Player of the Week in 2016, Thursday's game was the 10th of his career in which he recorded both a rushing and receiving touchdown. Combined with last year's scoring output (26 touchdowns), McNichols' total of 42 touchdowns since the start of the 2015 season is the most of any FBS player.

He's continued to bull his way into the Doak Walker Award (nation's best RB) conversation, with Thursday's 140 rushing yards on 30 carries following up a performance five days earlier against Colorado State in which McNichols set career bests in carries (40), rushing yards (217) and all-purpose yards (264) in Boise State's 28-23 win. McNichols' 40 carries against the Rams set a Boise State single-game record, eclipsing Cedric Minter's 38-year-old record of 38, and his 217 yards on the ground made for his second 200-yard performance of not only his career but also this season, having previously gone for 208 yards at Oregon State (Sept. 24).

McNichols has also been a major threat out wide, catching 25 passes for 372 yards and four touchdowns this season, a year after hauling in 51 passes for 460 yards and six scores in 2015. Thursday night against BYU, McNichols caught five passes for 109 yards including one catch that went

WATCH LISTS

The following were named to national watch lists entering the 2016 season:

QB Brett Rypien

Walter Camp Player of the Year Manning Award Maxwell Award Davey O'Brien Award

RB Jeremy McNichols

Maxwell Award Doak Walker Award

TE Jake Roh

Mackey Award Allstate AFCA Good Hands Team

K Tyler Rausa

Lou Groza Award

WR Thomas Sperbeck

Biletnikoff Award

MLB Tanner Vallejo

Bronko Nagurski Trophy Butkus Award

GAME NOTES

for 76 yards and the game's opening score. Paired with his 140 rushing yards, McNichols' 100-100 game was just the fifth in Boise State history.

McNichols has also worked his way into good company in the Boise State record books. His 2,411 career rushing yards rank 10th at Boise State, his 33 rushing touchdowns seventh and his 44 total touchdowns fifth all-time. McNichols has posted 12 100-yard rushing games in his career, seventh-best at Boise State while he is one of just two Broncos to post at least two 200-yard rushing games. His total of six career 200-all-purpose-yard performances is tied for second in school history, just two back of leader Brock Forsey.

SPERBECK TAKES OVER AS BOISE STATE'S BEST: Senior wide receiver Thomas Sperbeck, the only current Bronco voted by the fans to the 30-Year All-Blue Team, made nine catches for 109 yards and a touchdown in Thursday's 28-27 win over BYU, but it was a 20-yard reception in the first quarter that stood out. That catch pushed Sperbeck to 3,075 career receiving yards, passing Titus Young (3.063 yards) as Boise State's all-time leader.

The performance continued Sperbeck's ascent up multiple categories of the Boise State record book, as he now stands fifth all-time with 191 receptions (53 behind all-time leader Matt Miller). His 109 receiving yards Thursday against BYU also marked the 13th 100-yard receiving game of his career, bringing him into a tie with Boise State's all-time leader Ryan Ikebe (1993-96).

With seven games under his belt, Sperbeck leads the Mountain West with 810 receiving yards and seven touchdown catches and is second with 47 receptions, a season after leading the conference in receiving yardage with a Boise State single-season record 1,412 as well as with 88 receptions, which tied Miller's Boise State single-season record.

WAIT, HOW MANY QUARTERBACKS DO YOU GUYS HAVE?: Despite the Bronco roster listing five players at quarterback, Boise State in fact retains the services of a couple of converted signal-callers in wide receivers Cedrick Wilson and Thomas Sperbeck. Sperbeck's throwing prowess was on display again Oct. 15 against Colorado State, as he took a direct snap out of the Wildcat and found A.J. Richardson for an 11-yard touchdown for Boise State's final points of the night.

Sperbeck and Wilson are now each 2-for-2 passing on the season, with Sperbeck throwing for 59 yards and a pair of touchdowns, while Wilson has thrown for 84 yards and a score.

Former prep quarterbacks, the pair showed off their talents at their former positions Sept. 24 at Oregon State as Wilson completed a 23-yard pass to tight end Alec Dhaenens, and Sperbeck took a snap from the Wildcat and ran for nine yards. Wilson added to his numbers Oct. 1 against Utah State, completing a 61-yard touchdown pass to Jeremy McNichols.

#RYPITGOOD: Boise State quarterback Brett Rypien remains the standard-bearer among Mountain West quarterbacks after throwing for 442 yards and three touchdowns in Thursday's win over BYU. Through seven games, Rypien leads the conference in passing yards (2,064, 294.9 ypg), passing touchdowns (15) and total offense (2,056 yards, 293.7 ypg).

For Rypien Thursday marked his third-career 400-yard passing effort, tying Kellen Moore for second-most all-time, and just one behind leader Ryan Dinwiddie (2000-03). It was also Rypien's eighth-career 300-yard passing game, fourth all-time at Boise State, and with 317 passing yards at halftime against BYU it was the third time this season in which he had 300 passing yards by halftime (304 yards at Louisiana on Sept. 3, 368 at New Mexico on Oct. 7).

He had his best game of the season Oct. 7 at New Mexico, completing 21-of-28 passes for 391 yards and a career-best five touchdowns in the

BRONCO RADIO NETWORK

The Bronco Radio Network is comprised of 15 stations throughout the northwest, with KBOI 670 AM in Boise serving as the flagship.

The Bronco Sports Network includes the following stations:

Preston
KACH 1340 AM
KACH 104.5 FM

DriggsKCHQ 102.1 FM
KSRA 960 AM

Idaho Falls St. Maries KID 96.1 FM KOFE 1240 AM KZKY 104.5 FM

McCallTwin FallsKDZY 98.3 FMKSNQ 98.3 FM

Pocatello KPKY 94.9 FM

OREGON LaGrande Baker City KBKR 1450 AM KLBM 1490 AM

NEVADA Elko KEAU 104.7 FM



Bob Behler (left), a four-time Idaho Sportscaster of the Year, is in his eighth season calling play-by-play for the Broncos.

Former Boise State offensive lineman Pete Cavender is in his seventh season providing commentary.

GAME NOTES

49-21 win. Rypien put up these numbers in just over a half of action, as he threw for 368 yards and five scores by halftime, and on his only drive of the second half took the Broncos downfield for a touchdown to make it 49-7.

WILSON JUST KEEPS CATCHING TOUCHDOWNS: Junior wide receiver Cedrick Wilson continued his strong debut season for the Broncos Thursday, catching four passes for 68 yards and a touchdown, his sixth of the season.

Wilson put up a career day Oct. 7 at New Mexico, posting career bests in catches (nine), receiving yards (167) and touchdown catches (three) in just over a half of action. Wilson caught all three of his touchdowns in the first half, putting him in a tie for the team lead with five on the year. So far this season, Wilson, despite limited action Oct. 15 against Colorado State, has caught 27 passes for 500 yards and six scores, with the touchdown mark tied for second in the Mountain West. Wilson also ranks sixth in the conference in receiving yards per game (71.4) and third in yards per reception (18.5).

POWER PUNTING: Redshirt senior Sean Wale is having a career year in 2016, ranking 15th in the country and third in the Mountain West with a 45.0 punting average. Of his 30 punts this season, Wale has dropped 11 inside the opponents' 20-yard line and only one has gone for a touchback. Additionally, 16 of his punts have been fair-caught.

Wale, with a 3.84 cumulative grade-point average has also been recognized for his work in the classroom, being named a William V. Campbell Trophy semifinalist in 2016, and being voted to the 2015 CoSIDA Academic All-District 7 Team.

DOESN'T MATTER WHO THROWS IT, McNICHOLS WILL CATCH IT: While Jeremy McNichols has made his bones at Boise State as a running back, he remains a dangerous option as a receiver. Thursday against BYU he caught five passes for a career-best 109 yards and a touchdown, with the scoring catch going for a career-long 76 yards. Also this season, McNichols has caught a touchdown from three different passers (Thomas Sperbeck at Louisiana and Cedrick Wilson against Colorado State, along with two receptions from Brett Rypien this season).

So far in 2016, McNichols is third on the team with 25 catches for 372 yards and four touchdowns.

UP THERE WITH THE OFFENSE: Boise State put up 571 yards of offense against BYU Thursday, and now ranks 29th in the nation with 481.6 yards per game. This figure is helped by a passing attack that ranks 15th in the nation with 320.6 yards per game, and a rushing attack that cranks out 161.0 yards per contest, ranking 80th in the country.

Scoring-wise, the Broncos rank 38th in the country and third in the Mountain West with 34.3 points per game.

RYPIEN-TO-SPERBECK: When Brett Rypien took the reins as Boise State's starting quarterback in 2015, he formed a productive partnership with wide receiver Thomas Sperbeck. Since Rypien's first series behind center, coming on Boise State's second possession of the third quarter against Idaho State (Sept. 18, 2015), he and Sperbeck teamed up 82 times for 1,382 yards and nine touchdowns in 2015.

That connection picked right up in 2016, as Rypien has found Sperbeck 38 times for 701 yards and six touchdowns over the first six games.

SHUTOUT STREAK: Boise State has not been shutout in 245 consecutive games, the ninth-longest active streak in the country and the 16th-longest streak in NCAA history. The last shutout came on the road against No. 15 Washington State, Sept. 27, 1997 (58-0). The loss to the Cougars is one of only two shutouts the Broncos have suffered since becoming a four-year institution in 1968.

ALL-BLUE TEAM



As part of the celebration of the 30th Anniversary of The Blue, Boise State fans voted throughout the summer on the 30 greatest players over the last 30 years. The complete list is below:

Ryan Dinwiddie, QB (2001-03) Kellen Moore, QB (2008-11) Jay Ajayi, RB (2012-14) Brock Forsey, RB (1999-2002) Doug Martin, RB (2008-11) Matt Miller, WR (2011-14) Austin Pettis, WR (2007-10) Thomas Sperbeck, WR (2013-PR) Jeb Putzier, TE (1998-2001) Ryan Clady, OL (2005-07) Daryn Colledge, OL (2002-05) Scott Huff, OL (1999-2002) Matt Paradis, OL (2011-13) Nate Potter, OL (2008-11) Kyle Brotzman, K/P (2007-10) Chris Carr, RET (2001-04) Tyrone Crawford, DL (2010-11) Erik Helgeson, DL (1987-90) Pete Kwiatkowski, DL (1984-87) DeMarcus Lawrence, DL (2012-13) Shea McClellin, DL (2008-11) Billy Winn, DL (2008-11) Andy Avalos, LB (2001-04) Korey Hall, LB (2003-06) Winston Venable, LB (2009-10) George Iloka, DB (2008-11) Quintin Mikell, DB (1999-2002) D. Ross, DB (1999-2000) Marty Tadman, DB (2004-07) Kyle Wilson, DB (2006-09)

Of the 30 members, 12 are currently playing professional football, while six are coaching - including three on the Broncos' staff. Thomas Sperbeck is the only current player on the list.

INDIVIDUAL NOTES

O-LINE EXPERIENCE: Although the Broncos lost two linemen to the National Football League, the team still counts four returning starters along the line. Archie Lewis started eight games, including the final five at left tackle; Travis Averill started 11 games at left guard; Steven Baggett started all 13 games at right guard; and Mario Yakoo started 12 games, 10 of which coming at right tackle. Last season Marcus Henry started all 13 games at center, and was picked up by the New Orleans Saints as a free agent, and Rees Odhiambo, a third-round selection by the Seattle Seahawks, started eight games at left tackle. According to Phil Steele, the Broncos' 95 returning starts along the offensive line ranks 14th nationally entering 2016.

INDIVIDUAL...

JEREMY McNICHOLS // RB

>> Posted the first 100-100 game (100 rushing yards, 100 receiving yards) of his career, and the fifth in Boise State history, with 140 rushing yards and a touchdown, and 109 receiving yards and a touchdown against BYU (Oct. 20). It was also the 10th game of his career in which he both rushed for a touchdown and caught a touchdown pass.

>> Posted his second-career 200-yard game Oct. 15 against Colorado State, also setting a Boise State single-game record with 40 carries. McNichols also set career bests in rushing yards (217) and all-purpose yards (264).

>>Nationally, ranks tied for first in the country in scoring (96 points) and touchdowns (16) with Louisville's Lamar Jackson, is third in rushing touchdowns (12), and fourth in all-purpose yardage (191.3 ypg). Leads the Mountain West in touchdowns, is second in rushing touchdowns and all-purpose yardage and third in rushing yardage (915).

>> Has thrice been named Mountain West Offensive Player of the Week in 2016: Sept. 26 after posting career highs of 208 rushing yards and four touchdowns (three rush, one receiving) at Oregon State (Sept. 24); Oct. 3 after putting up 205 yards of all-purpose yardage (132 rushing, 73 receiving) with a 61-yard touchdown reception against Utah State (Oct. 1); Oct. 17 after rushing for a career-high 217 yards and two touchdowns on a career-high 40 carries against Colorado State (Oct. 15).

>> Had his Mountain West record of 15 games with a rushing touchdown snapped Oct. 1 against Utah State.

>> His 80-yard rushing touchdown against Colorado State was the third such score in his career of at least 80 yards.

>> Named to the 2015 All-Mountain West Second Team.

>> Led the Mountain West in scoring (156 points), touchdowns (26) and rushing touchdowns (20) in 2015, ranking tied for second in the nation in the first two categories and tied for sixth in the latter.

>> Rushed for 1,337 yards (fourth in the Mountain West) with seven 100yard games in 2015, and led all conference backs with 51 receptions (ninth overall in the conference) that went for 460 yards and six touchdowns... ranked second in the Mountain West with 1,886 all-purpose yards.

TYLER RAUSA // K

>> Lou Groza preseason candidate is a perfect 33-for-33 on PAT attempts and is 3-for-6 on field-goal attempts in 2016.

>> Set the Mountain West single-season scoring record for kickers with 134 points, eclipsing the previous benchmark of 122 set by Utah's Louie Sakoda in 2008...total also ranked second among all players in the Mountain West (behind only teammate Jeremy McNichols) while ranking second nationally among all kickers and seventh overall among all FBS players.

>> Went 25-for-30 on field goal attempts last season, with his 25 successes passing Tyler Jones' 2004 total of 24 as the Boise State single-season record...total led all Mountain West kickers and ranked tied for fourth in the FBS, while his field-goal percentage of 83.3 was 21st in the country.

JAKE ROH // TE

>> Made his 2016 debut Sept. 24 at Oregon State.

>> Earned his second All-Mountain West honor in 2015, being named to the second team...was also named All-Mountain West honorable mention in 2014.

BRONCO DEBUTS

The following 23 players have made their Bronco debuts during the 2016 season:

LouisianaDaniel Auelua (DT)
Brock Barr (WR)
Chase Blakley (TE)
Garrett Collingham (WR)
Emmanuel Fesili (NT)
Reid Harrison-Ducros (CB)
Chase Hatada (DT)
Will Heffner (LB)
Jake Knight (TE)
Garrett Larson (OL)
Sonatane Lui (NT)
Tyson Maeva (LB)
Alexander Mattison (RB)
John Molchon (OL)
Kekoa Nawahine (S)
DeAndre Pierce (CB)
Matt Pistone (TE)
Evan Tyler (S)
Blake Whitlock (LB)
Sam Whitney (STUD)
Cedrick Wilson (WR)
Washington State None
Oregon State
Bubba Ogbebor (WR)
Utah StateNone
New Mexico None
Colorado State Matt Locher (DL)
BYU
Wyoming
San Jose State
Hawaii
UNLV
Air Force

The following 13 players have made the first starts of their careers in 2016:

LouisianaChase Blakley (TE)
Jabril Frazier (STUD)
Cameron Hartsfield (S)
Jake Knight (TE)
David Moa (NT)
Evan Tyler (S)
Washington State . Darren Lee (LB)
Matt Pistone (TE)
Oregon State None
Utah State John Molchon (OL)
Cedrick Wilson (WR)
Blake Whitlock (LB)
New Mexico None
Colorado State None
BYU Durrant Miles (STUD)
Wyoming
3 9
San Jose State
Hawaii
UNLV
Air Force

INDIVIDUAL NOTES

>> Enters 2016 ranked 11th nationally in receptions by an active tight end (68). The total is also eighth over the last two seasons by an active player at his position.

>> Had 35 catches in 2014, and 33 in 2015, the highest catch totals by a Bronco tight end since Jeb Putzier caught 44 passes as a senior in 2001... Putzier was a sixth-round selection in the National Football league Draft by the Denver Broncos.

BRETT RYPIEN // QB

>> Through eight weeks, leads the Mountain West in passing yards (2,064), passing touchdowns (15), passing yards per game (294.9 ypg) and total offense (293.7 ypg).

>> Ranks eighth all-time at Boise State in career passing yardage (5,417 yards) and ninth in touchdown passes (35).

>> Posted the third 400-yard passing game of his career and eighth 300-yard passing game of his career Oct. 20, throwing for 442 yards and three touchdowns against BYU.

>> Has thrown for 300 yards by halftime three times this season (Sept. 3 at Louisiana, Oct. 7 at New Mexico, Oct. 20 against BYU).

>> Threw a career-high five touchdown passes at New Mexico (Oct. 7).

>> Named Mountain West Freshman of the Year and All-Mountain West First Team in 2015.

>> Named Poinsettia Bowl Offensive MVP, throwing for 377 yards and three touchdowns in Boise State's 55-7 victory over Northern Illinois.

>> Led the MW in passing yards (3,353), total offense (3,276 yards), completions (273) and attempts (429) as a true freshman in 2015...also ranked second in touchdown passes (20) and completion percentage (63.6).

>> Set the Boise State and MW freshman records with 469 passing yards at UNLV on Oct. 31, 2015, and two weeks later bested that with 506 passing yards while setting the school single-game records for completions (41) and attempts (75).

>> Thrust into the starting job following an injury to Ryan Finley Sept. 18, 2015, against Idaho State...went 8-for-9 for 126 yards in his debut...made his first start the following week at Virginia (Sept. 26), going 24-for-35 for 321 yards and three touchdowns.

THOMAS SPERBECK // WR

>> Was the only current Bronco voted to the 30-Year All-Blue Team, a fanvoted collection of the 30 best Broncos to play on The Blue since 1986.

>> Became Boise State's all-time leader in receiving yards on Oct. 20 against BYU, passing Titus Young (3,063 yards). Sperbeck currently has 3,139 career receiving yards.

>> Is fifth all-time at Boise State with 191 career receptions.

>> Tied for first all-time at Boise State with Ryan Ikebe (1993-96) with 13 100-yard receiving games.

>> Leads the Mountain West in receiving yards (810) and touchdown catches (seven), and is second receptions (47) in 2016.

>> Former prep quarterback is 2-for-2 for 59 yards and two touchdowns this season. Threw a 48-yard touchdown to Jeremy McNichols at Louisiana (Sept. 3) then an 11-yard scoring toss to A.J. Richardson against Colorado State (Oct. 15). His career passing totals are 7-for-12 with four touchdowns and an interception.

>> Named All-Mountain West First Team after leading the conference in both receptions (88) and receiving yards (1,412), while tying for the lead in receiving touchdowns (eight)...ranked sixth nationally in receiving yards and 17th in the country in receptions...reception total tied the school record, while the yardage total set the Boise State standard.

>> Set a pair of Boise State single-game records last season, hauling in 20 passes for 281 yards against New Mexico on Nov. 14, 2015...totals were also the top single-game marks by an FBS receiver in 2015.

>> Named Offensive MVP of the 2014 VIZIO Fiesta Bowl, catching 12 passes for 199 yards.

CAPTAINS

Boise State's captains in 2016 are Sam McCaskill (DE), Brett Rypien (QB), Thomas Sperbeck (WR) and Ben Weaver (LB).



Sam McCaskill (DE)



Brett Rypien (QB)



Thomas Sperbeck (WR)



Ben Weaver (LB)

INDIVIDUAL NOTES

TANNER VALLEJO // SLB

>> Through seven games, is second on the team with 47 tackles despite missing Oct. 1's game against Utah State.

>> Made 14 tackles in victory over Washington State (Sept. 10), matching his career high from the VIZIO Fiesta Bowl against No. 10 Arizona.

>> Twice earned All-Mountain West honors, being named honorable mention in 2015 after earning a spot on the second team in 2014.

>> Ranked third on the team with 57 tackles (32 solo) in 2015, and tied for second with a pair of forced fumbles and tied for fourth with 8.0 tacklesfor-loss over 12 games (10 starts).

>> Blocked a punt and a field goal, earning himself Mountain West Special Teams Player of the Week, against Idaho State.
>> Named Defensive MVP of both the 2014 Sports Authority Mountain

West Football Championship and the 2014 VIZIO Fiesta Bowl.

SEAN WALE // P

>> Named Mountain West Special Teams Player of the Week (Sept. 26) after averaging 46.5 yards over six punts at Oregon State. Also had three punts of 50-plus yards, and three that landed inside the 20 in that contest. >> Ranks 15th in the country with a 45.0 yards-per-punt average, and has had 11 of his kicks land inside the opponent's 20-yard line with only one touchback over 30 punts.

BEN WEAVER // WLB

>> Through seven games, leads Boise State with 56 tackles.

>> Made 15 tackles, one shy of his career best, in Sept. 10 victory over Washington State.

>> Led the team with 68 tackles (34 solo) in 2015, and recorded 4.0 tackles-for-loss and three interceptions.

>> Started all 13 games in 2015 and, stretching back to his redshirt freshman season (2013) has appeared in 38 games with 30 starts, making a total of 219 tackles.

CEDRICK WILSON // WR

>> Has 27 catches for 500 yards and six touchdowns this season, and the former prep quarterback has completed both of his pass attempts for 84 yards and a touchdown.

>> Posted career bests in catches (nine), receiving yards (167) and touchdown catches (three) at New Mexico (Oct. 7).

>> Caught seven passes for 113 yards and a touchdown in his Boise State debut Sept. 3 at Louisiana, and added three catches for 85 yards against Washington State (Sept. 10).

>> Was an NJCAA All-American at Coffeyville Community College in 2015 after catching 66 passes for 1,045 yards and 17 touchdowns. Ranked third nationally with 116.1 receiving yards per game and fourth in touchdown receptions.

>> Finished his two-year stay at Coffeyville with 1,674 receiving yards and 27 touchdown catches.

THE FILE



BRYAN HARSIN FILE Coaching Experience

Boise State
Head Coach2014-Present
Arkansas State
Head Coach 2013
Texas
Co-OC/QBs
Boise State
OC/QBs2006-10
Tight Ends 2002-05
Offensive GA2001
Eastern Oregon
RBs/WRs

Coaching Record

YEAR	RECORD
2013	7-5
2014	12-2
2015	9-4
2016	7-0
	35-11
	2013 2014 2015

Bowl Experience
Humanitarian Bowl 2002
Fort Worth Bowl2003
Liberty Bowl 2004
MPC Computers Bowl2005
Fiesta Bowl (2007) 2006
Hawai'i Bowl
Poinsettia Bowl2008
Fiesta Bowl (2010) 2009
Maaco Bowl Las Vegas 2010
Holiday Bowl2011
Alamo Bowl 2012
GoDaddy.com Bowl 2013
Fiesta Bowl 2014
Poinsettia Bowl 2015

HEAD COACH BRYAN HARSIN

Bryan Harsin, a former Boise State quarterback, assistant coach and offensive coordinator, is in his third season as the head coach at his alma mater.

In his debut season Harsin led his alma mater back to where it rose to national prominence. Boise State went 12-2 in Harsin's inaugural season, winning its first outright Mountain West Championship, and capping the campaign with a 38-30 victory over Arizona in the 2014 VIZIO Fiesta Bowl.

The victory in the Fiesta Bowl was the third such win for the Broncos in the previous nine seasons. Harsin, serving as offensive coordinator in the first two Fiesta Bowl victories, has been a part of each of the school's three appearances in the game.

The team's victory in the 2014 Sports Authority Mountain West Football Championship marked the team's first outright league title since joining the league in 2011, and the first overall since 2009. The only alumnus to lead the Broncos as head coach in the history of Boise State, Harsin has now won a conference championship as a student-athlete, assistant coach and head coach.

In 2015, the Broncos went 9-4, climbing as high as No. 20 in both the Associated Press and USA Today Coaches Polls. The Broncos concluded the 2014 season ranked No. 16 each poll.

Boise State capped the 2015 campaign with a 55-7 victory over Northern Illinois in the San Diego County Credit Union Poinsettia Bowl, the fifthlargest margin of victory the history of bowl games.

For his efforts in 2014, Harsin was named a finalist for the Paul "Bear Bryant" National Coach of the Year Award, the Eddie Robinson National Coach of the Year Award and the Dodd Trophy, given annually by the Bobby Dodd National Coach of the Year Foundation. He was also named the nation's top first-year head coach by the Football Writers Association of America.

In addition to rejoining the national rankings - Boise State ranked 20th nationally in the final College Football Playoff Top 25 - the Broncos' offense also returned the nation's elite. Boise State concluded the 2014 season ranked ninth nationally in scoring offense (39.7) and 14th nationally in total offense (494.3). The team concluded the 2015 season ranked 15th nationally in both scoring offense (39.1) and total offense (501.5). The Broncos also concluded the 2015 season ranked 16th nationally in passing offense (310.2). For his efforts, Rypien was named first-team All-Mountain West, in addition to garnering MW Freshman of the Year honors.

Harsin was named head coach, Dec. 11, 2013. A graduate of Capital High School in Boise, he played quarterback for the Broncos from 1995-99.

Harsin and his wife Kes have two daughters, Devyn Lynn and Dayn Mykena, and a son, Davis.

ONCE A BRONCO...

The Boise State coaching staff boasts a combined <u>96 years</u> of previous experience with the Broncos, including 46 years in the program as student-athletes and 50 years as assistant coaches. The staff also features five alumni (Harsin, Avalos, Franklin, Huff, Marks), which is the second-most among all FBS coaching staffs (Air Force has seven alumni on its coaching staff). A complete breakdown can be found below:

COACH	YRS/S-A	YRS/C
Bryan Harsin	5	12
Junior Adams		2
Andy Avalos	5	4
Steve Caldwell		2
Gabe Franklin	5	
Scott Huff	5	10
Lee Marks	5	1
Kent Riddle		7

GRADUATE ASSISTANTS

D.J. Harper	6	
Nate Potter	5	1
Tommy Smith	5	1

STRENGHTH/CONDITIONING

Jeff Pitman 5 10

TOTAL 46 50

Additionally, four members of the staff are currently coaching the position in which they played during their collegiate careers, including Andy Avalos (linebackers), Gabe Franklin (safeties), Scott Huff (offensive line) and Lee Marks (running backs).

ASSISTANT COACHES



KENT RIDDLE

ASSOC HC / TEs / ST COORD



JUNIOR ADAMS

PASSING GAME COORD / WRs



STEVE CALDWELL

ASST HC / DL



ASHLEY AMBROSE

DBs



ZAK HILL

CO-OFF COORD / QBs



GABE FRANKLIN

SAFETIES



SCOTT HUFF

CO-OFF COORD / OL



LEE MARKS

RBs



ANDY AVALOS

DEF COORD / LBs

GAMES AGAINST THE POWER FIVE

The Broncos are 14-5 against schools from conferences that comprise the Resource Five since the start of the 2006 season, including a current streak of five-straight wins: Arizona in the VIZIO Fiesta Bowl (Dec. 31, 2014; 38-30), Washington (16-13; Sept. 4, 2015), Virginia (56-14; Sept. 25, 2015), Washington State (31-28; Sept. 10, 2016) and Oregon State (38-24; Sept. 24, 2016). Also included was a streak of six-consecutive victories, which was snapped in the 2012 season opener against Michigan State.

Since notching its first such victory, a 34-16 win over lowa State in the 2002 Humanitarian Bowl, the Broncos have gone 16-9. Boise State is 16-21 all-time in such games.

SEASON	OPPONENT	LOC	W/	L SCORE
1986	Oregon State	Α	L	3-34
1989	Oregon State	Н	L	30-37
1996	Arizona State	Α	L	7-56
1997	Wisconsin	Α	L	24-28
1997	Washington State	Α	L	0-58
1998	Washington State	Н	L	21-33
1999	UCLA	Α	L	7-38
2000	Arkansas	Α	L	31-38
2000	Washington State	Α	L	35-42
2001	South Carolina	Α	L	13-32
2001	Washington State	Н	L	20-41
2002	Arkansas	Α	L	14-41
2002	Iowa State	Н	W	34-16
2003	Oregon State	Α	L	24-26
2004	Oregon State	Н	W	53-34
2005	Georgia	Α	L	13-48
2005	Oregon State	Α	L	27-30
2005	Boston College	Н	L	21-27
2006	Oregon State	Н	W	42-14
	Oklahoma	Ν		43-42 (OT)
2007	Washington	Α	L	10-24
2008	Oregon	Α	W	37-32
2009	Oregon	Н	W	19-8
2010	Virginia Tech	Ν	W	33-30
2010	Oregon State	Н	W	37-24
2011	Georgia	Ν	W	35-21
2011	Arizona State	Ν	W	56-24
2012	Michigan State	Α	L	13-17
2012	Washington	Ν	W	28-26
2013	Washington	Α	L	6-38
2013	Oregon State	Ν	L	23-38
2014	Ole Miss	N	L	13-35
2014	Arizona	N	W	38-30
2015	Washington	H	W	16-13
2015	Virginia	A	W	56-14
2016	Washington State	Н	W	31-28
2016	Oregon State	А	W	38-24

POWER FIVE COMPARISON

BOWL GAMES: Boise State has appeared in a bowl game in each of the last 14 seasons, tied for the sixthlongest streak in the country. The nation's longest streaks can be found below:

Florida State	34
Virginia Tech	23
Georgia	19
Oklahoma	17
LSU	16
Boise State	14
Wisconsin	14
Alabama	12
BYU	11
Clemson	11
Oregon	11
	Virginia Tech Georgia Oklahoma LSU Boise State Wisconsin Alabama BYU Clemson

Additionally, the Broncos' three wins in BCS/New Year's Six games puts Boise State in elite company. Only 13 schools can boast such a resume: Ohio State has nine; USC has six; Alabama and Florida have five; LSU, Oklahoma and Oregon have four; Boise State, Florida State, Miami, Stanford, Texas and West Virginia each have three.

NATIONAL RANKINGS: The Broncos' 15-straight seasons appearing in the Associated Press Poll ranks tied for eighth nationally with USC. The nation's longest streaks can be found below:

1.	Ohio State	49
2.	Florida State	
3.	Georgia	20
	Wisconsin	
5.	Oregon	19
6.	Oklahoma	
7.	LSU	17
8.	Boise State	15
	USC	15
10.	TCU	12

DRAFT PICKS: Boise State has produced 24 NFL Draft selections over the last 10 years, a total that is higher than more than 40 percent of the Power Five. The Broncos' total selections are more than 26 schools in the Power Five.

NATIONAL STATISTICAL COMPARISON

STATISTIC	BOISE STATE	MW	FBS	WYOMING	MW	FBS
Rushing Offense	161.0	10	80	226.6	5	26
Passing Offense (YPG)	320.6	1	15	191.9	8	102
Total Offense	481.6	2	29	418.4	5	58
Scoring Offense	34.3	3	38	34.4	2	37
Rushing Defense	141.3	4	42	139.4	3	39
Pass Efficiency Defense	117.57	2	36	135.96	6	80
Total Defense	364.0	4	40	438.9	9	95
Scoring Defense	20.4	2	24	30.3	7	83
Net Punting	41.43	1	14	37.19	7	79
Punt Returns	2.50	10	117	8.13	4	59
Kickoff Returns	20.50	7	76	20.24	9	84
Turnover Margin	-1.14	12	120	0.57	2	31
Pass Defense (YPG)	222.7	7	60	299.4	12	123
Passing Efficiency	167.80	1	8	142.14	4	43
Sacks	3.57	1	4	2.14	6	64
Tackles for Loss	8.1	1	10	5.7	7	75
Sacks Allowed	1.29	2	19	1.86	7	47
3rd Down Conv. Off %	.506	1	7	.394	9	69
3rd Down Conv. Def %	.333	2	27	.438	8	97
Red Zone Offense %	.875	8	45	.929	2	12
Red Zone Defense %	.833	3	59	.762	2	34

BOISE STATE INDIVIDUAL

CATEGORY INDIVIDUAL STAT CONF NATL **RUSH YDS** J. McNichols 130.7 3 5 **PASS EFF** B. Rypien 159.8 11 **TOTAL OFF** B. Rypien 293.7 27 REC T. Sperbeck 6.7 19 **REC YDS** T. Sperbeck 115.7 11 1 C. Wilson 64 71.4 **INTs PUNTING** S. Wale 45.0 3 15 **PUNT RET** A. Butler 7 68 1.4 **KO RET FGs** T. Rausa 0.43 12 119 **SCORING** J. McNichols 13.7 1 PTS RESP FOR J. McNichols 13.7 1 43 **ALL-PURPOSE** J. McNichols 191.29 2 4 SACKS D. Moa 0.93 2 16 S. McCaskill 5 0.71 48 **TACKLES** 75 B. Weaver 8.0 10 **TFLs** S. McCaskill 1.5 14

WYOMING INDIVIDUAL

CATEGORY	INDIVIDUAL	STAT	CONF	NATL
RUSH YDS	B. Hill	144.3	2	2
PASS EFF	J. Allen	141.0	4	46
TOTAL OFF	J. Allen	231.0	3	61
REC	T. Gentry	5.4	3	42
REC YDS	T. Gentry	87.4	3	23
INTs	M. Epps	0.4	2	23
	A. Hull	0.4	2	23
PUNTING	E. Wood	39.2	9	90
PUNT RET	A. Conway	8.1	3	41
KO RET	D.J. May	24.4	2	43
FGs	C. Rothe	0.86	8	77
SCORING	B. Hill	9.4	3	19
PTS RESP FOR	J. Allen	13.7	1	43
ALL-PURPOSE	B. Hill	147.57	3	15
SACKS	C. Granderson	0.67	6	60
TACKLES	A. Wingard	10.7	1	8
TFLs				


STARTERS/PARTICIPATION

STAR	TING LINEUPS: C	OFFENSE										
DATE	OPPONENT	LT	LG	С	RG	RT	TE	WR/TE	WR/TE	WR	QB	RB
9/3	@ LOUISIANA	Lewis	Averill	Hampton	Baggett	Yakoo	Blakley	Dhaenens	Knight	Sperbeck	Rypien	McNichols
9/10	WASH ST	Lewis	Averill	Hampton	Baggett	Yakoo	Blakley	Dhaenens	Pistone	Sperbeck	Rypien	McNichols
9/24	@ OREGON ST	Lewis	Averill	Hampton	Baggett	Yakoo	Knight	Dhaenens	Anderson	Sperbeck	Rypien	McNichols
10/1	UTAH ST *	Lewis	Averill	Baggett	Yakoo	Molchon	Blakley	Dhaenens	Wilson	Sperbeck	Rypien	McNichols
10/7	@ NEW MEXICO *	Lewis	Averill	Baggett	Yakoo	Molchon	Roh	Anderson	Wilson	Sperbeck	• •	McNichols
10/15	COLO ST *	Lewis	Averill	Hampton	Baggett	Yakoo	Roh	Shaenens	Knight	Sperbeck		McNichols
10/20	BYU	Lewis	Averill	Hampton	Baggett	Molchon	Dhaenens	Knight	Anderson	Sperbeck	Rypien	McNichols
10/29	@ WYOMING *											
11/4	SAN JOSE ST *											
11/12 11/18	@ HAWAI'I * UNLV *											
11/25	@ AIR FORCE *											
11/23	@ AIR FORCE											
STAR	TING LINEUPS: D	DEFENSE										
Date	Opponent	DE	NT	DT	STUD	WLB	MLB	SLB	СВ	S	S	CB
9/3	@ LOUISIANA	McCaskill	Moa	Hoyte	Frazier	Weaver	Martarano	Vallejo	Moxey	Tyler	Hartsfield	Horton
9/10	WASH ST	McCaskill	Moa	Hoyte	Frazier	Weaver	Lee	Vallejo	Moxey	James	Hartsfield	Horton
9/24	@ OREGON ST	McCaskill	Moa	Hoyte	Frazier	Weaver	Lee	Vallejo	Moxey	James	Hartsfield	
10/1	UTAH ST *	McCaskill	Moa	Hoyte	Frazier	Weaver	Lee	Whitlock	Moxey	James	Hartsfield	
10/7	@ NEW MEXICO *	McCaskill	Moa	Hoyte	Frazier	Weaver	Lee	Vallejo	Ford	James	Hartsfield	
10/15	COLO ST *	McCaskill	Moa	Hoyte	Frazier	Weaver	Lee	Vallejo	Moxey	James	Hartsfield	
10/20	BYU	McCaskill	Moa	Hoyte	D. Miles	Weaver	Lee	Vallejo	Moxey	James	Hartsfield	Horton
10/29	@ WYOMING *											
11/4	SAN JOSE ST *											
11/12 11/18	@ HAWAI'I * UNLV *											
11/25	@ AIR FORCE *											
11/23	W AIR I ORCL											

PARTICIPATION (GAMES PLAYED-STARTS)

Will Adams		Matt Cota		Chase Hatada		Joe Martarano		Jonathan Moxe	y	Jake Roh		Tanner Vallejo	
2016	7-0	2014	1-0	2016	5-0	2014	14-1	2013	13-1	2014	14-11	2013	11-6
TOTAL	7-0	2015	1-0	TOTAL	5-0	2015	13-4	2014	14-12	2015	13-8	2014	14-14
Chaz Anderson		2016	7-0	Will Heffner		2016	4-1	2015	13-13	2016	5-2	2015	10-10
2013	10-0	TOTAL	9-0	2016	3-0	TOTAL	31-6	2016	7-6	TOTAL	32-21	2016	6-6
2014	14-4	Austin Cottrell		TOTAL	3-0	Alexander		TOTAL	47-32	Brett Rypien		TOTAL	41-36
2015	13-11	2015	10-0	Tyler Horton		Mattison		Kekoa Nawahir		2015	11-10	Leighton Vand	
2016	7-2	2016	7-0	2015	12-2	2016	7-0	2016	7-0	2016	7-7	2015	12-0
TOTAL	44-17	TOTAL	17-0	2016	7-7	TOTAL	7-0	TOTAL	7-0	TOTAL	18-17	2016	4-0
Daniel Auelua		Devan Demas		TOTAL	19-9	Sam McCaskill		Bubba Ogbebo		Skyler Seibold		TOTAL	16-0
2016	7-0	2013	7-0	Elliot Hoyte		2013	11-0	2016	4-0	2015	13-0	Sean Wale	
TOTAL	7-0	2014	14-0	2013	4-0	2014	14-13	TOTAL	4-0	2016	5-0	2013	10-0
Travis Averill		2015	13-0	2014	14-0	2015	13-0	Gabe Perez		TOTAL	18-0	2014	14-0
2013	9-3	2016	6-0	2015	13-1	2016	7-7	2013	12-0	Paul Semons		2015	13-0
2014	14-14	TOTAL	40-0	2016	7-7	TOTAL	45-20	2014	14-0	2015	1-0	2016	7-0
2015	11-11	Alec Dhaenens		TOTAL	39-8	David McKinzie		2015	0-0	2016	0-0	TOTAL	44-0
2016	7-7	2014	14-2	Chanceller Jam		2015	1-0	2016	5-0	TOTAL	1-0	Ben Weaver	
TOTAL	41-35	2015	13-0	2014	10-3	2016	0-0	TOTAL	31-0	Austin Silsby		2013	12-6
Steven Bagget		2016	7-6	2015	13-9	TOTAL	1-0	DeAndre Pierc		2014	1-0	2014	13-11
2013	6-2	TOTAL	34-8	2016	6-6	Jeremy		2016	7-0	2015	2-0	2015	13-13
2014	13-13	Emmanuel Fesil		TOTAL	29-18	McNichols		TOTAL	7-0	2016	4-0	2016	7-7
2015	13-13	2016	2-0	Jake Knight		2014	9-0	Matt Pistone		TOTAL	7-0	TOTAL	45-37
2016	7-7	TOTAL	2-0	2016	7-4	2015	12-12	2016	4-1	Thomas		Blake Whitlock	
TOTAL	39-35	Raymond Ford		TOTAL	7-4	2016	7-7	TOTAL	4-1	Sperbeck		2016	7-1
Brock Barr		2015	12-1	Garrett Larson		TOTAL	28-19	Taylor Pope		2013	8-0	TOTAL	7-1
2016	7-0	2016	7-1	2016	2-0	Durrant Miles		2013	1-0	2014	14-8	Sam Whitney	
TOTAL	7-0	TOTAL	19-2	TOTAL	2-0	2015	10-0	2014	11-0	2015	13-13	2016	4-0
Chase Blakley		Jabril Frazier		Darren Lee		2016	7-1	2015	13-0	2016	7-7	TOTAL	4-0
2016	7-3	2015	11-0	2013	13-0	TOTAL	17-1	2016	7-0	TOTAL	42-28	Cedrick Wilson	
TOTAL	7-3	2016	7-6	2014	14-0	Kameron Miles		TOTAL	32-0	Tommy Stuart		2016	7-2
Kellen Buhr		TOTAL	18-6	2015	13-0	2015	12-6	Andres		2015	8-0	TOTAL	7-2
2013	2-0	Mason Hamptor		2016	7-6	2016	5-0	Preciado		2016	2-0	Ryan Wolpin	
2014	12-0	2014	14-0	TOTAL	47-6	TOTAL	17-6	2015	4-0	TOTAL	10-0	2015	13-0
2015	13-0	2015	13-0	Archie Lewis		David Moa		2016	1-0	Dylan Sumner-		2016	7-0
2016	7-0	2016	5-5	2014	11-5	2015	6-0	TOTAL	5-0	Gardner		TOTAL	20-0
TOTAL	34-0	TOTAL	32-5	2015	13-8	2016	7-7	Tyler Rausa		2014	13-0	Mario Yakoo	
Akilian Butler		Reid Harrison-D		2016	7-7	TOTAL	13-7	2014	1-0	2015	4-4	2013	13-1
2015	10-0	2016	5-0	TOTAL	31-20	Sean Modster		2015	13-0	2016	2-0	2014	14-14
2016	7-0	TOTAL	5-0	Matt Locher		2015	8-0	2016	7-0	TOTAL	19-4	2015	12-12
TOTAL	17-0	Cameron		2016	2-0	2016	5-0	TOTAL	20-0	Andrew Tercek		2016	6-6
Garrett		Hartsfield		TOTAL	2-0	TOTAL	13-0	A.J. Richardson		2014	2-0	TOTAL	45-33
Collingham		2014	14-0	Sonatane Lui		John Molchon		2015	13-0	2015	6-0	Cory Young	
2016	7-0	2015	12-0	2016	7-0	2016	5-3	2016	7-0	2016	6-0	2015	9-0
TOTAL	7-0	2016	7-7	TOTAL	7-0	TOTAL	5-3	TOTAL	20-0	TOTAL	14-0	2016	0-0
		TOTAL	33-7	Tyson Maeva						Evan Tyler		TOTAL	9-0
				2016	6-0					2016	3-1		
				TOTAL	6-0					TOTAL	3-1		

ALBERTSONS STADIUM / THE BLUE



Albertsons Stadium - and Lyle Smith Field - is the home of Boise State football and the annual Famous Idaho Potato Bowl.

Smith is the undisputed father of Bronco football, who from 1946-67 built one of the top junior college programs in the country. When he retired from his head coaching position to become the athletic director, Smith had a record of 156-25-6 (.850).

Completed during the summer of 1970 at a cost of \$2.2 million, what was originally known as Bronco Stadium had a seating capacity of 14,500. Since that time the stadium has expanded four times to its current capacity of 36,387.

Boise State established a first in 1986 by installing the first blue AstroTurf in the country. The second blue AstroTurf field was installed in 1995, with the third going in prior to the 2002 season. The first Blue FieldTurf surface was installed in 2008. A second Blue FieldTurf field was installed prior to the 2010 season, making a total of five different blue fields at the stadium.

Boise State's was the first collegiate stadium to have the entire field produced in a special color.



Since 1986, Boise State is a combined 169-36 on The Blue, a winning percentage of .824. And since 2000, Boise State has gone 100-6 at home (.943), the highest winning percentage in the country during that time.

Overall, since the construction of Albertsons Stadium in 1970, Boise State is 252-53 (.826), the highest winning percentage of any stadium in the country built before 1980.

NON-SATURDAY GAMES

DATE	OPPONENT	DAY	W/L	SCORE
10/19/01	@ (8) Fresno State	FRI	W	35-30
10/18/02	Fresno State	FRI	W	67-21
12/31/02	vs. Iowa State*	TUE	W	<u>34-16</u>
10/30/03	@ BYU	THUR	W	50-21
11/21/03	@ Fresno State	FRI	W	31-17
12/23/03	vs. (19) TCU*	TUE	W	<u>34-31</u>
09/10/04	Oregon State	FRI	W	53-34
09/24/04	BYU	FRI	W	28-27
10/29/04	Hawaii	FRI	W	69-3
12/31/04	vs. Louisville*	FRI	Ĭ	40-44
09/21/05	Bowling Green	WED	W	48-20
11/10/05	@ Fresno State	THUR	L	7-27
12/28/05	vs. Boston College*	WED	L	21-27
08/31/06	Sacramento State	THUR	W	45-0
09/07/06	Oregon State	THUR	W	42-14
10/15/06	 New Mexico State	SUN	W	40-28
	_	WED	W	45-21
11/01/06	Fresno State			
01/01/07	vs. (7) Oklahoma*	MON	W	43-42
00/71/07	\\\\\\\\\\\\\\\\\\\\\\\\\\\\\\\\\\\\\\		\ A /	(OT)
08/31/07	Weber State	FRI	W	56-7
09/27/07	Southern Miss	THUR	W	38-16
10/07/07	New Mexico State	SUN	W	58-0
10/14/07	Nevada	SUN	W	69-67
				(4 OT)
10/26/07	@ Fresno State	FRI	W	34-21
11/23/07	@ (13) Hawaii	FRI	L	27-39
12/23/07	vs. East Carolina*	FRI	<u>L</u>	38-41
10/01/08	Louisiana Tech	WED	W	38-3
10/17/08	Hawaii	FRI	W	27-7
10/24/08	@ San Jose State	FRI	W	33-16
11/28/08	Fresno State	FRI	W	61-10
12/23/08	vs. (11) TCU*	TUE	L	16-17
09/03/09	(16) Oregon	THUR	W	19-8
09/18/09	@ Fresno State	FRI	W	51-34
10/14/09	@ Tulsa	WED	W	28-21
11/06/09	@ Louisiana Tech	FRI	W	45-35
11/20/09	@ Utah State	FRI	W	52-21
11/27/09	Nevada	FRI	W	44-33
01/04/10	(4) TCU*	MON	W	17-10
09/06/10	vs. (10) Virginia Tech	MON	W	33-30
09/26/10	Louisiana Tech	TUE	W	49-20
11/12/10	@ Idaho	FRI	W	52-14
11/19/10	Fresno State	FRI	W	51-0
11/26/10	@ (19) Nevada	FRI	L	31-34
, -,	<u> </u>	-	-	(OT)
12/22/10	vs. (19) Utah*	WED	W	26-3

DATE	OPPONENT	DAY	W/L	SCORE
09/16/11	@ Toledo	FRI	W	40-15
10/07/11	@ Fresno State	FRI	W	57-7
12/22/11	vs. Arizona State*	THUR	W	56-24
08/31/12	@ Michigan State	FRI	L	13-17
09/20/12	BYU	THUR	W	7-6
09/13/13	Air Force	FRI	W	42-20
09/20/13	@ Fresno State	FRI	L	40-41
10/25/13	@ BYU	FRI	L	20-37
12/24/13	vs. Oregon State *	TUE	L	23-38
08/28/14	vs. Ole Miss	THUR	L	13-35
10/17/14	Fresno State	FRI	W	37-27
10/24/14	BYU	FRI	W	55-30
12/31/14	Arizona *	WED	W	38-30
09/04/15	Washington	FRI	W	16-13
09/18/15	Idaho State	FRI	W	52-0
09/25/15	@ Virginia	FRI	W	56-14
10/16/15	@ Utah State	FRI	L	26-52
11/20/15	Air Force	FRI	L	30-37
11/27/15	@ San Jose State	FRI	W	40-23
12/23/15	vs. Northern Illinois *	WED	W	55-7
10/07/16	@ New Mexico *	FRI	W	49-21
10/20/16	BYU	THUR	W	28-27
11/04/16	San Jose State *	FRI		
11/18/16	UNLV *	FRI		
11/25/16	@ Air Force *	FRI		

^{*} Bowl Game

Broken Down by Day of the Week:

DAY	REGULAR SEASON	BOWL
Monday	1-0	2-0
Tuesday	1-0	2-2
Wednesday	4-0	3-1
Thursday	7-2	1-0
Friday	27-7	0-2
Sunday	3-0	
TOTAL	43-9	8-5

ALL-TIME RECORD: 51-14

THE LAST TIME (INDIVIDUAL)

TOTAL OFFENSE	Passes Had Intercepted	Longest Run From Scrimmage
Yards	5+ Mike Virden (6)	80+ Jeremy McNichols (80)
500+	Oct. 28, 1989; Montana	Oct. 15, 2016; Colorado State 70+ Jeremy McNichols (80)
400+ Brett Rypien (427)	4+	Oct. 15, 2016; Colorado State
Oct. 20, 2016; BYU	3+ Brett Rypien (3)	60+Jeremy McNichols (80)
300+ Brett Rypien (427)	Sept. 10, 2016; Washington State	Oct. 15, 2016; Colorado State
Oct. 20, 2016; BYU		50+Jeremy McNichols (80)
,	RUSHING	Oct. 15, 2016; Colorado State
PASSING	Yards	40+ Jeremy McNichols (80)
Yards	250+Eron Hurley (254)	Oct. 15, 2016; Colorado State
500+ Brett Rypien (503)	Nov. 21, 1998; Idaho	
	200+Jeremy McNichols (217)	RECEIVING
400+ Brett Rypien (442) Oct. 20, 2016; BYU	Oct. 15, 2016; Colorado State 150+ Jeremy McNichols (217)	Receptions 15+ Thomas Sperbeck (20)
300+ Brett Rypien (442)	Oct. 15, 2016; Colorado State	
Oct. 20, 2016; BYU	100+ Jeremy McNichols (140)	10+ Thomas Sperbck (20)
	Oct. 20, 2016; BYU	Nov. 14, 2015; New Mexico
300+ Passing at Halftime		8+ Thomas Sperbeck (9), Cedrick
Brett Rypien (317; 16-24)	100-Yards by Halftime	Wilson (9) Oct. 7, 2016; New Mexico
Oct. 20, 2016; BYU	Jeremy McNichols (146)	5+ Thomas Sperbeck (9), Jeremy
	Sept. 24, 2016; Oregon State	McNichols (5)
Attempts	M. H. I. Bl	Oct. 20, 2016; BYU
60+	Multiple Players with 100+	10 Receptions at Halftime
50+ Brett Rypien (74)	Jay Ajayi (161) / Grant Hedrick (131) Nov. 8, 2014; New Mexico	Shane Williams-Rhodes (10)
	Nov. 0, 2014, New Mexico	Nov. 16, 2013; Wyoming
40+ Brett Rypien (48)	Attempts	g
Nov. 20, 2015; Air Force	35+ Jeremy McNichols (40)	Yards
30+ Brett Rypien (39)	Oct. 15, 2016; Colorado State	250+Thomas Sperbeck (281)
Oct. 20, 2016; BYU	30+ Jeremy McNichols (30)	Nov. 14, 2015; New Mexico
	Oct. 20, 2016; BYU	200+Thomas Sperbeck (281)
Completions On Proft Dynion (40)	25+ Jeremy McNichols (30) Oct. 20, 2016; BYU	
40+Brett Rypien (40)Nov. 14, 2015; New Mexico	20+ Jeremy McNichols (30)	150+ .Thomas Sperbeck (198), Cedrick Wilson (167)
30+	Oct. 20, 2016; BYU	Oct. 7, 2016; New Mexico
	, 200. 20, 200.	100+ . Thomas Sperbeck (109), Jeremy
20+ Brett Rypien (25)	Yards Per Carry (Min. 10 Attempts)	McNichols (109)
Oct. 20, 2016; BYU	10.0+D.J. Harper (10.7)	Oct. 20, 2016; BYU
	Nov. 17, 2012; Colorado State	
Pass Percentage (Min. 15 Attempts)	8.0+ Jeremy McNichols (9.6)	100+ Receiving at Halftime
.800+ Grant Hedrick (.839/26-31)	Nov. 27, 2015; San Jose State	Thomas Sperbeck (198; 9 receptions),
Oct. 4, 2014; Nevada	6.0+ Jeremy McNichols (7.4)	Cedrick Wilson (155; 8 receptions)
.700+ Brett Rypien (.750/21-28) Oct. 7, 2016; New Mexico	Sept. 24, 2016; Oregon State	Oct. 7, 2016; New Mexico
.600+ Brett Rypien (.641/25-39)	Touchdowns	Multiple Receivers w/ 10-plus Rec
Oct. 20, 2016; BYU	5+	Shane Williams-Rhodes (14) /
,	Nov. 29, 2014; Utah State	Jay Ajayi (12)
Touchdown Passes	4+	Aug. 28, 2014; Ole Miss
6+ Jim McMillan (6)	Nov. 29, 2014; Utah State	
Nov. 16, 1974; Montana	3+ Jeremy McNichols (3)	Multiple 100-yard Receivers
5+ Brett Rypien (5)	Sept. 24, 2016; Oregon State	Thomas Sperbeck (109) / Jeremy
Oct. 7, 2016; New Mexico 4+Brett Rypien (5)		McNichols (109)
Oct. 7, 2016; New Mexico		
3+ Brett Rypien (3)		Yards Per Catch (Min. Five Rec.)
Oct. 20, 2016; BYU		40.0+ Al Marshall (40.8/5-204)
·		Nov. 4, 1972; Portland State
		30.0+ . Thomas Sperbeck (35.6/5-178)
		Oct. 10, 2015; Colorado State
		20.0+ . Jeremy McNichols (21.8/5-109)
		Oct. 20, 2016; BYU

THE LAST TIME (INDIVIDUAL)

Touchdowns	Total Tackles	
4+	25+ Scott Russell (28)	Punt Return Yardage
Nov. 14, 2009; Idaho	Sept. 17, 1988; Northern Arizona	150+ Quinton Jones (151)
3+ Cedrick Wilson (3)	20+	Dec. 28, 2005; Boston College
Oct. 7, 2016; New Mexico	Sept. 17, 1988; Northern Arizona	100+
2+ Cedrick Wilson (3), Thomas Sperbeck (2).Oct. 7, 2016; New Mexico	15+Ben Weaver (15) Sept. 10, 2016; Washington State	Nov. 12, 2010; Idaho
Spendeck (27.00t. 7, 2010, New MEXICO	10+	Longest Punt Return
Longest Reception	Ben Weaver (10)	90+Kyle Wilson (90)
90+Lawrence Bady (98)	Oct. 20, 2016; BYU	Nov. 28, 2008; Fresno State
Oct. 18, 2003; SMU		80+Kyle Wilson (90)
80+ Thomas Sperbeck (82)	Solo Tackles	Nov. 28, 2008; Fresno State
Oct. 10, 2015; Colorado State	10+ Tanner Vallejo (10)	70+
70+ Jeremy McNichols (76) Oct. 20, 2016; BYU	Sept. 10, 2016; Washington State	Nov. 22, 2014; Wyoming 60+ Donte Deayon (75)
60+ Jeremy McNichols (76)	Sacks	
Oct. 20, 2016; BYU	4+ Chris Wing (4.0)	50+Donte Deayon (75)
50+Jeremy McNichols (76), Sean	Sept. 7, 1996; Portland State	Nov. 22, 2014; Wyoming
Modster (56) Oct. 20, 2016; BYU	3+ Kamalei Correa (3.0)	
MICC		Punt Return for a TD
MISC.	2+ David Moa (2.5)	
100+ Yard Rush/Receiving Jeremy McNichols	Sept. 24, 2016; Oregon State	Nov. 22, 2014; Wyoming
Jeremy McNichols	Tackles For Loss	Punts
Oct. 20, 2016; BYU	4+ Shea McClellin (4.0)	10+ Danny Weeks (11)
2 22 23, 2 2 2	Sept. 6, 2010; Virginia Tech	Oct. 26, 1991; Nevada
Threw and Caught a TD Pass	3+ Tanner Vallejo (3.0)	8+ Sean Wale (8)
Thomas Sperbeck	Dec. 6, 2014; Fresno State	Sept. 12, 2015; BYU
(11-yd passes,/12-yd catch)	CDECIAL TEAMS	6+ Sean Wale (7)
Oct. 15, 2016; Colorado State	SPECIAL TEAMS Kickoff Returns	Oct. 1, 2016; Utah State
Fumble Recovered for a TD	7+ Jeremy McNichols (7)	Punt Average (Min. Five Punts)
Darren Lee (19-yard recovery)		50.0+ Trevor Harman (53.2/5-266)
Sept. 24, 2016; Oregon State	6+ Jeremy McNichols (7)	Nov. 12, 2010; Idaho
	Nov. 15, 2014; San Diego State	48.0+ Sean Wale (49.5/8-396)
Multiple Players Threw for TDs	5+ Jeremy McNichols (7)	Dec. 31, 2014; Arizona
4+	Nov. 15, 2014; San Diego State	46.0+ Sean Wale (46.5/6-279)
	Longast Kickoff Poturn	Sept. 24, 2016; Oregon State
	Longest Kickoff Return 90+ Bryan Douglas (100)	Field Goals
3+ Kellen Moore (2) /	Nov. 23, 2013; San Diego State	5+ Roberto Moran (5)
Tanyon Bissell (1) /	80+ Bryan Douglas (100)	Nov. 2, 1985; Idaho State
Mike Coughlin (1) / Vinny Perretta (1)	Nov. 23, 2013; San Diego State	4+ Tyler Rausa (4)
Nov. 8, 2008; Utah State	70+ Bryan Douglas (76)	Sept. 25, 2015; Virginia
2+ Brett Rypien (1) /	Nov. 30, 2013; New Mexico	3+
	60+ Bryan Douglas (76) Nov. 30, 2013; New Mexico	Nov. 20, 2015; Air Force
Oct. 15, 2016; Colorado State	50+ Nov. 30, 2013; New Mexico	Long Field Goals
DEFENSE		55+ Roberto Moran (56)
Interceptions		
4+ Steve Forrey (4)	Kickoff Return for a TD	50+Tyler Rausa (51)
1968; Idaho State	Bryan Douglas (100)	Sept. 25, 2015; Virginia
3+ Brandyn Thompson (3)	Nov. 23, 2013; San Diego State	45+ Tyler Rausa (45, 2x)
Oct. 17, 2008; Hawai'i	Punt Return	Nov. 20, 2015; Air Force
2+ Donte Deayon (2)	9+ Rick Woods (9)	Points After Touchdown
Sept. 12, 2015, BYU	Oct. 20, 1979; Idaho State	10+ Anthony Montgomery (10)
Interception Return for a TD	7+	
	Dec. 28, 2005; Boston College	9+ Dan Goodale (9)
Sept. 10, 2016; Washington State	6+ Kyle Wilson (6)	Sept. 7, 2013; UT Martin
	Nov. 21, 2008; Nevada	8+ Dan Goodale (8)
26		7+
26		, 2010, New Mexico

THE LAST TIME (TEAM)


OFFENCE TEAM		
OFFENSE - TEAM Yards of Total Offense	Rushing Touchdowns	Most Total Yards Allowed
700+UNLV (705)	8+ San Jose State (8)	600+ Air Force (607)
Oct. 31, 2015	Nov. 13, 2004	
600+ Northern Illinois (654)	7+	500+ Washington State (520)
Dec. 23, 2015	Aug. 30, 2007	Sept. 10, 2016
500+ BYU (571)	6+	400+
Oct. 20, 2016; BYU	5+ Idaho State (6)	
Fewest Yards of Total Offense	Sept. 18, 2015	Fewest Passing Yards Allowed
100 Fresno State (69)	•	0 Northern Arizona (-4)
Sept. 17, 1977	Points Scored	Oct. 25, 1975
200	70+ Idaho (70) Nov. 19, 2005	50 New Mexico (39) Oct. 7, 2016
Oct. 12, 1991 300	60+	100
	Nov. 22, 2014	Oct. 7, 2016
,	50+ Northern Illinois (55)	
Passing Yards	Dec. 23, 2015	Most Passing Yards Allowed
500+ New Mexico (503)	40+New Mexico (49)	600+ Louisiana Tech (602) Oct. 3, 1998
Nov. 14, 2015 400+BYU (442)	Oct. 7, 2016	500+ New Mexico State (526)
Oct. 20, 2016; BYU	Fewest Points Scored	Oct. 15, 2006
300+	0	400+ Washington State (480)
Oct. 20, 2016; BYU	Sept. 27, 1997	Sept. 10, 2016
	7	Fewest Rushing Yards Allowed
Fewest Passing Yards 50Northern Arizona (49)	14Air Force (14)	0Northern Illinois (-5)
	Sept. 27, 2014	Dec. 23, 2015
100 North Texas (78)	Control Bifferential Ava	50 Washington State (40)
Oct. 18, 1997	Scoring Differential (+) 50+	Sept. 10, 2016 100Utah State (71)
150 Fresno State (120)	Oct. 3, 2015	Oct. 1, 2016
Oct. 13, 2012	40+ Northern Illinois (55-7; +48)	
Passing Touchdowns	Nov. 23, 2015	Most Rushing Yards Allowed
6+	30+Louisiana (45-10; +35) Sept. 3, 2016	400+ New Mexico (505) Nov. 8, 2014
	20+ New Mexico (49-21; +28)	300+New Mexico (382)
5+ New Mexico (5) Oct. 7, 2016	Oct. 7, 2016	Oct. 7, 2016
4+ New Mexico (5)		200+New Mexico (382)
Oct. 7, 2016	DEFENSE - TEAM	Oct. 7, 2016
B. H. W. H.	Fumbles Recovered 6+ Northeastern Louisiana (6)	Fewest Points Allowed
Rushing Yards 500+ Montana (531)	Nov. 15, 1986	0 Hawai'i (0)
Oct. 27, 1973	5+ Eastern Washington (5)	Oct. 3, 2015
400+Nevada (407)	Oct. 14, 2000	3 Hawai'i (0)
Oct. 19, 2013	Interceptions	7 Northern Illinois (7)
300+	7+ Cal Poly (7)	Dec. 23, 2015
1407. 27, 2013	Nov. 17, 1979	M. 18.11.4"
Fewest Rushing Yards	6+ Northern Iowa (6)	Most Points Allowed
0 Northern Arizona (-11)		60+
Oct. 9, 1993 50 Utah State (34)	Nov. 14, 2009	50+
Oct. 16, 2015	4+ Virginia (4)	Oct. 16, 2015
100 New Mexico (65)	Sept. 25, 2015	40+
Oct. 7, 2016	Fewest Yards Allowed	Oct. 16, 2015
	50 Northern Illinois (33)	
	Dec. 23, 2015	
	100 Northern Illinois (33)	
	Dec. 23, 2015 150 Northern Illinois (33)	
	Dec. 23, 2015	

GAME ONE Boise State @ Louisiana

Sept. 3, 2016

Cajun Field • Lafayette, La. Att.: 22,661 • TV: ESPN3

LAFAYETTE, La. (AP) - Brett Rypien was 22 of 33 passing for 347 yards and two touchdowns, and Boise State cruised to a 45-10 season opening win over Louisiana Lafayette on Saturday. It was Rypien's sixth career 300-plus yard outing - with Boise State winning all six contests. Thomas Sperbeck, Cedric Wilson, and Jeremy McNichols each caught touchdown passes, adding 130, 113, and 98 yards receiving, respectively. McNichols also had two rushing touchdows and Sperbeck



threw for a TD. The Broncos scored the first 35 points, including a 48-yard trick play pass from Sperbeck to McNichols.

SCORE BY QUARTER

Boise State	14	21	3	7	45
Louisiana	0	3	0	7	10

SCORING SUMMARY

FIRST	QUART	ER				
12:49	BSU	McNichols 1-yd run (Rausa kick)	6 plays, 80 yards, TOP: 2:11			
8:51	BSU	Wilson 42-yd pass from Rypien (Rausa Kick)	5 plays, 73 yards, TOP: 1:44			
Seco	ND QUA	ARTER				
14:26	BSU	McNichols 48-yd pass from Sperbeck (Rausa kick)	4 plays, 83 yards, TOP: 1:44			
12:35	BSU	McNichols 7-yd run (Rausa kick)	2 plays, 37 yards, TOP: 0:18			
1:29	BSU	Sperbeck 35-yd pass from Rypien (Rausa kick	k) 7 plays, 72 yards, TOP: 1:14			
00:00	UL	Artigue 30-yd field goal	9 plays, 49 yards, TOP: 1:29			
THIRD	QUAR	TER				
4:39	BSU	Rausa 30-yd field goal	14 plays, 49 yards, TOP: 6:19			
Fourth Quarter						
12:53	UL	Barnes 11-yd pass from Jennings (Artigue kicl	k)15 plays, 75 yards, TOP: 6:46			
8:44	BSU	Mattison 2-yd run (Rausa kick)	12 plays, 75 yards, TOP: 4:09			

TEAM STATISTICS

	BOISE STATE	LOUISIANA
First Downs	28	18
Net Yards Rushing	158	81
Net Yards Passing	426	186
Completions-Attempts-Int.	24-35-0	21-33-0
Total Offense (plays-yards)	73-584 (8.0)	73-267 (3.7)
Fumbles: Number-Lost	1-0	2-0
Penalties: Number-Yards	7-60	10-71
Punts-Yards	2-82 (41.0)	6-271 (45.2)
Kickoff returns-Yds-TD	1-15-0 (15.0)	3-75-0 (25.0)
Punt returns-Yards-TD	2-2-0 (1.0)	0-0-0 (0.0)
Interceptions-Yds-TD	0-0-0	0-0-0
Time of Possession	29:14	30:46
Third-Down Conversions	7-of-13	7-of-18
Fourth-Down Conversions	1-of-1	0-of-2
Red-Zone Scores-Chances	4-for-4	2-for-3
Sacks By: Number-Yards	5-38	1-9

INDIVIDUAL STATISTICS

Boise State

Rushing (Rushes-Yards-TDs): Mattison (11-61-1), McNichols (9-48-2), Demas (8-29-0), Wolpin (5-24-0), Stuart (1-2-0), Sperbeck (1-1-0), Butler (1-(-1)-0), Rypien (1-(-4)-0)

Passing (Comp.-Att.-TD-Int.-Yards): Rypien (22-33-2-0-347), Sperbeck (1-1-1-0-48), Stuart (1-1-0-0-31)

Receiving (Receptions-Yards-TDs): Wilson (7-113-0), Sperbeck (6-130-1), Dhaenens (5-40-0), McNichols (3-98-1), Richardson (1-31-0), Anderson (1-9-0), Demas (1-5-0).

Interceptions: None

Sacks: McCaskill (2.0), Vander Esch (1.0), Frazier (1.0), Lui (0.5), Vallejo (0.5)

Louisiana

Rushing (Rushes-Yards-TDs): McGuire (14-46-0), Nixon (3-20-0), Jennings (16-18-0), Wright (3-10-0), Hoggins (1-1-0), Calais (2-(-1)-0).

Passing (Comp.-Att.-TD-Int.-Yards): Jennings (21-33-1-0-186).

Receiving (Receptions-Yards-TDs): McGuire (6-40-0), Bradley (3-50-0), Byrne (2-22-0), Barnes (2-20-0), Jacquet (2-17-0), Riles (2-17-0), Barnes (2-13-1), Wright (1-4-0), Hoggins (1-3-0)

Interceptions: None

Sacks: Lightfoot (0.5), Perry (0.5).

GAME TWO

Washington State @ Boise State

Sept. 10, 2016

Albertsons Stadium • Boise, Idaho Att.: 36,163 • TV: ESPN2

BOISE, Idaho (AP) - Jeremy McNichols rushed for 116 yards and two touchdowns, Tyler Horton returned his first career interception 85 yards for a touchdown and Boise State held on in the fourth quarter for a 31-28 win over Washington State on Saturday night. Brett Rypien threw for 299 yards, including a 47-yard touchdown to Thomas Sperbeck. Boise State (2-0) won its 34th straight regular season non-conference home game, knocking off the last out of conference team to win on "The Blue".



SCORE BY QUARTER

Washington State	0	7	7	14	28
Boise State	14	3	7	7	31

SCORING SUMMARY

FIRST	Quart	FR	
10:11	BSU	Horton 85-yd interception return (Rausa kick))
2:15	BSU	McNichols 1-yd run (Rausa kick)	13 plays, 88 yards, TOP: 5:22
Seco	ND QUA	ARTER	
00:42	WSU	Morrow 10-yd pass from Falk (Powell kick)	6 plays, 26 yards, TOP: 2:30
00:01	BSU	Rausa 31-yd field goal	5 plays, 59 yards, TOP: 0:41
THIRD	QUAR	TER	
8:20	BSU	Sperbeck 47-yd pass from Rypien (Rausa kick)	4 plays, 88 yards, TOP: 1:34
00:55	WSU	Martin Jr. 50-yd pass from Falk (Powell kick)	2 plays, 53 yards, TOP: 0:45
Four	TH QUA	ARTER	
14:54	BSU	McNichols 7-yd run (Rausa kick)	4 plays, 75 yards, TOP: 1:01
11:34	WSU	Morrow 14-yd pass from Falk (Powell kick)	9 plays, 75 yards, TOP: 3:20
4:17	WSU	Marks 33-yd pass from Falk (Powell kick)	1 play, 33 yards, TOP: 0:07

TEAM STATISTICS

	WASHINGTON STATE	BOISE STATE
First Downs	26	21
Net Yards Rushing	40	121
Net Yards Passing	480	299
Completions-Attempts-Int.	55-71-1	19-35-3
Total Offense (plays-yards)	91-520 (5.7)	61-420 (6.9)
Fumbles: Number-Lost	1-0	0-0
Penalties: Number-Yards	10-79	3-35
Punts-Yards	4-144 (36.0)	5-211 (42.2)
Kickoff returns-Yds-TD	3-48-0 (16.0)	2-41-0 (20.5)
Punt returns-Yards-TD	3-35-0 (11.7)	1-(-2)-0 (-2.0)
Interceptions-Yds-TD	3-45-0	1-85-1
Time of Possession	37:58	22:02
Third-Down Conversions	11-of-22	3-of-10
Fourth-Down Conversions	2-of-5	0-of-0
Red-Zone Scores-Chances	2-for-3	3-for-3
Sacks By: Number-Yards	0-0	2-11

INDIVIDUAL STATISTICS

Boise State

Rushing (Rushes-Yards-TDs): McNichols (22-116-2), Rypien (2-3-0), Mattison (1-3-0), Demas (1-(-1)-0)

Passing (Comp.-Att.-TD-Int.-Yards): Rypien (19-35-1-3-299)

Receiving (Receptions-Yards-TDs): Sperbeck (7-133-1), Anderson (4-49-0), Wilson (3-85-0), McNichols (3-25-0), Dhaenens (2-7-0)

Interceptions: Horton (1)

Sacks: Moa (1.5), Lee (0.5)

Washington State

Rushing (Rushes-Yards-TDs): Morrow (8-22-0), Williams (4-10-0), Wicks (2-9-0), Lewis (1-1-0), Falk (5-(-2)-0)

Passing (Comp.-Att.-TD-Int.-Yards): Falk (55-71-4-1-480).

Receiving (Receptions-Yards-TDs): Martin Jr. (12-158-1), Marks (10-75-1), Morrow (8-53-2), Johnson-Mack (7-30-0), Wicks (6-35-0), Cracraft (5-31-0), Lewis (3-31-0), Sweet (2-32-0), Williams (1-28-0), Thompson (1-7-0)

Interceptions: Luani (2), White (1)

Sacks: none


GAME THREE

Boise State @ Oregon State

Sept. 24, 2016

Reser Stadium • Corvallis, Ore. Att.: 42,846 • TV: FS1

CORVALLIS, Ore. (AP)-Jeremy McNichols ran for 208 yards and scored four touchdowns and Boise State is off to a 3-0 start for the first time since 2011 after a 38-24 win Saturday over Oregon State. McNichols did most of his damage in the first half, as the junior running back ran for 146 yards and touchdowns of 5, 6 and 70 yards, and caught a 6-yard scoring pass. Brett Rypien completed 19 of 36 passes for 215 yards and one touchdown for the Broncos, who won their fourth



consecutive game against a Pacific-12 opponent, and their second this season. The Broncos' offense accumulated 512 yards, but only 77 after halftime.

SCORE BY QUARTER

Boise State	14	17	0	7	38			
Oregon State	7	0	10	7	24			

SCORING SUMMARY

FIRST	Quar ⁻	TER	
12:29	BSU	McNichols 5-yd run (Rausa kick)	9 plays, 75 yards, TOP: 2:31
11:22	OSU	Nall 14-yd run (Owens kick)	3 plays, 41 yards, TOP: 0:57
5:23	BSU	McNichols 6-yd run (Rausa kick)	10 plays, 73 yards, TOP: 3:07
SECON	ND QUA	ARTER	
6:56	BSU	McNichols 6-yd pass from Rypien (Rausa	kick)11 plays, 90 yards, TOP: 4:03
2:37	BSU	McNichols 70-yd run (Rausa kick)	1 play, 70 yards, TOP: 0:33
00:00	BSU	Rausa 29-yd field goal	8 plays, 80 yards, TOP: 0:33
THIRD	QUAR	TER	
6:38	OSU	Nall 1-yd run (Owens kick)	13 plays, 82 yards, TOP: 4:55
5:14	OSU	Owens 41-yd field goal	5 plays, 29 yards, TOP: 1:23
Four	TH QUA	ARTER	
3:33	BSU	Lee 19-yd fumble recovery (Rausa kick)	
3:21	OSU	Bolden 99-yd kickoff return (Owens kick)

TEAM STATISTICS

	BOISE STATE	OREGON STATE
First Downs	27	17
Net Yards Rushing	274	96
Net Yards Passing	238	191
Completions-Attempts-Int.	20-37-0	22-34-0
Total Offense (plays-yards)	79-512 (6.5)	69-287 (4.2)
Fumbles: Number-Lost	3-2	1-1
Penalties: Number-Yards	6-55	7-50
Punts-Yards	6-279 (46.5)	8-315 (39.4)
Kickoff returns-Yds-TD	1-28-0 (28.0)	4-206-1 (51.5)
Punt returns-Yards-TD	2-(-1)-0 (-0.5)	3-29-0 (9.7)
Interceptions-Yds-TD	0-0-0	0-0-0
Time of Possession	28:01	31:59
Third-Down Conversions	8-of-15	6-of-17
Fourth-Down Conversions	0-of-0	0-of-1
Red-Zone Scores-Chances	4-for-5	2-for-2
Sacks By: Number-Yards	6-31	2-14

INDIVIDUAL STATISTICS

Boise State

Rushing (Rushes-Yards-TDs): McNichols (28-208-3), Butler (1-28-0), Mattison (3-21-0), Demas (3-18-0), Sperbeck (2-14-0)

Passing (Comp.-Att.-TD-Int.-Yards): Rypien (19-36-1-0-215)

Receiving (Receptions-Yards-TDs): Sperbeck (6-104-0), Anderson (4-45-0), McNichols (4-20-1), Dhaenens (2-32-0), Wilson (2-21-0), Knight (1-10-0), Butler (1-6-0)

Interceptions: None

Sacks: Moa (2.5), Lee (1.0), Whitlock (1.0), Frazier (1.0), McCaskill (0.5)

Oregon State

Rushing (Rushes-Yards-TDs): Nall (14-66-2), Pierce (7-46-0), Bradford (1-4-0), Lucas (1-2-0), Blount (6-1-0), Collins (2-0-0), Bolden (1-(-6)-0), Garretson (3-(-17)-0)

Passing (Comp.-Att.-TD-Int.-Yards): Blount (11-18-0-0-138), Garretson (11-16-0-0-53)

Receiving (Receptions-Yards-TDs): Collins (9-106-0), Bolden (6-43-0), Villamin (3-12-0), Nall (2-10-0), Ortiz (1-16-0), Pierce (1-4-0)

Interceptions: None

Sacks: Chappell (1.0), Ugwoegbu (1.0)

GAME FOUR

Utah State @ Boise State

Oct. 1, 2016

Albertsons Stadium • Boise, Idaho Att.: 36,602 • TV: ESPN2

BOISE, Idaho (AP) Jeremy McNichols accounted for 226 all-purpose yards, including 132 yards rushing and a 61-yard touchdown reception, to lead No. 24 Boise State to a 21-10 victory over Utah State on Saturday night. The Broncos (4-0, 1-0) led 7-3 at halftime before taking control in the second half with a pair of touchdown passes by Brett Rypien and a stout defensive performance. McNichols' 61-yard touchdown reception on a pass from Cedric Wilson gave Boise State



a 7-0 lead in the first quarter. In the fourth quarter, Boise State turned to McNichols to grind out the clock and secure the victory.

SCORE BY QUARTER

Utah State	0	3	0	7	10
Boise State	7	0	7	7	21

SCORING SUMMARY

KING.	SUMMARY	
QUART	TER	
BSU	McNichols 61-yd pass from Wilson (Rausa kid	ck)5 plays, 81 yards, TOP: 2:05
ND QUA	ARTER	
USU	Warren 28-yd field goal	12 plays, 45 yards, TOP: 3:35
QUAR	TER	
BSU	Sperbeck 5-yd pass from Rypien (Rausa kick	:)10 plays, 85 yards, TOP: 4:40
TH QUA	ARTER	
BSU	Wilson 36-yd pass from Rypien (Rausa kick)	6 plays, 40 yards, TOP: 3:30
USU	Rodriguez 30-yd pass from Myers (Warren kick)	14 plays, 75 yards, TOP: 4:22
	QUART BSU USU QUAR BSU TH QUA BSU	ND QUARTER USU Warren 28-yd field goal QUARTER BSU Sperbeck 5-yd pass from Rypien (Rausa kick) TH QUARTER BSU Wilson 36-yd pass from Rypien (Rausa kick)

TEAM STATISTICS

	UTAH STATE	BOISE STATE
First Downs	18	19
Net Yards Rushing	71	154
Net Yards Passing	287	230
Completions-Attempts-Int.	29-51-0	17-26-0
Total Offense (plays-yards)	76-358 (4.7)	66-384 (5.8)
Fumbles: Number-Lost	0-0	1-1
Penalties: Number-Yards	12-90	8-101
Punts-Yards	9-352 (39.1)	7-306 (43.7)
Kickoff returns-Yds-TD	1-5-0 (5.0)	2-46-0 (23.0)
Punt returns-Yards-TD	2-20-0 (10.0)	2-2-0 (1.0)
Interceptions-Yds-TD	0-0-0	0-0-0
Time of Possession	28:48	31:12
Third-Down Conversions	4-of-19	8-of-16
Fourth-Down Conversions	3-of-3	0-of-1
Red-Zone Scores-Chances	1-for-2	1-for-1
Sacks By: Number-Yards	1-9	4-22

INDIVIDUAL STATISTICS

Boise State

Rushing (Rushes-Yards-TDs): McNichols (30-132-0), Demas (3-11-0), Butler (1-6-0), Rypien (5-3-0), Sperbeck (1-2-0)

Passing (Comp.-Att.-TD-Int.-Yards): Rypien (15-24-2-0-163), Weaver (1-1-0-0-6), Wilson (1-1-1-0-61)

Receiving (Receptions-Yards-TDs): McNichols (6-73-1), Sperbeck (5-64-1), Wilson (2-46-1), Anderson (2-38-0), Dhaenens (1-6-0), Roh (1-3-0)

Interceptions: None Sacks: McCaskill (1.5), Moa (1.5), Frazier (1.0)

Utah State

Rushing (Rushes-Yards-TDs): Myers (12-47-0), Lindsey (8-15-0), Hunt (5-9-0) Passing (Comp.-Att.-TD-Int.-Yards): Myers (29-50-1-0-287)

Receiving (Receptions-Yards-TDs): Lewis (7-82-0), Rodriguez (6-89-1), Tarver (5-29-0), Houston (3-41-0), Roberts (3-35-0), Lindsey (3-(-2)-0), Hunt (1-7-0), Colston-Green (1-6-0)

Interceptions: None

Sacks: Rocquemore (1.0)

GAME FIVE


Boise State @ New Mexico

Oct. 7, 2016

University Stadium • Albuquerque, N.M.

Att.: 20,090 • TV: CBS SN

ALBUQUERQUE, N.M. (AP) Brett Rypien threw five touchdown passes - three to Cedrick Wilson - and No. 19 Boise State overwhelmed New Mexico 49-21 On Friday night. The Broncos (5-0, 2-0 Mountain West) scored touchdowns on seven consecutive possessions. New Mexico (2-3, 1-1) scored on its second possession, and didn't reach the end zone again until the midway through the fourth quarter. Rypien was 21 of 28 for 391 yards, and Wilson had nine catches



for 167 yards. Thomas Sperbeck, who had 20 catches for 281 yards last season against New Mexico, added nine receptions for 198 yards and two scores.

SCORE BY QUARTER

Boise State	14	28	7	0	49
New Mexico	7	0	0	14	21

SCORING SUMMARY

FIRST	Quart	ER	
6:49	BSU	Wilson 7-yd pass from Rypien (Rausa kick)	12 plays, 81 yards, TOP: 5:11
5:01	NM	Owens 62-yd run (Sanders kick)	5 plays, 75 yards, TOP: 1:48
3:37	BSU	Wilson 53-yd pass from Rypien (Rausa kick)	4 plays, 75 yards, TOP: 1:24
Seco	ND QUA	ARTER	
14:01	BSU	McNichols 9-yd run (Rausa kick)	8 plays, 52 yards, TOP: 2:35
10:44	BSU	Sperbeck 54-yd pass from Rypien (Rausa kic	k)4 plays, 94 yards, TOP: 1:09
6:17	BSU	Wilson 8-yd pass from Rypien (Rausa kick)	7 plays, 56 yards, TOP: 3:25
1:10	BSU	Sperbeck 35-yd pass from Rypien (Rausa kic	k) 6 plays, 76 yards, TOP: 1:45
THIRD	QUAR*	IFR	
7:08	BSU	McNichols 3-yd run (Rausa kick)	8 plays, 58 yards, TOP: 4:02
Four	TH QUA	RTER	
7:55	NM	Lawson 6-yd run (Sanders kick)	14 plays, 82 yards, TOP: 7:06
0:20	NM	Somoye 12-yd pass from Jordan (Sanders kick)	11 plays, 74 yards, TOP: 5:23

TEAM STATISTICS

	BOISE STATE	NEW MEXICO
First Downs	22	23
Net Yards Rushing	65	382
Net Yards Passing	391	39
Completions-Attempts-Int.	21-30-0	4-15-1
Total Offense (plays-yards)	59-456 (7.7)	76-421 (5.5)
Fumbles: Number-Lost	1-0	1-0
Penalties: Number-Yards	2-15	12-88
Punts-Yards	3-128 (42.7)	6-221 (36.8)
Kickoff returns-Yds-TD	0-0-0 (0.0)	4-64-0 (16.0)
Punt returns-Yards-TD	2-16-0 (8.0)	1-(-5)-0 (-5.0)
Interceptions-Yds-TD	1-0-0	0-0-0
Time of Possession	23:53	36:07
Third-Down Conversions	5-of-8	6-of-16
Fourth-Down Conversions	0-of-0	3-of-4
Red-Zone Scores-Chances	4-for-4	2-for-2
Sacks By: Number-Yards	3-19	0-0

INDIVIDUAL STATISTICS

Boise State

Rushing (Rushes-Yards-TDs): McNichols (21-54-2), Wolpin (3-9-0), Mattison (2-9-0), Rypien (1-1-0)

Passing (Comp.-Att.-TD-Int.-Yards): Rypien (21-28-5-0-391), Stuart (0-2-0-0-0) Receiving (Receptions-Yards-TDs): Sperbeck (9-198-2), Wilson (9-167-3), Anderson (2-15-0), Modster (1-11-0)

Interceptions: Ford (1)

Sacks: Lee (1.0), McCaskill (1.0), Frazier (1.0)

New Mexico

Rushing (Rushes-Yards-TDs): Jordan (21-139-0), Owens (7-82-1), Lawson (11-62-1), McQuarley (7-40-0), Chestnut (8-32-0), Woodhouse (5-26-0), Gamblin (2-1-0)

Passing (Comp.-Att.-TD-Int.-Yards): Jordan (4-14-1-1-39), Lawson (0-1-0-0-0) Receiving (Receptions-Yards-TDs): Quarells (1-13-0), Somoye (1-12-1), Drennan (1-1-0), Gamblin (1-3-0)

Interceptions: None

Sacks: None

GAME SIX

Colorado State @ Boise State

Oct. 15, 2016

Albertsons Stadium • Boise, Idaho Att.: 33,448 • TV: ESPN2

BOISE, Idaho (AP) Jeremy McNichols rushed for 217 yards and two touchdowns and No. 15 Boise State withstood Colorado State's late rally for a 28-23 victory on Saturday night. After the Broncos (6-0, 3-0 Mountain West) took a 28-3 lead early in the fourth quarter, Colorado State (3-4, 1-2) recovered two onside kicks in the final 6 minutes while scoring three straight TDs, cutting the deficit to five with 3:35 left. Brett Rypien was 16-of-24 passing for 207 yards and



one touchdown. Thomas Sperbeck led Boise State's receiving corps with five catches for 72 yards and added an 11-yard touchdown pass to A.J. Richardson.

SCORE BY QUARTER

Colorado State	3	0	0	20	23
Boise State	0	7	14	7	28

SCODING STIMMADY

SCORING SUMMARY								
First Quarter								
7:24	CSU	Bryan 39-yd field goal	10 plays, 42 yards, TOP: 4:46					
Secon	SECOND QUARTER							
00:27	BSU	Sperbeck 12-yd pass from Rypien (Rausa kicl	()10 plays, 75 yards, TOP: 3:32					
THIRD	QUART	[ER						
7:38	BSU	McNichols 5-yd run (Rausa kick)	10 plays, 79 yards, TOP: 5:01					
4:00	BSU	McNichols 80-yd run (Rausa kick)	2 plays, 83 yards, TOP: 0:46					
Four:	th Qua	RTER						
10:53	BSU	Richardson 11-yd pass from Sperbeck (Rausa kick)	16 plays, 90 yards, TOP: 6:36					
5:00	CSU	Matthews 2-yd run (Bryan kick)	17 plays, 75 yards, TOP: 5:53					
4:48	CSU	Gallup 53-yd pass from Stevens (Bryan kick)	1 play, 53 yards. TOP: 0:12					
3:35	CSU	Dawkins 11-yd pass from Stevens (2pt failed)	6 plays, 54 yards, TOP: 1:13					

TEAM STATISTICS

	COLORADO STATE	BOISE STATE
First Downs	19	21
Net Yards Rushing	184	226
Net Yards Passing	189	218
Completions-Attempts-Int.	17-31-0	17-25-0
Total Offense (plays-yards)	67-373 (5.6)	73-444 (6.1)
Fumbles: Number-Lost	0-0	0-0
Penalties: Number-Yards	6-30	3-19
Punts-Yards	7-307 (43.9)	4-210 (52.5)
Kickoff returns-Yds-TD	3-67-0 (22.3)	0-0-0 (0.0)
Punt returns-Yards-TD	1-7-0 (7.0)	2-11-0 (5.5)
Interceptions-Yds-TD	0-0-0	0-0-0
Time of Possession	27:46	32:14
Third-Down Conversions	3-of-14	9-of-16
Fourth-Down Conversions	3-of-3	1-of-3
Red-Zone Scores-Chances	3-for-3	3-for-3
Sacks By: Number-Yards	2-4	1-5

INDIVIDUAL STATISTICS

Boise State

Rushing (Rushes-Yards-TDs): McNichols (40-217-2), Rypien (5-15-0), Mattison (2-5-0), Anderson (1-(-11)-0)

Passing (Comp.-Att.-TD-Int.-Yards): Rypien (16-24-1-0-207), Sperbeck (1-1-0-0-0)

Receiving (Receptions-Yards-TDs): Sperbeck (5-72-1), Anderson (5-65-0), McNichols (4-47-0), Mattison (1-19-0), Richardson (1-11-1), Baggett (1-4-0) Interceptions: None Sacks: Miles (1.0)

Colorado State

Rushing (Rushes-Yards-TDs): Dawkins (14-66-0), Matthews (11-55-1), Stevens (6-48-0), Kinsey (3-13-0), Clark (1-4-0)

Passing (Comp.-Att.-TD-Int.-Yards): Stevens (17-31-2-0-189)

Receiving (Receptions-Yards-TDs): Dawkins (5-24-1), Gallup (4-91-1), Clark (2-13-0), Peralta (2-12-0), Ruiz (1-18-0), Johnson (1-13-0), Masters (1-9-0), Matthews (1-4-0), Taylor (0-5-0)

Interceptions: None

Sacks: Mcbride (1.0), King (1.0)

GAME SEVEN BYU @ Boise State

Oct. 20, 2016

Albertsons Stadium • Boise, Idaho Att.: 34,575 • TV: ESPN

BOISE, Idaho (AP) The Broncos, who won their 23rd straight non-conference home game, overcame five turnovers in the 28-27 victory Thursday night. Since 2004, FBS teams that are minus-5 in the turnover category are 9-231. Brett Rypien threw for 442 yards and three touchdowns with two interceptions. Jeremy McNichols rushed for 140 yards and had 109 yards receiving along with a pair of touchdowns. Thomas Sperbeck also had 109 yards receiving on nine



catches, his 11th career game with more than 100 yards receiving.

SCORE BY QUARTER

BYU 0 17 7 3 27 Boise State 14 7 0 7 28

SCORING SUMMARY

300	SCORING SOMMARY					
EIRST	QUART	FR				
14:11	BSU	McNichols 76-yd pass from Rypien (Rausa kick)	3 plays, 82 yards, TOP: 0:49			
8:13	BSU	SU Sperbeck 12-yd pass from Rypien (Rausa kick) 8 plays, 58 yards, TOP: 3:52				
SECO	nd Qua	ARTER				
14:49	BYU	Almond 35-yd field goal	7 plays, 36 yards, TOP: 2:00			
14:22	14:22 BYU Warner 59-yd interception return (Almond kick)					
4:54	BYU	Lake 50-yd interception return (Almond kick)			
00:35	BSU	Wilson 36-yd pass from Rypien (Rausa kick)	7 plays, 69 yards, TOP: 1:06			
THIRD	QUAR	TER				
6:55	BYU	Hill 1-yd run (Almond kick)	8 plays, 58 yards, TOP: 1:57			
Four	TH QUA	ARTER				
13:33	BYU	Almond 37-yd field goal	4 plays, 1 yard, TOP: 2:19			
10:37	BSU	McNichols 4-vd run (Rausa kick)	10 plays, 90 yards, TOP: 2:56			

TEAM STATISTICS

	BYU	BOISE STATE
First Downs	19	24
Net Yards Rushing	135	129
Net Yards Passing	187	442
Completions-Attempts-Int.	21-42-0	25-39-2
Total Offense (plays-yards)	80-322 (4.0)	74-571 (7.7)
Fumbles: Number-Lost	0-0	5-3
Penalties: Number-Yards	7-61	8-65
Punts-Yards	7-280 (40.0)	3-133 (44.3)
Kickoff returns-Yds-TD	3-68-0 (22.7)	4-75-0 (18.8)
Punt returns-Yards-TD	0-0-0 (0.0)	3-7-0 (2.3)
Interceptions-Yds-TD	2-109-2	0-0-0
Time of Possession	32:22	27:38
Third-Down Conversions	4-of-17	5-of-11
Fourth-Down Conversions	1-of-4	0-of-1
Red-Zone Scores-Chances	3-for-3	2-for-4
Sacks By: Number-Yards	3-22	4-13

INDIVIDUAL STATISTICS

Boise State

Rushing (Rushes-Yards-TDs): McNichols (30-140-1), Mattison (1-4-0), Rypien (4-(-15)-0)

Passing (Comp.-Att.-TD-Int.-Yards): Rypien (25-39-3-2-442)

Receiving (Receptions-Yards-TDs): Sperbeck (9-109-1), McNichols (5-109-1), Modster (4-82-0), Wilson (4-68-1), Knight (1-46-0), Mattison (1-15-0), Anderson (1-13-0)

Interceptions: None

Sacks: Vallejo (0.5), Lee (0.5), Whitlock (0.5), Moa (1.0), Hoyte (1.5)

BYL

Rushing (Rushes-Yards-TDs): Canada (21-88-0), Hill (13-48-1), Brown (2-8-0), Linehan (1-(-3)-0), Hifo (1-(-6)-0)

Passing (Comp.-Att.-TD-Int.-Yards): Hill (21-42-0-0-187)

Receiving (Receptions-Yards-TDs): Juergens (4-57-0), Pearson (4-31-0),

Trinnaman (3-24-0), Canada (3-7-0), Balderee (2-33-0), Kurtz (2-16-0), Laulu-Pututau (2-14-0), Tanner (1-5-0)

Interceptions: Warner (1.0), Lake (1.0)

Sacks: Kaufusi (0.5), Wolfgramm (0.5), Pili (0.5), Pau'u (0.5), Tautu (1.0)

2016 ROSTERS

NUMERICAL

ALPHABETICAL

NO.	NAME	POS	NO.	NAME	POS	HT	WT	CL	EX	HOMETOWN (HS/JC)
1	Cedrick Wilson	WR	72	Will Adams	OL	6-7	300	RS-SR	TR	Tyrone, Ga. (Sandy Creek HS / Auburn)
2	Julian Carter	WR	6	Chaz Anderson	WR	5-10	193	RS-SR		Los Angeles, Calif. (Loyola HS)
2	Jonathan Moxey	CB	90	Daniel Auelua	DT	6-2	293	JR	TR	Alpine, Utah (Lone Peak HS/Mesa CC)
3	Chanceller James	S	73	Travis Averill	OL	6-3	295	RS-SR	3L	Anaheim, Calif. (Servite HS)
3 4	Thomas Stuart DeAndre Pierce	QB CB	70 75	Steven Baggett Kole Bailey	OL OL	6-3 6-4	288 286	RS-SR FR	3L HS	Arlington, Texas (Martin HS) Twin Falls, Idaho (Twin Falls HS)
4	Brett Rypien	QB	89	Brock Barr	WR	6-3	204	RS-JR	RS	Redding, Calif. (Enterprise HS / Shasta College)
5	Garrett Collingham	WR	85	John Bates	TE	6-6	229	FR	HS	Lebanon, Ore. (Lebanon HS)
6	Chaz Anderson	WR	21	Ladarryl Blair	CB	5-11	182	RS-FR	RS	Dallas, Texas (South Oak Cliff HS)
7	Joe Martarano	MLB	86	Chase Blakley	TE	6-4	246	RS-SO	RS	Coeur d'Alene, Idaho (Coeur d'Alene HS)
7	Anthony Upshaw	QB	80	Christian Blaser	WR	6-1	171	FR	HS	Meridian, Idaho (Rocky Mountain HS)
8	Jabril Frazier	STUD	60	Kellen Buhr	OL	6-1	294	RS-SR	2L	Boise, Idaho (Capital HS)
8	Sean Modster	WR	81	Akilian Butler	WR	5-10	183	SO	1L	Dallas, Texas (West Mesquite HS)
9	Bryan Jefferson	WR	2	Julian Carter	WR	6-2	200	FR	HS	Scottsdale, Ariz. (Saguaro HS)
9	Desmond Williams	SLB	76	Ezra Cleveland	OL	6-6	305	FR	HS	Spanaway, Wash. (Bethel HS)
10	Kekoa Nawahine	S	5	Garrett Collingham	WR	6-4	204	RS-FR	RS	Meridian, Idaho (Mountain View HS)
10	Cory Young	RB	15	Jake Constantine	QB	6-1	194	FR	HS	Camarillo, Calif. (Camarillo HS)
13	Jeremy McNichols	RB	42	Matt Cota	LS	6-1	196	RS-SO		Eagle, Idaho (Eagle HS)
14	Tyler Horton	CB	17	Austin Cottrell	WR	6-2	202	JR		Glendale, Ariz. (Mountain Ridge HS / Scottsdale CC)
14 15	Camron Humphrey	QB	93	Nick Crabtree	TE	6-7	263	FR RS-SR	HS	Huntington Beach, Calif. (Huntington Beach HS)
15 15	Jake Constantine Evan Tyler	QB S	26 48	Devan Demas Bruno DeRose	RB WLB	5-8	174 194	FR	3L HS	Houston, Texas (Cypress Creek HS) Pueblo, Colo. (Pueblo East HS)
15 16	Taylor Pope	WR	48 87	Alec Dhaenens	TE	6-3	245	RS-JR	ns 2L	Fruitland, Idaho (Fruitland HS)
17	Austin Cottrell	WR	69	Austin Dixon	OL	6-6	264	FR	HS	Tempe, Ariz. (Corona del Sol HS)
17	Jalen Walker	S	57	Emmanuel Fesili	NT	6-2	308	FR	HS	Long Beach, Calif. (Long Beach Poly HS)
18	Bubba Ogbebor	WR	25	Raymond Ford	СВ	5-10	191	RS-SR		os Angeles, Calif. (Junipero Serra HS / Riverside CC)
19	Sean Wale	Р	8	Jabril Frazier	STU		239	RS-SO		Los Angeles, Calif. (Verbum Dei HS)
20	Jake Roper	RB	56	Dane Gooch	DL	6-2	254	FR	HS	Boise, Idaho (Bishop Kelly HS)
20	Tanner Vallejo	SLB	59	Mason Hampton	OL	6-3	296	RS-JR	2L	Meridian, Idaho (Meridian HS)
21	LaDarryl Blair	СВ	32	Jordan Happle	S	5-11	191	FR	HS	Portland, Ore. (Jesuit HS)
22	Hayden Israelson	S	71	Donte Harrington	OL	6-2	291	FR	HS	San Clemente, Calif. (San Clemente HS)
22	Alexander Mattison		27	Reid Harrison-Ducros	CB	5-10		FR	HS	Colleyville, Texas (Colleyville Heritage HS)
23	Damion Wright	S	37	Cameron Hartsfield	S	5-10	196	RS-JR	2L	Allen, Texas (Allen HS)
24	Kameron Miles	S	93	Chase Hatada	DT	6-3	268	FR	HS	Rocklin, Calif. (Rocklin HS)
25	Raymond Ford	СВ	41	Will Heffner	WLB		212	RS-FR	RS	Boise, Idaho (Bishop Kelly HS)
26	Devan Demas	RB	14	Tyler Horton	CB	5-11	178	SO	1L	Fresno, Calif. (Edison HS)
26 27	Avery Williams Reid Harrison-Ducre	CB CB	96 14	Elliot Hoyte Camron Humphrey	DT QB	6-4 6-1	279 191	RS-SR FR	2L HS	Tavistock, England (Ivybridge CC) Issaquah, Wash. (Issaquah HS)
28	A.J. Richardson	WR	22	Hayden Israelson	S	5-11	180	FR	нS	Riverton, Utah (Riverton HS)
29	Dylan Sumner-Gard		3	Chanceller James	S	6-2	208	RS-SR	2L	Spring Valley, Calif. (Steele Canyon HS)
30	Robert Lewis	CB	9	Bryan Jefferson	WR	5-11	186	RS-FR		Leesburg, Fla. (Leesburg HS)
30	Ryan Wolpin	RB	84	Jake Knight	TE	6-4	232			Meridian, Idaho (Rocky Mountain HS / Auburn)
31	Skyler Seibold	S	67	Garrett Larson	OL	6-4	293	RS-FR		Fruitland, Idaho (Fruitland HS)
32	Jordan Happle	S	44	Darren Lee	MLB	6-1	228	SR	3L	Susanville, Calif. (Lassen HS)
33	Gabe Perez	STUD	74	Archie Lewis	OL	6-3	300	RS-JR	2L	Rancho Cucamonga, Calif. (Rancho Cucamonga HS)
34	Robert Mahone	RB	30	Robert Lewis	CB	5-10		FR	HS	Los Angeles, Calif. (Hawkins HS)
34	Solo Taylor	MLB	54	Matt Locher	NT	6-2	272	RS-FR	RS	Los Alamitos, Calif. (Los Alamitos HS)
35	Derriyon Shaw	DE	98	Sonatane Lui	NT	6-1	293	FR	HS	Sandy, Utah (Alta HS)
36	Blake Whitlock	SLB	58	Tyson Maeva	MLB		219	FR	HS	San Diego, Calif. (Cathedral Catholic HS)
37	Cameron Hartsfield		34	Robert Mahone	RB	5-10	209	FR	HS	Prosper, Texas (Prosper HS)
38	Leighton Vander Esch		7	Joe Martarano	MLB		238	RS-JR	2L	Fruitland, Idaho (Fruitland HS)
39 40	Jake Shaddox Jabari Watson	RB DE	22 94	Alexander Mattison Sam McCaskill	RB DE	5-11 6-3	206 259	FR RS-SR	HS 3L	San Bernardino, Calif. (San Bernardino HS) Eugene, Ore. (Sheldon HS)
41	Will Heffner	WLB	83	David McKinzie	WR	6-0	175	RS-JR	SQ	Frisco, Texas (Princeton HS)
42	Matt Cota	LS	13	Jeremy McNichols	RB	5-9	212	JR	2L	Long Beach, Calif. (Santa Margarita HS)
43	Joe Provenzano	MLB	91	Durrant Miles	DE	6-5	244	SO	1L	South Jordan, Utah (Bingham HS)
44	Darren Lee	MLB	24	Kameron Miles	S	6-1	208	RS-JR	1L	Mesquite, Texas (West Mesquite HS / Butler CC)
45	Kayode Rufai	DE	55	David Moa	NT	6-3	271	RS-SO		San Diego, Calif. (Kearny HS)
46	Joel Velazquez	K/P	8	Sean Modster	WR	5-11	190	RS-SO		Mission Viejo, Calif. (Mission Viejo HS)
47	Matt Pistone	TE	77	John Molchon	OL	6-5	307	RS-FR		Las Vegas, Nev. (Faith Lutheran HS)
47	Ma'a Tanuvasa	S	2	Jonathan Moxey	CB	5-10		SR	3L	West Palm Beach, Fla. (Dwyer HS)
48	Bruno DeRose	WLB	10	Kekoa Nawahine	S	6-2	195	FR	HS	Meridian, Idaho (Rocky Mountain HS)
49	Tyler Rausa	K	18	Bubba Ogbebor	WR	6-0	187	FR	HS	Frisco, Texas (Heritage HS)
			1							

2016 ROSTERS

HOMETOWN (HS/JC)

Placentia, Calif. (Valencia HS)

Boise, Idaho (Timberline HS) La Quinta, Calif. (La Quinta HS)

Glendora, Calif. (Damien HS)

Glendora, Calif. (Damien HS)

Lomita, Calif. (Narbonne HS)

Portland, Ore. (Lincoln HS)

Eagle, Idaho (Eagle HS)

Kuna, Idaho (Kuna HS)

Scottsdale, Ariz. (Chaparral HS)

Spokane, Wash. (Shadle Park HS)

North Las Vegas, Nev. (Legacy HS)

Mesquite, Texas (West Mesquite HS)

Corona, Calif. (Eleanor Roosevelt HS)

Penn Valley, Calif. (Nevada Union HS)

Mission Viejo, Calif. (Trabuco Hills HS)

Rancho Cucamonga, Calif. (Summit HS)

Reno, Nev. (Galena HS/Saddleback College)

Memphis, Tenn. (White Station HS / Coffeyville CC)

Trabuco Canyon, Calif. (Santa Margarita HS / N. Colorado) Los Angeles, Calif. (Bishop Mora Salesian HS)

San Juan Capistrano, Calif. (JSerra Catholic HS)

Long Beach, Calif. (St. Anthony HS)

Temecula, Calif. (Chaparral HS)

Carmichael, Calif. (Jesuit HS)

Mililani, Hawaii (Mililani HS)

San Antonio (East Central HS)

Moorpark, Calif. (Moorpark HS)

Riggins, Idaho (Salmon River HS)

Rigby, Idaho (Rigby HS)

Boise, Idaho (Capital HS)

Klein, Texas (Klein HS)

Folsom, Calif. (Folsom HS)

Corona, Calif. (Centennial HS)

San Diego (Steele Canyon HS)

Norco, Calif. (Norco HS)

La Habra, Calif. (La Habra HS)

Lawndale, Calif. (Lawndale HS)

Yuma, Ariz. (Yuma Catholic HS)

Imperial Beach, Calif. (Mar Vista HS)

West Covina, Calif. (West Covina HS)

Meridian, Idaho (Rocky Mountain HS)

Murrieta, Calif. (Vista Murrieta HS / Riverside CC)

Redding, Calif. (Foothill HS/Azusa Pacific)

Baltimore, Md. (Butte JC / Calvert Hall College HS)

Long Beach, Calif. (Long Beach Poly HS)

ALPHABETICAL

2L

HS

RS

HS

1L

11

HS

RS

1L

1L

HS

HS

1L

HS

1L

3L

HS

HS

1L

RS

SQ

3L

HS

HS

3L

HS

HS

3L

HS

TR

HS

HS

TR

1L

RS

RS

11

RS-SO SQ

RS-SO 1L

RS-FR TR

POS HT

STUD6-4

MLB 5-11

WLB 5-11

5-11

6-3

5-11

6-0

6-6

6-4

5-9

6-0

6-3

5-10

6-4

6-2

6-1

6-3

5-11

6-2

CB

ΤE

LS

WR

OΙ

OL

WR

ΤE

RB

DE

QB

S

DT

RB

DE

Κ

NO. NAME 33

4 47

50

16

78

43

95

79

49

28

88

20

45

4

31

92

39

35

Gabe Perez

Matt Pistone

Taylor Pope

DeAndre Pierce

Nicholai Pitman

Andres Preciado

Joe Provenzano

Nick Provenzano

Eric Quevedo

A.J. Richardson

Tyler Rausa

Jake Roh

Jake Roper

Kayode Rufai

Brett Rypien

Paul Semons

Jake Shaddox

Derriyon Shaw

Skyler Seibold

WT

234

168

249

220

183

288

220

203

300

189

210

227

183

255

200

194

270

211

222

CI

FR

FR

FR

RS-JR

RS-FR

RS-SR

RS-SO

RS-FR

RS-SR

RS-SO

RS-JR

FR

FR

SO

FR

RS-SO SQ

97 Austin Silsby DT 6-3 258 RS-JR Thomas Sperbeck WR 82 6-0 180 SR 3 Thomas Stuart QB 5-11 203 RS-JR 1L 29 Dylan Sumner-Gardner 201 RS-SO 1L 6-1 Ma'a Tanuvasa 47 185 FR S 6-1 34 Solo Taylor MLB 6-2 207 FR 52 Andrew Tercek OL 6-1 281 RS-JR 15 185 RS-FR Evan Tyler 5 6-2 7 Anthony Upshaw QB 5-11 187 RS-SO 20 Tanner Vallejo SLB 6-1 223 SR Leighton Vander Esch WLB 6-4 236 RS-SO 38 K/P Joel Velazquez 6-0 218 46 FR 64 Ben Vering OL 6-4 240 FR 19 Sean Wale 6-2 193 RS-SR 17 Jalen Walker 6-0 167 FR 40 Jabari Watson DE 6-1 262 FR 51 Ben Weaver WLB 6-0 222 RS-SR 99 Curtis Weaver STUD6-3 287 FR Blake Whitlock 36 SLB 6-1 208 JR 53 Sam Whitney STUD6-2 239 RS-FR 26 Avery Williams СВ 5-9 202 FR 9 **Desmond Williams** SLB 5-11 193 FR Cedrick Wilson 1 WR 6-3 183 JR. Ryan Wolpin RS-JR 30 RB 5-8 189 23 Damion Wright S 6-0 189 RS-FR Mario Yakoo OL 6-4 326 RS-SR 3L 10 Cory Young RB 5-10 195 RS-SO 1L

NUMERICAL

NO.	NAME	POS
50	Nicholai Pitman	LS
51	Ben Weaver	WLB
52	Andrew Tercek	OL
53	Sam Whitney	STUD
54	Matt Locher	NT
55	David Moa	NT
56	Dane Gooch	DL
57	Emmanuel Fesili	NT
58	Tyson Maeva	MLB
59	Mason Hampton	OL
60	Kellen Buhr	OL
64	Ben Vering	OL
66	Mario Yakoo	OL
67	Garrett Larson	OL
69	Austin Dixon	OL
70	Steven Baggett	OL
71	Donte Harrington	
72	Will Adams	OL
73	Travis Averill	OL
74	Archie Lewis	OL
75	Kole Bailey	OL
76	Ezra Cleveland	OL
77	John Molchon	OL
78	Andres Preciado	OL
79	Eric Quevedo	OL
80	Christian Blaser	WR
81	Akilian Butler	WR
82	Thomas Sperbeck	
83	David McKinzie	WR
84	Jake Knight	TE
85	John Bates	TE
86	Chase Blakley	TE
87	Alec Dhaenens	TE
88	Jake Roh	TE
89	Brock Barr	WR
90	Daniel Auelua	DT
91	Durrant Miles	DE.
92	Paul Semons	DT
93	Nick Crabtree	TE
93	Chase Hatada	DT
94	Sam McCaskill	DE.
95	Nick Provenzano	WLB
96	Elliot Hoyte	DT
97	Austin Silsby	DT.
98	Sonatane Lui	NT.
99	Curtis Weaver	STUD

PRONUNCIATION GUIDE

Daniel Auelua ah-way-LOO-uh
Travis Averill
Steven Baggett BAG-eht
Ladarryl Blair luh-DARE-uhl
Chase Blakley BLAKE-lee
Kellen Buhr burr
Akilian Butler uh-KILL-yun
Ezra Cleveland EZZ-ruh
Jake Constantine CON-sten-teen
Matt Cota COAT-uh
Devan Demas DEE-muss
Alec Dhaenens DAY-nenz
Emmanuel Fesilifeh-SILL-ee
Jabril Frazierjuh-BRILL

Reid Harrison-Ducros DO-crose
Chase Hatadahuh-TAH-duh
Elliot Hoyte hoit
Matt Locherlock-er
Sonatane LuiSO-nuh-TAH-nay / LOO-ee
David Moa MO-uh
John MolchonMOLE-chon
Jonathan Moxey MOX-ee
Kekoa Nawahine KAY-ko-uh /
nah-wuh-HEE-nay
Bubba Ogbebor OH-guh-bore
Matt Pistone pis-TONE-ee
Andres Preciadopress-ee-AH-doe
Eric Quevedo kay-VAY-doe

The Automated ScoreBook Boise State Combined Team Statistics (as of Oct 21, 2016) All games

Date Opponent Score Att. Sep 03, 201 at Louisiana W 45-10 22661 Sep 10, 201 WASHINGTON STATE W 31-28 36163 Sep 24, 201 at Oregon State W 38-24 42846 * Oct 01, 201 UTAH STATE W 21-10 36602	Record: Overall Home Away Neutral All games 7-0 4-0 3-0 0-0 Conference 3-0 2-0 1-0 0-0 Non-Conference 4-0 2-0 2-0 0-0
* Oct 01, 201 UTAH STATE W 21-10 36602 * Oct 07, 201 at New Mexico W 49-21 20090 * Oct 15, 201 COLORADO STATE W 28-23 33448 Oct 20, 201 BYU W 28-27 34575	Team StatisticsBSUOPPFIRST DOWNS162140Rushing5663Passing9865
Rushing g att gain loss net avg td lg avg/g McNICHOLS, J. 7 180 954 39 915 5.1 12 80 130.7 MATTISON, Alex 7 20 103 0 103 5.2 1 17 14.7 DEMAS, Devan 6 15 70 13 57 3.8 0 15 9.5 BUTLER, Akilian 7 3 34 1 33 11.0 0 28 4.7 WOLPIN, Ryan 7 8 33 0 33 4.1 0 9 4.7 SPERBECK, T. 7 4 17 0 17 4.2 0 9 2.4 STUART, Thomas 2 1 2 0 2 2.0 0 2 1.0 Total 7 258 1255 128 1127 4.4 13 80 161.0 Opponents 7 255 1215 226 989 3.9 6 62 141.3	Penalty 8 12 RUSHING YARDAGE 1127 989 Rushing Attempts 258 255 Average Per Rush 4.4 3.9 Average Per Game 161.0 141.3 TDs Rushing 13 6 PASSING YARDAGE 2244 1559 Comp-Att-Int 143-227-5 169-277-2 Average Per Pass 9.9 5.6 Average Per Catch 15.7 9.2 Average Per Game 320.6 222.7
Passing g efficcomp-att-int pct yds td lg avg/g RYPIEN, Brett 7159.76 137-219-5 62.6 2064 15 76 294.9 STUART, Thomas 2120.13 1-3-0 33.3 31 0 31 15.5 WILSON, Cedrick 7617.80 2-2-0 100. 84 1 61 12.0 SPERBECK, T. 7677.80 2-2-0 100. 59 2 48 8.4 WEAVER, Ben 7150.40 1-1-0 100. 6 0 6 0.9 Total 7167.80 143-227-5 63.0 2244 18 76 320.6 Opponents 7117.57 169-277-2 61.0 1559 9 53 222.7	TDs Passing 18 9 TOTAL OFFENSE 3371 2548 Average Per Play 7.0 4.8 Average Per Game 481.6 364.0 KICK RETURNS: #-Yards 10-205 21-533 PUNT RETURNS: #-Yards 14-35 10-86 INT RETURNS: #-Yards 2-85 5-154 FUMBLES-LOST 11-6 5-1 PENALTIES-Yards 37-350 64-469
Receiving g no. yds avg td lg avg/g SPERBECK, T. 7 47 810 17.2 7 54 115.7 WILSON, Cedrick 7 27 500 18.5 6 53 71.4 McNICHOLS, J. 7 25 372 14.9 4 76 53.1 ANDERSON, Chaz 7 19 234 12.3 0 35 33.4 DHAENENS, Alec 7 10 85 8.5 0 23 12.1 MODSTER, Sean 5 5 93 18.6 0 56 18.6 KNIGHT, Jake 7 2 56 28.0 0 46 8.0	PUNTS-AVG 30-45.0 47-40.2 TIME OF POSSESSION/G 27:45 32:15 3RD-DOWN Conversions 45/89 41/123 4TH-DOWN Conversions 2/6 12/22 Interceptions no. yds avg td lg FORD, Raymond 1 0 0.0 0 0 HORTON, Tyler 1 85 85.0 1 85
RICHARDSON, AJ 7 2 42 21.0 1 31 6.0 MATTISON, Alex 7 2 34 17.0 0 19 4.9 BUTLER, Akilian 7 1 6 6.0 0 6 0.9 DEMAS, Devan 6 1 5 5.0 0 5 0.8 BAGGETT, Steven 7 1 4 4.0 0 4 0.6 ROH, Jake 5 1 3 3.0 0 3 0.6 Total 7 143 2244 15.7 18 76 320.6 Opponents 7 169 1559 9.2 9 53 222.7	Punting no. yds avg lg tb fc i2050+ blk WALE, Sean 30 134 45.0 58 1 16 11 7 0 Punt Returns no. yds avg td lg BUTLER, Akilian 13 18 1.4 0 10 WILSON, Cedrick 1 17 17.0 0 17 Total 14 35 2.5 0 17
Field Goals fg pct. 01-19 20-29 30-39 40-49 50-99 lg blk RAUSA, Tyler 3-6 50.0 0-0 1-1 2-4 0-1 0-0 31 1	Opponents 10 86 8.6 0 16 Kick Returns no. yds avg td Ig WILSON, Cedrick 4 87 21.8 0 28
Scoring td fg kick rush rcv pass dxp saf pts McNICHOLS, J. 16 96 RAUSA, Tyler - 3-6 33-33 42 SPERBECK, T. 7 42	McNICHOLS, J. 3 52 17.3 0 21 MOXEY, Jonathan 3 66 22.0 0 37 Total 10 205 20.5 0 37 Opponents 21 533 25.4 1 99
WILSON, Cedrick 6 36 MATTISON, Alex 1 6 RICHARDSON, AJ 1 6 LEE, Darren 1 6 HORTON, Tyler 1 6 Total 33 3-6 33-33 240 Opponents 18 6-11 17-17 - 0-1 - 143	All Purpose g rush rcv pr kr ir total avg/g McNICHOLS, 7 915 372 0 52 0 1339 191.3 SPERBECK, 7 17 810 0 0 0 827 118.1 WILSON, Ced 7 0 500 17 87 0 604 86.3 ANDERSON, 7 -11 234 0 0 0 223 31.9 MATTISON, A 7 103 34 0 0 0 137 19.6 MODSTER, S 5 0 93 0 0 0 93 18.6 DHAENENS, 7 0 85 0 0 0 85 12.1
Score by Quarters 1st 2nd 3rd 4th OT Total Boise State 77 83 38 42 0 240 Opponents 17 30 24 72 0 143	HORTON, Tyl 7 0 0 0 0 85 85 12.1 MOXEY, Jona 7 0 0 0 66 0 66 9.4 DEMAS, Dev 6 57 5 0 0 0 62 10.3 Total 7 1127 2244 35 205 85 3696 528.0 Opponents 7 989 1559 86 533 154 3321 474.4
	Total Offense g plays rush pass total avg/g RYPIEN, Brett 7 240 -8 2064 2056 293.7 McNICHOLS, J. 7 180 915 0 915 130.7 MATTISON, Alex 7 20 103 0 103 14.7 WILSON, Cedrick 7 2 0 84 84 12.0 SPERBECK, T. 7 6 17 59 76 10.9 DEMAS, Devan 6 15 57 0 57 9.5 BUTLER, Akilian 7 3 33 0 33 4.7 WOLPIN, Ryan 7 8 33 0 33 4.7 STUART, Thomas 2 4 2 31 33 16.5 WEAVER, Ben 7 1 0 6 6 0.9

The Automated ScoreBook Boise State Overall Team Statistics (as of Oct 21, 2016) All games

Team Statistics	BSU	OPP
SCORING	240	143
Points Per Game	34.3	20.4
Points Off Turnovers	14	31
FIRST DOWNS	162	140
Rushing	56	63
Passing	98	65
Penalty	8	12
RUSHING YARDAGE	1127	989
Yards gained rushing	1255	1215
Yards lost rushing	128	226
Rushing Attempts	258	255
Average Per Rush	4.4	3.9
Average Per Game	161.0	141.3
TDs Rushing	13	6
PASSING YARDAGE	2244	1559
Comp-Att-Int	143-227-5	169-277-2
Average Per Pass	9.9	5.6
Average Per Catch	15.7	9.2
Average Per Game	320.6	222.7
TDs Passing	18	9
TOTAL OFFENSE	3371	2548
Total Plays	485	532
Average Per Play	7.0	4.8
Average Per Game	481.6	364.0
KICK RETURNS: #-Yards	10-205	21-533
PUNT RETURNS: #-Yards	14-35	10-86
INT RETURNS: #-Yards	2-85	5-154
KICK RETURN AVERAGE	20.5	25.4
PUNT RETURN AVERAGE	2.5	8.6
INT RETURN AVERAGE	42.5	30.8
FUMBLES-LOST	11-6	5-1
PENALTIES-Yards	37-350	64-469
Average Per Game	50.0	67.0
PUNTS-Yards	30-1349	47-1890
Average Per Punt	45.0	40.2
Net punt average	41.4	39.5
KICKOFFS-Yards	42-2699	25-1574
Average Per Kick	64.3	63.0
Net kick average	39.1	40.8
TIME OF POSSESSION/Game	27:45	32:15
3RD-DOWN Conversions	45/89	41/123
3rd-Down Pct	51%	33%
4TH-DOWN Conversions	2/6	12/22
4th-Down Pct	33%	55%
SACKS BY-Yards	25-139	9-58
MISC YARDS	0	36
TOUCHDOWNS SCORED	33	18
FIELD GOALS-ATTEMPTS	3-6	6-11
ON-SIDE KICKS	0-0	3-5
RED-ZONE SCORES	(21-24) 88%	(15-18) 83%
RED-ZONE TOUCHDOWNS	(18-24) 75%	(10-18) 56%
PAT-ATTEMPTS	(33-33) 100%	(17-17) 100%
ATTENDANCE	140788	85597
Games/Avg Per Game	4/35197	3/28532
Neutral Site Games		0/0

Score by Quarters	1st	2nd	3rd	4th	ОТ	Total
Boise State	77	83	38	42	0	240
Opponents	17	30	24	72	0	143

The Automated ScoreBook Boise State Overall Individual Statistics (as of Oct 21, 2016) All games

Rushing	g	att	gain	loss	net	avg	td	lg	avg/g	1
McNICHOLS, J.	7	180	954	39	915	5.1	12	80	130.7	,
MATTISON, Alex	7	20	103	0	103	5.2	1	17	14.7	,
DEMAS, Devan	6	15	70	13	57	3.8	0	15	9.5)
BUTLER, Akilian	7	3	34	1	33	11.0	0	28	4.7	,
WOLPIN, Ryan	7	8	33	0	33	4.1	0	9	4.7	,
SPERBECK, T.	7	4	17	0	17	4.2	0	9	2.4	ļ
STUART, Thomas	2	1	2	0	2	2.0	0	2	1.0)
RYPIEN, Brett	7	21	42	50	-8	-0.4	0	10	-1.1	
ANDERSON, Chaz	7	1	0	11	-11	-11.	0	0	-1.6)
TEAM	5	5	0	14	-14	-2.8	0	0	-2.8	3
Total	7	258	1255	128	1127	4.4	13	80	161.C)
Opponents	7	255	1215	226	989	3.9	6	62	141.3	3
Passing	g	eff	ic com	p-att	-in p	ct	yds	td	Ig av	vg/g
RYPIEN, Brett	7	159.7	6 137	-219	-5 62	.6 20	064	15	7629	94.9
STUART, Thomas	2	120.1	3 1	-3-0	33	.3	31	0	31 1	15.5
WILSON, Cedrick	70	517.8	30 2	-2-0	10	0.	84	1	61 1	12.0
SPERBECK, T.	70	677.8	30 2	-2-0	10	0.	59	2	48	8.4
WEAVER, Ben	7	150.4	0 1	-1-0	10	0.	6	0	6	0.9
Total	7	167.8	0 143	-227	-5 63	.0 22	244	18	7632	20.6
Opponents	7	117.5	7 169	-277	-2 61	.0 1	559	9	5322	22.7
Receiving	g	no.	yds	avç	j td	lg	avg	/g		
SDEDRECK T	7	17	210	17 3	7	5/	115	7		

Punt Returns	no.	yds avg	td	Ig
BUTLER, Akilian	13	18 1.4	0	10
WILSON, Cedrick	1	1717.0	0	<u> 17</u>
Total	14	35 2.5	0	17
Opponents	10	86 8.6	0	16
Interceptions	no.	yds avg	td	Ig
HORTON, Tyler	1	8585.0	1	85
FORD, Raymond	1	0.0	0	0
Total	2	85 42.5	1	85
Opponents	5	15430.8	2	59
Kick Returns	no.	yds avg	td	lg
Kick Returns WILSON, Cedrick	no.	yds avg 8721.8	td 0	lg 28
WILSON, Cedrick	4	8721.8	0	28
WILSON, Cedrick McNICHOLS, J.	4	87 21.8 52 17.3	0 0 0	28 21
WILSON, Cedrick McNICHOLS, J. MOXEY, Jonathan	4 3 3	87 21.8 52 17.3 66 22.0	0 0 0	28 21 37
WILSON, Cedrick McNICHOLS, J. MOXEY, Jonathan Total Opponents	4 3 3 10	87 21.8 52 17.3 66 22.0 205 20.5	0 0 0	28 21 37 37
WILSON, Cedrick McNICHOLS, J. MOXEY, Jonathan Total	4 3 3 10	87 21.8 52 17.3 66 22.0 205 20.5 533 25.4 yds avg	0 0 0 0 1 td	28 21 37 37 99
WILSON, Cedrick McNICHOLS, J. MOXEY, Jonathan Total Opponents	4 3 3 10 21	87 21.8 52 17.3 66 22.0 205 20.5 533 25.4	0 0 0 0 1 td	28 21 37 37 99
WILSON, Cedrick McNICHOLS, J. MOXEY, Jonathan Total Opponents Fumble Returns	4 3 3 10 21 no.	87 21.8 52 17.3 66 22.0 205 20.5 533 25.4 yds avg	0 0 0 0 1 td	28 21 37 37 99
WILSON, Cedrick McNICHOLS, J. MOXEY, Jonathan Total Opponents Fumble Returns LEE, Darren	4 3 3 10 21 no.	87 21.8 52 17.3 66 22.0 205 20.5 533 25.4 yds avg 19 19.0	0 0 0 1 td	28 21 37 37 99 Ig 19

Receiving	g	no.	yds	avg	td	lg :	avg/g
SPERBECK, T.	7	47	810	17.2	7	541	115.7
WILSON, Cedrick	7	27	500	18.5	6	53	71.4
McNICHOLS, J.	7	25	372	14.9	4	76	53.1
ANDERSON, Chaz	7	19	234	12.3	0	35	33.4
DHAENENS, Alec	7	10	85	8.5	0	23	12.1
MODSTER, Sean	5	5	93	18.6	0	56	18.6
KNIGHT, Jake	7	2	56	28.0	0	46	8.0
RICHARDSON, AJ	7	2	42	21.0	1	31	6.0
MATTISON, Alex	7	2	34	17.0	0	19	4.9
BUTLER, Akilian	7	1	6	6.0	0	6	0.9
DEMAS, Devan	6	1	5	5.0	0	5	8.0
BAGGETT, Steven	7	1	4	4.0	0	4	0.6
ROH, Jake	5	1	3	3.0	0	3	0.6
Total	7	143	2244	15.7	18	763	320.6
Opponents	7	169	1559	9.2	9	532	222.7

The Automated ScoreBook Boise State Overall Individual Statistics (as of Oct 21, 2016) All games

			PAT	Γ		
td	fg	kick	rush	rcv pass	dx saf	pts
16	-	-	-			96
-	3-6	33-33	-			42
7	-	-	-			42
6	-	-	-			36
1	-	-	-			6
1	-	-	-			6
1	-	-	-			6
1	-	-	-			6
33	3-6	33-33	-			240
18	6-11	17-17	-	- 0-1		143
	16 - 7 6 1 1 1 1 33	16 - 3-6 7 - 6 - 1 - 1 - 1 - 1 - 1 - 1	16 - - 3-6 33-33 7 - 6 - 1 - 1 - 1 - 1 - 33 3-6 33-33	td fg kick rush 16 - - - - 3-6 33-33 - 7 - - - 6 - - - 1 - - - 1 - - - 1 - - - 3 3-6 33-33 -	16 - - - - - 3-6 33-33 - - - 7 - - - - - 6 - - - - - 1 - - - - - 1 - - - - - 1 - - - - - 33 3-6 33-33 - - -	td fg kick rush rcv pass dx saf 16 - - - - - - - 3-6 33-33 - - - - - - 7 - <td< td=""></td<>

Total Offense	g	plays	rush	pass	total	avg/g
RYPIEN, Brett	7	240	-8	2064	2056	293.7
McNICHOLS, J.	7	180	915	0	915	130.7
MATTISON, Alex	7	20	103	0	103	14.7
WILSON, Cedrick	7	2	0	84	84	12.0
SPERBECK, T.	7	6	17	59	76	10.9
DEMAS, Devan	6	15	57	0	57	9.5
STUART, Thomas	2	4	2	31	33	16.5
WOLPIN, Ryan	7	8	33	0	33	4.7
BUTLER, Akilian	7	3	33	0	33	4.7
WEAVER, Ben	7	1	0	6	6	0.9
ANDERSON, Chaz	7	1	-11	0	-11	-1.6
TEAM	5	5	-14	0	-14	-2.8
Total	7	485	1127	2244	3371	481.6
Opponents	7	532	989	1559	2548	364.0

Field Goals	fg	pct. 01-19	20-29	30-39	40-49	50-99	lg l	olk
RAUSA, Tyler	3-6	50.0 0-0	1-1	2-4	0-1	0-0	31	1
,								
FG Sequence	Boise	State	Opponents 44,(44) 39 45,(41)					
Louisiana	42,(3	0)		44,(4	14)			
Washington State	(31)			39				
Oregon State	(29)			45,(4	11)			
Utah State	-			(28),	32			
New Mexico	-			-				
Colorado State	-			(39)				
BYU	32,30)		(35),	(37),4	4		

Punting	no. yds avg lg tb fc i2050-	+ blk
WALE, Sean	30 134 45.0 58 1 16 11	7 0
Total	30 134 45.0 58 1 16 11	7 0
Opponents	47 189 40.2 59 0 20 23	9 0
• •		
Kickoffs	no. yds avg tb ob retn net	ydln
RAUSA, Tyler	42 26964.3 21 0	
Total	42 26964.3 21 025.439.1	25
Opponents	25 15763.0 14 120.540.8	24

Numbers in (parentheses) indicate field goal was made.

The Automated ScoreBook Boise State Overall Individual Statistics (as of Oct 21, 2016) All games

All Purpose	g	rush	rcv	pr	kr	ir	total	avg/g
McNICHOLS,	7	915	372	0	52	0	13391	191.3
SPERBECK,	7	17	810	0	0	0	8271	118.1
WILSON, Ce	7	0	500	17	87	0	604	86.3
ANDERSON,	7	-11	234	0	0	0	223	31.9
MATTISON,	7	103	34	0	0	0	137	19.6
MODSTER,	5	0	93	0	0	0	93	18.6
DHAENENS,	7	0	85	0	0	0	85	12.1
HORTON, Ty	7	0	0	0	0	85	85	12.1
MOXEY, Jon	7	0	0	0	66	0	66	9.4
DEMAS, Dev	6	57	5	0	0	0	62	10.3
BUTLER, Akil	7	33	6	18	0	0	57	8.1
KNIGHT, Jak	7	0	56	0	0	0	56	8.0
RICHARDSO	7	0	42	0	0	0	42	6.0
WOLPIN, Ry	7	33	0	0	0	0	33	4.7
BAGGETT, S	7	0	4	0	0	0	4	0.6
ROH, Jake	5	0	3	0	0	0	3	0.6
STUART, Th	2	2	0	0	0	0	2	1.0
RYPIEN, Bret	7	-8	0	0	0	0	-8	-1.1
TEAM	5	-14	0	0	0	0	-14	-2.8
Total	7	1127	2244	35	205	85	36965	528.0
Opponents	7	989	1559	86	533	154	33214	174.4

The Automated ScoreBook Boise State Overall Defensive Statistics (as of Oct 21, 2016) All games

			Ta	ickles		Sacks	Pass o	defense	Fumbles		blkd	
# Defensive Leaders	gp	ua	а	tot	tfl/yds	no-yds	int-yds	brup qbh	rcv-yds	ff	kick	saf
51 WEAVER, Ben	7	29	27	56	1.0-2			1	. .			
20 VALLEJO, Tanner	6	28	19	47	4.0-18	1.0-7		. 1				
44 LEE, Darren	7	29	15	44	6.5-16	3.0-8		1	. 1-19	1		
37 HARTSFIELD, C.	7	25	14	39	2.0-7			3				
3 JAMES, C.	6	25	11	36	2.0-7			1				
94 McCASKILL, Sam	7	20	10	30	10.5-44	5.0-31		4 1			1	
 MOXEY, Jonathan 	7	26	3	29	2.5-3			5				
8 FRAZIER, Jabril	7	19	6	25	5.0-35	4.0-35						
36 WHITLOCK, Blake	7	7	11	18	3.5-11	1.5-6		1				
55 MOA, David	7	9	8	17	7.0-32	6.5-32		3			1	
96 HOYTE, Elliot	7	9	6	15	4.0-16	1.5-5						
91 MILES, Durrant	7	8	6	14	2.5-8	1.0-5						
14 HORTON, Tyler	7	9	4	13			1-85	5				
38 VANDER ESCH, L.	4	10	2	12	1.5-7	1.0-7						
25 FORD, Raymond	7	6	6	12			1-0	4				
od PIERCE, DeAndre	7	6	3	9				1				
7 MARTARANO, J.	5	4	5	9								
27 HARRISON-DUCROS	5	5	2	7								
43 PROVENZANO, Joe	1	4	3	7								
24 MILES, Kameron	5	3	3	6								
oj NAWAHINE, Kekoa	7	2	4	6								
30 WOLPIN, Ryan	7	4	2	6								•
97 SILSBY, Austin	4	3	2	5	1.0-1							
33 PEREZ, Gabe	6	5		5	1.0-3							
53 WHITNEY, Sam	4	3	2	5								
98 LUI, Sonatane	6	1	4	5	0.5-3	0.5-3						
15 TYLER, Evan	3	3	1	4	1.5-7							
29 SUMNER-GARDNER	2	1	3	4	0.5-2							
17 COTTRELL, A.	7	1	2	3				•				
26 DEMAS, Devan	6	2	1	3			•	•				
31 SEIBOLD, Skyler	5	1	2	3				•				
87 DHAENENS, Alec	7	2		2						1		•
90 AUELUA, Daniel	7		2	2				2				
89 BARR, Brock	7	2		2			•	•				
58 MAEVA, Tyson	6		2	2								
4 RYPIEN, Brett	7	2		2				•				
42 COTA, Matt	7		1	1								
22 MATTISON, Alex	7	1		1				•				
5 COLLINGHAM, G.	7	1		1	0.5.4							
82 SPERBECK, T.	7		1	1	0.5-1			•				
16 POPE, Taylor	7	1		1				•				
41 HEFFNER, Will	3		1	1								
1 WILSON, Cedrick	7	1	104	11								
Total	7	317	194	511	57-223	25-139	2-85	31 2		2	2	
Opponents	7	271	180	451	34-129	9-58	5-154	14 8	8 6-0	6	1	