

Televised By

Color Analyst

Announcers:

Pregame Show:

Postgame Show:

Sideline Reporter

WYOMING

Sept. 5, 2016

Wyoming Football Contacts

Tim Harkins, Associate Athletics Director for Media Relations Nick Seeman, Assistant Media Relations Director

Week 2: Sat., Sept. 10, 2016 Memorial Stadium (86,047) Lincoln, Neb.

The Wyoming Cowboys

(1-0, 0-0 in the Mountain West Conference)

Head Coach: Craig Bohl (Nebraska '82) Overall Record: 111-50 (.689), 14th season Record at Wyoming: 7-18 (.280), 3rd season Conference Record: 53-36 (.596), 14th season

VS.

The Nebraska Cornhuskers (1-0, 0-0 in the Big Ten Conference)

Head Coach: Mike Riley (Alabama '75) Overall Record: 100-87 (.535), 16th season Record at School: 7-7 (.500), 2nd season Conference Record: 61-68 (.473), 16th season

Weekly Coach's Shows

TV-Radio Coverage

Television Information

Radio Broadcast Information

•Every Cowboy Football game is broadcast live on the 25 Affiliates of the Cowboy

•Flagship Station, KFBC 1240 AM,

•Begins one hour prior to kickoff

•Begins immediately after the game

Dave Walsh, Play-by-Play (33rd year)
Kevin McKinney, Color Analyst (19th year)
Reece Monaco, Sideline Reporter (6th year)

Play-by-Play Announcer Anish Shroff

The Cowboy Sports Network (CSN):

Sports Network

Cheyenne, Wyo.

ESPN2

Kelly Stouffer

Paul Carcaterra

"Craig Bohl Radio Show" Presented by Laramie GM Auto Center Show Time and Location

- 1. Altitude Chophouse and Brewery
- 2. Wednesdays from 7:00-8:00 p.m., M.T. Beginning Wednesday, Aug. 31, 2016

"Inside Wyoming Football With Craig Bohl"

- 1. Where and When You Can Watch the Show ROOT SPORTS
 - •Thursday, Sept. 8 show will air at 5:30 p.m.,M.T.
 - •Regularly Thursday nights at 6:00 p.m., M.T.
 - •Beginning Thursday, Sept. 3, 2015
- 2. The Show will also be available at GoWyo.com beginning on Friday mornings.

Weekly Media Events

Mondays

Wyoming Football Press Conference

- •Rochelle Athletics Center, WAR Room
- •Noon-12:20 p.m., Craig Bohl Press Conference
- •12:20-2:15 p.m., Requested Players and Asst. Coaches

<u>Tuesdays</u>

Interviews With Craig Bohl Before Practice

 Arrange with Tim Harkins of UW Athletic Media Relations

Interviews with Players Unavailable on Mondays

•Those players who were requested but weren't available on Mondays will be made available on Tuesdays. Arrange details with Tim Harkins

Wednesdays

Interviews With Craig Bohl Before Practice

Arrange with Tim Harkins

2016 Wyoming Football Schedule

		Score/	
<u>Date</u>	Opponent (Special Events)	Time (M.T.)	<u>Television</u>
Sat., Sept. 3	NORTHERN ILLINOIS (Hall of Fame) W 40	-34 (3OT)8:30 p.m	. CBSSN
Sat., Sept. 10	at Nebraska	10:00 a.m.	ESPN2
Sat., Sept. 17	UC DAVIS #	2:00 p.m.	GoWyo.com/MW.com
Fri., Sept. 23	at Eastern Michigan	5:30 p.m.	CBSSN
Sat., Oct. 1	at Colorado State*	TBA	ESPN Networks
Sat., Oct. 8	AIR FORCE* %	1:30 p.m.	ROOT SPORTS
Sat., Oct. 15	BYE Week		
Sat., Oct. 22	at Nevada*	TBA	ESPN Networks
Sat., Oct. 29	BOISE STATE* (Family Weekend)	5:00 p.m.	CBSSN
Sat., Nov. 5	UTAH STATE*	TBA	ESPN Networks
Sat., Nov. 12	at UNLV*	1:30 p.m.	ROOT SPORTS
Sat., Nov. 19	SAN DIEGO STATE*	1:30 p.m.	CBSSN
Sat., Nov. 26	at New Mexico*	TBA	ESPN Networks
Sat., Dec. 3	Mountain West Championship Game+	5:30 or 5:45 p.m.	ESPN or ESPN2
DOLD AND CA	DC 11:4- 11		

BOLD AND CAPS Indicate Home games

All times listed are Mountain Time

Additional game times will be announced at future dates.

UC Davis Special Events (Celebrate Energy Day/Ag Day/Fanfest/Buddy Walk)

% Air Force Game Special Events (Homecoming/Military Appreciation Day)

*Indicates Mountain West Conference games

+The Mountain West Football Championship Game will be played at the home stadium of the divisional champion with the highest national ranking.

Weekly Preview: Wyoming vs. Nebraska

- •The Wyoming Cowboys enter this week seeking their third consecutive win. UW defeated Northern Illinois 40-34 in triple overtime last Saturday, and ended the 2015 season with a 35-28 win over UNLV.
- •Wyoming and Nebraska will be meeting for the eighth time in history. The Cowboys will be looking for their first win in the series.
- •The last meeting between Wyoming and Nebraska came on Aug. 30, 2013, in Lincoln, Neb.. Wyoming scored first, taking a 7-0 lead in Memorial Stadium. After falling behind 37-21 in the fourth quarter, Wyoming scored the final 13 points of the game to pull to within three at 37-34 with 1:32 to play. The Pokes had one final possession to win the game but were unable to put together one final scoring drive.



University of Wyoming Fast Facts

Location: Laramie, Wyo. **Founded:** 1886

Enrollment: 13,551
President: Dr. Lau

President: Dr. Laurie Nichols
Athletics Director: Tom Burman
Colors: Brown & Gold
Nickname: Cowboys, Pokes
Conference: Mountain West
Stadium: Jonah Field

at War Memorial Stadium

Capacity: 29,181

Surface: FieldTurf Revolution

2016 Team Information

Offensive Scheme: Pro-Style, West Coast

Defensive Scheme: Tampa 2 (4-3)

Starters Returning: 17 Total

(8 Offense, 8 Defense, 1 Special Teams)

Starters Lost: 7 Total

(3 Offense, 3 Defense, 1 Special Teams)

Lettermen Returning: 44 Total

(21 Offense, 20 Defense, 3 Special Teams)

Lettermen Lost: 20 Total

(11 Offense, 8 Defense, 1 Special Teams)

Other Returners: 24 Total

(13 Offense, 11 Defense, 0 Special Teams)

2016 Signings: 23 Total

(10 Offense, 12 Defense, 1 Special Teams)

2016 Coaching Staff

Head Coach

Craig Bohl (Nebraska '82)

Offensive Coaching Staff

Offensive Coordinator/Quarterbacks

Brent Vigen (North Dakota State '98)

Running Backs/Fullbacks

Mike Bath (Miami of Ohio '01)

Offensive Line

Scott Fuchs (North Dakota State '95)

Wide Receivers

Mike Grant (Nebraska '93)

Defensive Coaching Staff

Defensive Coordinator/Linebackers

Steve Stanard (Nebraska '89)

Defensive Ends/Special Teams

AJ Cooper (North Dakota State '06)

Defensive Tackles

Pete Kaligis (Washington '94)

Defensive Pass Game Coordinator/Secondary

Curt Mallory (Michigan '92)

Cornerbacks

John Richardson (North Dakota St. '10

2016 Wyoming Team Notes

University of Wyoming Football



ESPN2 to Televise Saturday's Wyoming-

Nebraska Game: Saturday's Wyoming-Nebraska game will be televised on *ESPN2*. Kickoff is set for 10 a.m., M.T. (11 a.m., C.T.) from Lincoln, Neb.

Play-by-Play Announcer Anish Shroff

will describe the play-by-play action. He will be joined by color analyst **Kelly Stouffer** and sideline reporter **Paul Carcaterra**.



Josh Allen Earns Mountain West Offensive Player of

the Week Honor: Wyoming quarterback **Josh Allen** was named the Mountain West Conference Offensive Player of the Week on Monday after leading the Cowboys to a 40-34 triple overtime win against Northern Illinois last Saturday. Allen earned the honor in his first start of the 2016 season and only his second career start for the Cowboys.

Allen scored the winning touchdown on a spectacular seven-yard scramble in the third overtime to give Wyoming the home victory over NIU. Allen's game-winning touchdown came on a third-down and four play and was one of five third-down plays he converted into first downs or scores on the night. His third-down conversions included the seven-yard winning TD scamper, a 15-yard run, and pass completions of 14, 13 and five yards for first downs.

Against the Huskies, Allen completed 19 of 29 pass attempts (65.5 percent) for 245 yards, 2 TD passes and no interceptions. He also had 10 rushing attempts for 70 yards and one rushing TD (the game winning TD in the third overtime).

In the second half and overtime, Allen was spectacular completing 77.8 percent of his passes (14 of 18 passing) for 190 yards through the air.

The sophomore from Firebaugh, Calif., accounted for 315 yards in total offense, while leading the Pokes to 488 yards of total offense in the victory.

Allen connected with seven different receivers in the game, including two receivers who posted 100-yard receiving games. Senior **Tanner Gentry** ended with 104 yards receiving and one TD reception, and fellow senior **Jake Malhaurdt** had 106 yards.

Cowboys Attract Attention from ESPN With Week 1 Success: Wyoming attracted attention from ESPN this past weekend when College GameDay host **Desmond Howard** (@DesmondHoward) picked the Cowboys as his "Super Dog" pick to upset the favored Northern Illinois Huskies.

Following the Cowboys 40-34, triple overtime win over the Huskies, Cowboy quarterback **Josh Allen's** winning TD run was highlighted in the weekend's top plays at No. 9.

Making History -- Longest Game in Cowboy History: Last Saturday's 40-34, triple overtime victory over Northern Illinois was one of the most memorable in Wyoming history.

The game was the longest in school history at 4 hours and 14 minutes. It eclipsed a 53-45 triple overtime Wyoming victory over UNLV on Nov. 6, 2004 in Las Vegas. That 2004 win lasted 4 hours and three minutes.

Thunderstorms forced a one hour and 43-minute delay prior to the opening kickoff against Northern Illinois. The game was originally scheduled to kick off at 8:37 p.m., but was delayed until 10:20 p.m., which made it the latest kickoff in Wyoming Football history. The game ended at 2:34 a.m., making it the latest finish to a game in Cowboy history.

Balanced Offense: A more balanced offense was something the Wyoming Cowboys were striving for entering the 2016 season, and in the season opener against Northern Illinois they accomplished that. The Pokes rushed for 243 yards versus NIU and threw for 245 yards for a total of 488 yards of total offense.

Balanced Offense Part Two -- 100-Yard Cowboys: As part of the balanced offensive attack that Wyoming displayed in its 2016 season opener, there was also a good balance among individual Cowboys.

Junior running back **Brian Hill** recorded the 12th 100-yard rushing game of his career, with 125 yards against Northern Illinois.

Senior wide receivers **Jake Maulhardt** and **Tanner Gentry** had 106 and 104 yards receiving, respectively against the Huskies.

Key Stats: Among the key stats for the Wyoming Cowboys in their season-opening win over Northern Illinois were:

- •Wyoming controlled the ball, possessing it 35 minutes and 39 seconds to NIU's 24:21.
- •The Cowboys did not commit a turnover, while coming up with a critical turnover in overtime
- •UW did not allow a single sack of quarterback Josh Allen.



Taking a Stand: The Wyoming Defense took a stand on Saturday night. The Cowboy defenders allowed Northern Illinois to convert only 5 of 18 third-down attempts on the night, and came up with the only turnover of the game in the first overtime on a fumble recovery by freshman linebacker **Logan Wilson.** Wilson made that recovery at the four-yard line in the first overtime, ending a Northern Illinois threat.

Then in the third overtime, the Cowboy defense came up with a huge stop of the NIU offense, giving the ball back to the Cowboys for what would be the eventual game-winning possession.

Pokes Looking for Third Consecutive

Win: The Wyoming Cowboys will be looking for their third consecutive win when they travel to Lincoln, Neb., this Saturday to face Nebraska, UW ended the 2015 season with a 35-28

home win over UNLV, and began 2016 with last Saturday's 40-34 victory over Northern Illinois.

Nebraska Cowboys: Their are currently four scholarship players for the Wyoming Cowboys who hail from the state of Nebraska.
Those four Nebraska Cowboys are:

•Youhann Ghaifan, RFr., DT

Grand Island, Neb. (Central Catholic) Played in his first game vs. Northern Illinois and had 1 pass breakup

•C.J. Johnson, RFr., WR

Bellevue, Neb. (Bellevue West) Played in his first game vs. Northern Illinois and had 1 reception for 7 yards

•Trevor Meader, Sr., DE

Lincoln, Neb. (Wayne State College/Lincoln Southwest H.S.)

Redshirting the 2016 season after re-injuring a knee in 2016 spring practice.

•Gavin Rush, Fr., OG

Phillips, Neb. (Aurora)

Started at left guard as a true freshman in the 2016 season opener vs. Northern Illinois

Building the O-Line With True Freshmen Continues in 2016: For

the third consecutive season, the Wyoming Cowboys have a true freshman starting on the offensive line. This year's true freshman starter is left guard **Gavin Rush**. Rush started the 2016 season-opening game vs. Northern Illinois. A year ago in 2015, the Pokes had two true freshmen start games. **Zach Wallace** started the last 10 games at right tackle and is now the Cowboys' starting left tackle.. **Kaden Jackson** started two games at right guard in 2015, and is now UW's regular starter at that position.

In 2014, **Ryan Cummings** started the final seven games of that season at left tackle. He started all 12 games at left tackle in 2015, and is currently the Pokes starting right tackle.

UW center **Chase Roullier** is the only current Cowboy starter to have redshirted his freshman season, which was back in 2013. Since that time, he has started 28 games, including the last 27 consecutive.

WWW.GoWyo.com

2016 Wyoming Team Notes

University of Wyoming Football

Family Affair: Wyoming has two Cowboys whose fathers played football at the University of Nebraska.

- Dan Wingard, the father of Cowboy sophomore free safety Andrew Wingard, was a punter at Nebraska from 1983-85.
- •Clester Johnson, father of UW redshirt freshman wide receiver C.J. Johnson, played wingback for the Huskers from 1993-95.
- •According to Gatorade archives, Clester and C.J. Johnson became the first father-son tandem to ever both be named Gatorade Players of the Year during their senior years in high school. They both played at Bellevue West High School in Bellevue, Neb. Clester won the award in 1991. C.J. was the Nebraska Gatorade Player of the Year in 2014.
 - •Andrew Wingard was named the state of Colorado Gatorade Player of the Year in 2014.
- •The younger Wingard and the younger Johnson also have been roommates for each of the past two years at Wyoming.

Former Huskers on Cowboy Sideline: Not only are there ties to Nebraska for players on the Wyoming football team, but there are ties to Nebraska on the Wyoming coaching staff.

Cowboy head coach **Craig Bohl** grew up in Lincoln, Neb., and was a reserve defensive back for the Huskers from 1977 to 1979. He served as a graduate assistant with the Nebraska football program from 1981-83. In 1995, Bohl returned to his alma mater coaching the NU linebackers from 1995 to 1999. During that time, Nebraska captured two national championships in 1995 and '97. Bohl was elevated to defensive coordinator at NU from 2000-02 and continued to coach the linbackers those three seasons.

Current Wyoming defensive coordinator **Steve Stanard** also played at Nebraska from 1986-87. Stanard served as a student assistant coach for his alma mater in 1988, and was a graduate assistant coach from 1989-90.

Wyoming's newest assistant coach, **Mike Grant** who coaches the Cowboy wide receivers, played quarterback for the Huskers from 1988-92. He was a recruiting assistant for Nebraska in 1993, and was a graduate assistant from 1994-96.

The Legacy of Bob Devaney Looms Large Over Both the Wyoming and Nebraska Football Programs: The common thread that binds the history of Wyoming Cowboy Football and Nebraska Cornhusker Football together is Bob Devaney.

Devaney was head coach at Wyoming from 1957-61. He is still the winningest coach in Wyoming history in terms of winning percentage. Devaney won 75.0 percent of his games at Wyoming, posting a 35-10-5 record in five seasons. He led Wyoming to four conference titles (two Skyline Conference outright championships in 1958 and '59, and two co-championships in 1960 and '61).

His 1958 squad went 8-3 and captured the Sun Bowl Championship.

In 1959, the Cowboys compiled a 9-1 record and ended the season ranked No. 16 in the final Associated Press poll.

The 1960 Cowboy team posted an 8-2 record, and in 1961 the Pokes were 6-1-2 and concluded the year ranked No. 17 in the final United Press International poll.

Devaney took over as head coach at Nebraska in 1962. For the next 11 years, Devaney led the Cornhuskers to eight Big Eight Conference titles, a 101-20-2 (.829) record and back-to-back National Championships in 1970 and '71. After the 1972 season, Devaney retired with a 136-30-7 (.806) record as a head coach, making him the winningest active coach in the nation at the time he retired

Wyoming-Nebraska Series Dates Back to 1934: The University of Wyoming and University of Nebraska first played each other in football back in 1934, and have played seven previous times in the two schools' histories. Nebraska has won each of the previous seven meetings

One of the five previous meetings between the Cowboys and Huskers featured Nebraska head coach **Bob Devaney** coaching against his former team, Wyoming, in 1968. Devaney was Wyoming's head coach for five seasons from 1957-61. He left Wyoming to take the head-coaching position at Nebraska where he coached for 11 seasons from 1962-72.

The last two times Wyoming faced Nebraska in Lincoln were in 1994 and 2013. Wyoming, gave the Huskers all they could handle in 1994 before falling by 10 points, 42-32, to the eventual National Champions. In 2013, the Cowboy lost by three points 34-37.

<u>Date</u>	Site of Game	Final Score
Sept. 29, 1934	at Lincoln, Neb.	L 0-50
Sept. 14, 1968	at Lincoln, Neb.	L 10-13
Sept. 10, 1983	at Lincoln, Neb.	L 20-56
Sept. 8, 1984	at Lincoln, Neb.	L 7-42
Oct. 1, 1994	at Lincoln, Neb.	L 32-42 (Nebraska went on to win National Championship)
Sept. 24, 2011	in Laramie, Wyo.	L 14-38
Aug. 30, 2013	in Lincoln, Neb.	L 34-37

2016 Wyoming Honors Candidates

University of Wyoming Football





Brian Hill

Junior, Running Back, 6-1, 219 Belleville, III. (Belleville West)

- •2016 Maxwell Award Watch List
- •2016 Doak Walker Award Watch List
- •2016 Preseason First Team All-Mountain West As Selected by MW Media and Athlon Sports
- •2016 Preseason First Team All-Mountain West As Selected by College Sports Madness
- •2015 Semifinalist for Doak Walker Award
- •2015 First Team All-Mountain West As Selected by Phil Steele
- •2015 Second Team All-Mountain West As Selected by MW Head Coaches and Media

Chase Roullier

Senior, Offensive Guard, 6-4, 315 Savage, Minn. (Burnsville)

- •2016 Outland Award Watch List
- •2016 Rotary Lombardi Award Watch List
- •2016 Preseason First Team All-Mountain West As Selected by MW Media and Athlon Sports
- •2016 Preseason First Team All-Mountain West As Selected by College Sports Madness
- •2015 Second Team All-Mountain West As Selected by MW Head Coaches and Media
- •2015 Third Team All-Mountain West As Selected by Phil Steele

Andrew Wingard

Sophomore, Free Safety, 6-0, 207 Arvada, Colo. (Ralston Valley)

- •2016 Jim Thorpe Award Watch List
- •2016 Preseason First Team All-Mountain West As Selected by MW Media and Athlon Sports
- •2016 Preseason First Team All-Mountain West As Selected by College Sports Madness
- •2015 Second Team All-Mountain West As Selected by MW Head Coaches and Media
- •2015 Second Team All-Mountain West As Selected by Phil Steele

Tanner GentrySenior, Wide Receiver, 6-2, 215

Aurora, Colo. (Grandview)

- •2016 Preseason Second Team All-Mountain West As Selected by Athlon Sports
- •2016 Preseason Second Team All-Mountain West As Selected by College Sports Madness
- •2015 Biletnikoff Award Watch List

Ethan Wood Senior, Punter, 6-3, 176

Colorado Springs, Colo. (Liberty)

- •2016 Ray Guy Award Watch List
- •2015 Ray Guy Award Watch List



University of Wyoming Athletics Online

GoWyo.com
Follow Us on Twitter
@wyoathletics and @wyo_football



Follow Us on Facebook facebook.com/wyoathletics and facebook.com/wyofootball



University of Wyoming Ticket Information

Tickets to University of Wyoming Football games may be purchased either online or over the phone. For Online Ticket Purchases, go to www.GoWyo.com or call (877) WYO-FAN1, (877) 996-3261 or (307) 766-4850.

University of Wyoming Media Relations <u>Staff</u>

Contacts for Football

Tim Harkins

Associate Athletics Director

Office: (307) 766-2256 Cell: (307) 760-7847 E-Mail: tharkins@uwyo.edu

Nick Seeman

Assistant Media Relations Director

Office: (307) 766-5516 Cell: (612) 741-0550 E-Mail: nseeman@uwyo.edu

Media Relations Staff

Director of Media Relations:

Amv Dambro

Director of Media Relations:

Amil Anderson

Assistant Media Relations Director:

Lincoln Mansch

Media Relations Office Manager:

Diane Dodson

Graduate Assistant:

TBA

 Media Relations Phone:
 (307) 766-2256

 Media Relations FAX:
 (307) 766-2346

 Press Box Phone:
 (307) 766-2222

Mailing Address:

Athletics Media Relations Office University of Wyoming Department 3414, 1000 E. University Ave. Laramie, WY 82071

Overnight Shipping Address:

Athletics Media Relations Office University of Wyoming 16th and Gibbon Streets Laramie, WY 82071

Dennis Trapani, Video Contact for Media

Office: (307) 766-6982 Cell: (307) 871-0580 E-Mail: dtrapani@uwyo.edu



2016 Wyoming Team Notes

University of Wyoming Football



Rushing Yards per Carry

Brian Hill Returns as One of the Nation's Leading Rushers

in 2016: Cowboy junior running back **Brian Hill** enters the 2016 season as one of the nation's top returning rushers, ranking No. 6 nationally in 2015 among a talented group of returning running backs.

He concluded his sophomore season of 2015 ranked No. 1 in the Mountain West and No. 8 in the NCAA in average yards rushing per game, 135.9 and was No. 9 in the NCAA in total rushing yards, with 1,631. Hill also ranked 13th in the NCAA in all-purpose yards, averaging 146.9 yards per game.

He was one of only 11 players nationally to be selected as a semifinalist for the 2015 Doak Walker Award, which is presented annually to the premier running back in college football.

No. 42

Average

2016 Nation's Leading Returning Rushers Based on Average Yards per Game in 2015

	Net	Number	Per Game	
	Rushing	of	Rushing	
Individual, School, 2016 Class	Yards	Games	Average	
1. Leonard Fournette, LSU, Jr.	1,953	12	162.8	
2. Christian McCaffrey, Stanford, Jr	2,019	14	144.2	
3. Royce Freeman, Oregon, Jr.	1,836	13	141.2	
4. Dalvin Cook, Florida State, Jr.	1,691	12	140.9	
5. Larry Rose III, N.M. State, Jr.	1,651	12	137.6	
6. Brian Hill, Wyoming, Jr.	1,631	12	135.9	
Brian Hill's 2015 Rankings	Average		MW Rank	NCAA Rank
Rushing Yards per Game	135.9 yards per	game	No. 1	No. 8
Total Rushing Yards	1,631 rushing ya	irds	No. 2	No. 9
All-Purpose Yards per Game	146.9 yards per	game	No. 4	No. 13

Hill Breaks UW Single-Season Rushing Record, Becomes First Cowboy to Rush for Over 1,500 and Over 1,600 Yards in a Single Season: Brian Hill

5.80 yards per carry

concluded his fantastic sophomore season rushing for 232 yards in the 2015 season finale versus UNLV on Nov. 28. In that game, Hill broke the Wyoming single-season rushing record. He ended the season with 1,631 rushing yards to become the first Cowboy to surpass the 1,500 and 1,600-yard marks in a single season. Hill's 1,000-yard season marks only the 11th time in school history that a Cowboy has rushed for 1,000 yards.

Here are Wyoming's top single-season rushing performances.

Play	<u>'er</u>	<u>Season</u>	<u>Yards</u>	Att.	Per Carry	<u>TDs</u>
1.	Brian Hill	2015	1,631	281	5.8	6
2.	Ryan Christopherson	1994	1,455	300	4.9	10
3.	Gerald Abraham	1987	1,305	238	5.5	13
4.	Devin Moore	2008	1,301	249	5.2	7
5.	Myron Hardeman	1977	1,165	186	6.3	9
6.	Dabby Dawson	1988	1,119	151	7.4	9
7.	Marques Brigham	1998	1,114	259	4.3	9
8.	Jim Crawford	1956	1,104	200	5.5	13
9.	Ryan Christopherson	1993	1,042	222	4.7	10
10.	Dwight Driver	1992	1,027	229	4.5	11
11.	Dabby Dawson	1989	1,005	182	5.5	6

Hill and Wick Could Become the Greatest Running-Back Tandem in School

History: Wyoming running backs **Brian Hill** and **Shaun Wick** enter this week as one of the most productive running-back tandems in school history. In fact, the two trail only **Devin Moore** and **Wynel Seldon** as the greatest running-back tandem to every play at Wyoming. See Wyoming's career rushing leaders below.

Wyoming's Career Rushing Leaders						
Rk.	<u>Player</u>	<u>Years</u>	<u>Yards</u>	Att.	Avg./Att.	<u>TDs</u>
1.	Devin Moore	2005-08	2,963 (+411)	553	5.4	15
2.	Ryan Christopherson	1991-94	2,906 (+354)	585	5.0	19
3.	Wynel Seldon	2005-08	2,672 (+120)	636	4.2	22
4.	Marques Brigham	1995-98	2,605 (+53)	595	4.4	25
5.	Brian Hill	2014-Present	2,552	459	5.6	15
6.	Gerald Abraham	1984-87	2,278	456	5.0	17
7.	Derek Armah	2000-03	2,190	572	3.8	15
8.	Kevin Lowe	1981-84	2,188	327	6.7	26
9.	Shaun Wick	2012-Present	2,198	434	5.1	20
10.	Walt Goffigan	1980-83	2,167	448	4.8	26
11.	Alvester Alexander	2009-11	2,127	477	4.5	Page 5

WYOMING

FOOTBALL 2016

Brian Hill Selected One of 11
Semifinalists for 2015 Doak Walker
Award, Only Group of Five Running
Back Selected as Semifinalist: The PwC
SMU Athletic Forum announced on Wednesday,
Nov. 18 the 11 semifinalists for the 2015 Doak
Walker Award. Among the 11 semifinalists
was University of Wyoming sophomore running
back Brian Hill. The Doak Walker award is
presented annually to the nation's premier
college running back.

Hill joined 10 of the nation's other top running backs as semifinalists for the 2015 honor. Hill was the only running back from a Group of Five school to be named a semifinalist for the 2015 Doak Walker Award.

Hill was one of five sophomores and one of nine underclassmen vying for the honor. The sophomore from Belleville, Ill., set a new University of Wyoming single-season record rushing for 1,631 yards in 2015. He ended his sophomore season with 2,427 career rushing yards, which ranks him No. 5 all-time in school history.

Members of the Doak Walker Award National Selection Committee cast their votes to determine the 2015 finalists, which were announced on Tue., Nov. 24. The 2015 Doak Walker Award recipient was Derrick Henry of Alabama. His selection was announced live on The Home Depot College Football Awards on Thu., Dec. 10, on ESPN. The Doak Walker Award Presentation Banquet was held in Dallas on February 19, 2016.

The National Selection Committee consists of past recipients, former NFL All-Pro and college All-America running backs, media members and selected special representatives.


The Award is named after three-time SMU All-America running back and 1948 Heisman Trophy winner Doak Walker. Walker, who also punted, returned kicks and kicked extra points, led the Mustangs to two Southwest Conference Championships. He was drafted by the Detroit Lions and led the league in scoring his rookie year. During his six years with the Lions, he led the team to two NFL championships and was chosen All-Pro four times. Walker is a member of both the College and Pro Football Halls of Fame. The 2015 recipient was the 26th in the history of the award.

2015 DOAK WALKER AWARD SEMIFINALISTS

<u>Player (Class), School</u> Brian Hill (So.), Wyoming

Devontae Booker (Sr.), Utah
Alex Collins (Jr.), Arkansas
Dalvin Cook (So.), Florida State
Ezekiel Elliott (Jr.), Ohio State
Leonard Fournette (So.), LSU (Finalist)
Royce Freeman (So.), Oregon
Derrick Henry (Jr.), Alabama (Winner)
Shock Linwood (Jr.), Baylor
Christian McCaffrey (So.), Stanford (Finalist)
C.J. Prosise (Sr.), Notre Dame

2016 Wyoming Team NotesUniversity of Wyoming Football



Andrew Wingard

Wyoming's Andrew Wingard Named First Team Freshman All-American, One of Only 29 Freshmen Selected by FWAA:

The Football Writers Association of America (FWAA) selected Wyoming free safety **Andrew Wingard** as one of only 29 freshmen in the nation to be named to the 2015 FWAA Freshman All-America Team. The FWAA selected 12 players on offense, 12 on defense and five on special teams to the 2015 FWAA Freshman All-America Team.

"Andrew (Wingard) had an outstanding season for us this past year, and we appreciate the Football Writers Association recognizing him for his play," said Wyoming head coach **Craig Bohl**. "It is a great honor for him to be mentioned among the top freshmen in the nation. Andrew plays the game of football with great passion. He combines his athleticism with a relentless work ethic and excellent leadership skills. He is the type of young man that we are looking to recruit as we continue to build the Wyoming Football program."

Wingard, who started at free safety as a true freshman, led the Cowboys in total tackles, with 122. He ranked 12th in the nation in tackles and No. 2 in the Mountain West Conference, averaging 10.2 tackles per game. The native of Arvada, Colo., averaged 6.9 solo tackles per game to rank No. 4 in the nation and No. 1 in the Mountain West.

Wingard became the first Wyoming freshman to exceed 100 tackles in a single season (122). His 122 total tackles rank as the 15th best single-season total in school history.

The true freshman recorded seven double-figure tackles games in the first 12 games of his career. He had a single-game best 16 tackles at San Diego State, 15 tackles at Utah State, 12 vs. Washington State and Eastern Michigan, 11 vs. Boise State and Colorado State and 10 at Air Force. He intercepted his first career pass versus Colorado State. He also was credited with 7.0 tackles for loss in 2015.

Wingard played his high school football at Ralston Valley High School in Arvada, Colo. He was coached in high school by Matt Loyd. His parents are Dan and Missy Wingard. His father was a three-year letterman as a punter at the University of Nebraska from 1983-85.

Brian Hill Set Two School Single-Season Rushing Records in 2015: Cowboy sophomore running back **Brian Hill** set two new Wyoming single-season rushing records in 2015.

- •Hill averaged 135.9 rushing yards per game in 2015 to break the Wyoming single-season record of 121.3 yards per game set by **Ryan Christopherson** in 1994.
- •Hill also rushed for 1,631 yards in 2015 to break the school record of 1,455 rushing yards, also set by Christopherson in 1994.
 - •Hill's 281 carries in 2015 ranks second only to Christopherson's 300 rushing attempts in 1994.
- •Hill's 35 carries in the 2015 season finale vs. UNLV fell only two rushing attempts shy of Christopherson's record 37 carries vs. NE Louisiana in 1994 and Steve Cockreham's 37 carries vs. Arizona State in 1972.

Sophomore Hill Ranked 41st Among NCAA Active Career Rushing Leaders

in 2015: Only a sophomore, Wyoming's **Brian Hill** ranked among the NCAA's active leaders in career rushing yards at the end of the 2015 season. Hill ranked **No. 41** among active FBS players, with 2,427 yards. Among 2015 underclassmen, Hill ranked 19th in the NCAA in career rushing yards. UW's **Shaun Wick** ranked 58th among active players in career rushing, with 2,179.

Shaun Wick Named to 2015 Doak Walker Award Watch List: Wyoming senior running back Shaun Wick was selected to the 2015 Doak Walker Award Watch List prior to the 2015 season. It was the first time in Wick's career that he was named to the list. The PwC SMU Athletic Forum announced the preseason candidates for the 2015 Doak Walker Award. The award is presented annually to the nation's premier college running back.

A native of Oxnard, Calif., Wick entered the 2015 season, with 2,082 career rushing yards. He rushed for only 97 yards in 2015, prior to suffering a season-ending injury in the fourth game of the season.

He was granted a medical hardship by the NCAA following the 2015 season, allowing Wick to come back and play for the Cowboys in 2016.

He will enter the 2016 season ranked No. 9 in Wyoming history in career rushing yards, with 2,179. He ranks eighth in career rushing touchdowns at Wyoming, with 20. Wick had an outstanding junior season in 2014 despite missing three games with a broken hand. He rushed for 753 yards on the year averaging 83.7 yards per game. He ranked fourth in the Mountain West and 21st in the nation in average yards per carry (5.98 yards per carry) in 2014. Wick recorded four 100-yard rushing games as a junior, including: 134 rushing yards against Montana; 122 rushing yards at national runner-up Oregon; 121 yards at Hawai'i; and 111 yards rushing versus Florida Atlantic.

His sophomore season, Wick had a breakout season, finishing with 979 yards and nine rushing TDs. He averaged 82 yards per game, and posted the third-best rushing day in Cowboy history with 234 yards and a score against San Jose State. Wick had four 100-yard rushing games as a sophomore. In addition to his 234 at San Jose State, he rushed for 116 versus New Mexico, 110 at Idaho and 101 at Nebraska.



Andrew Wingard Made His Mark at Wyoming and on a National Level as a True Freshman: As a true freshman free safety in 2015 Andrew Wingard made an immediate impact at Wyoming and on a national level.

•Wingard was one of only 29 freshmen in the nation to be named to the 2015 Football Writers Association of America (FWAA) Freshman All-America Team. The FWAA selected 12 players on offense, 12 on defense and five on special teams to its Freshman All-America Team.

•He earned Second Team All-Mountain West Conference honors as a true freshman.

•Wingard led Wyoming in total tackles in 2015, with 122, and in solo tackles with 83.

•He ranked No. 2 in the Mountain West Conference and No. 12 in the nation in tackles, averaging 10.2 per game.

•Wingard averaged 6.9 solo tackles per game to rank No. 1 in the Mountain West and No. 4 in the NCAA.

•He recorded seven double-figure tackle games in the first 12 games of his career.

•Wingard took over as that starter at free safety in the second game of his freshman season.

Six Current Wyoming Cowboys Have Recorded Double-Figure Tackle

Games in Their Careers: Six current Wyoming Cowboys have recorded double-figure tackle games during their Wyoming careers. Those individuals are:

Player, Date and Opponent Marcus Epps, fs	<u>Tackles</u>
Nov. 7, 2015, vs. Colorado State	
Oct. 30, 2015, at Utah State	13 tackles
Sept. 5, 2015, vs. North Dakota Nov. 28, 2015, vs. UNLV	11 tackles 10 tackles
Tim Kamana, Ib	
Oct. 18, 2014, vs. San Jose State	10 tackles
D.J. May, Jr., lb	
Oct. 24, 2015, at Boise State	14 tackles
Chavez Pownell Jr., ss	
Sept. 5, 2015, vs. North Dakota	16 tackles
Lucas Wacha, Ib	
Sept. 26, 2015, vs. New Mexico	13 tackles
Oct. 19, 2013, vs. Colorado State	
Nov. 7, 2015, vs. Colorado State	
Nov. 22, 2014, vs. Boise State	12 tackles
Sept. 7, 2013, vs. Idaho	11 tackles
Sept. 12, 2015, vs. Eastern Mich.	
Sept. 21, 2013, at Air Force	10 tackles
Andrew Wingard, fs	
Nov. 14, 2015, at San Diego State	16 tackles
Oct. 30, 2015, at Utah State	15 tackles
Sept. 3, 2016, vs. Northern Illinois	
Sept. 19, 2015, at Washington St	
Sept. 12, 2015, vs. Eastern Mich.	12 tackles



Nov. 7, 2015, vs. Colorado State 11 tackles

11 tackles

10 tackles

Oct. 24, 2015, at Boise State

Oct. 10, 2015, at Air Force

2016 Wyoming Team Notes

University of Wyoming Football

Wacha and Wingard Led the Way for Cowboy Defense in 2015: The Wyoming defense was led by junior linebacker Lucas Wacha and freshman safety Andrew Wingard in 2015. Wingard and Wacha were UW's two leading tacklers, with 122 and 96 tackles, respectively. They also ranked among the tackle leaders at their positions in the MW in 2015.

ΝζΔΔ

			IVIVVC	INCAA
<u>Player</u>	Statistical Category	<u>Average</u>	Rank	<u>Rank</u>
Andrew Wingard	Solo Tackles	6.9 per game	No. 1	No. 4
Andrew Wingard	Total Tackles	10.2 per game	No. 2	No. 12
Lucas Wacha	Total Tackles	8.7 per game	No. 5	No. 44
		Mountain West Ra	ank	Tackles per
<u>Player</u>	Position Group	at Position in Tack	<u>les</u>	Game Average
Andrew Wingard	Defensive Backs	No. 1		10.2 per game
Lucas Wacha	Linebackers	No. 4		8.7 per game

Andrew Wingard Joins 100-Tackle Club, Becomes First Freshman in School History With 100 Tackles in a Single Season: Wyoming true freshman free safety Andrew Wingard was credited with 16 tackles at San Diego State on Nov. 14, 2015, to surpass the 100-tackle mark for the 2015 season. He became the first freshman in school history to record 100 tackles in a single season. His 122 tackles to end the year ranks as the 15th best single season in school history.

Wyoming Players with 100 Career Tackles in a Single Season (Dating Back to the 1966 Season When Defensive Stats Began Being Compiled)

	-		Solo	Assisted	Total
Play	er, Class and Position	Season	Tackles	<u>Tackles</u>	Tackles
1.	Galand Thaxton, Jr., lb,	1986	95	63	158
2.	John Salley, Sr., fs	1982	77	66	143
	Galand Thaxton, Sr., lb	1987	80	63	143
4.	Chris Prosinski, Jr., fs	2009	71	69	140
5.	Bruce Mowry, Sr., lb	1984	89	50	139
6.	Jim Talich, Jr., lb	1996	82	56	138
7.	Brian Brown, Jr., lb	1997	95	41	136
8.	Al Duyn, Jr., s	1973	77	57	134
	Jordan Stanton, Jr., lb	2013	71	63	134
10.	Gabe Knapton, So., lb	2009	35	93	128
11.	Marqueston Huff, Sr., fs	2013	74	53	127
	Paul Nunu, Sr., lb	1976	90	37	127
13.	Tyler Gottschalk, Jr., lb	2002	63	62	125
14.	Jay Jenkins, Sr., lb	1996	73	51	124
15.	Andrew Wingard, Fr., fs	2015	77	36	122
16.	Bruce Mowry, Jr., lb	1983	76	45	121
	Jim Talich, Sr., lb	1997	73	48	121
18.	Frank Erzinger, Sr., lb	1973	77	42	119
19.	Brian Hendricks, So., lb	2009	36	80	116
20.	Ken Fantetti, Sr., Ib	1978	73	42	115
	Kwabena Peprah, Sr., Ib	2000	74	41	115
22.	Al Duyn, So., s	1972	71	41	112
	Ken Fantetti, Jr., lb	1977	86	26	112
24.	Paul Chytka, Sr., dt	1984	50	59	109
	John Salley, So., fs	1980	64	45	109
	Mike Schenbeck, So., Ib	1986	70	39	109
27.	Chris Prosinski, Sr., fs	2010	66	42	108
28.	Scott Hanser, Sr., Ib	1987	52	54	106
	Weston Johnson, Sr., Ib	2009	43	63	106
	Ghaali Muhammad, Sr., Ib	2012	71	35	106
	John Salley, Jr., fs	1981	55	51	106
	Mike Schenbeck, Jr., lb	1987	55	51	106
33.	Tyler Gottschalk, Sr., lb	2003	53	52	105
	Brian Hendricks, Sr., lb	2011	55	50	105
	Dave Ingram, Sr., ss	1984	47	58	105
36.	Joe Marion, Jr., lb	1974	42	62	104
37.	Brian Brown, So., lb	1996	75	28	103
	Korey Jones, Sr., lb	2012	49	54	103
	Jim Talich, So., lb	1995	58	45	103
40.	Jared Jarnagin, Sr., lb	1999	65	37	102
	Jeff Knapton, Sr., dt	1987	71	31	102
	Matt Lehning, Sr., fs	1999	66	36	102
	Luke Ruff, Jr., fs	2011	54	48	102
	Ed Schmidt, Sr., s	1972	79	23	102
4.0	Nate Young, Jr., fs	2002	52	50	102
46.	Leo Caires, Sr., Ib	2001	57	44	101
	Ward Dobbs, Sr., Ib	2008	51	50	101
	Jason Holanda, Sr., lb	1995	61	40	101
ΕO	Mark Nzeocha, Jr., lb	2013	64 4E	37	101
50.	Mick Carter, Sr., Ib	1971	45 77	55 22	100
	Patrick Chukwurah, Sr., de/lb	2000	77 63	23	100
	Pat Rabold, Jr., dt	1987	0.5	37	100

WYOMING

FOOTBALL 2016

Dynamic Duo at Wide Receiver -- Gentry and Maulhardt Form One of the Mountain West's Most Productive Receiving Duos: An area of the Cowboy offense that emerged during the 2015 season was the receiving corps -particularly wide receivers Tanner Gentry and Jake Maulhardt. Both return for their senior seasons in 2016.

•Gentry and Maulhardt were among the most productive receiving tandems in the Mountain West in 2015 in terms of receiving yards, averaging a combined 151.3 receiving yards per game.

•Gentry missed the last five games, and so didn't play in enough games to be ranked in MW or NCAA rankings. But his season average of 96.9 yards per game would have ranked No. 2 in the league and No. 16 in the nation.

•Maullhardt ranked No. 7 in the MW in receiving yards (54.4 yards per game).

•Gentry averaged 5.29 receptions per game, which would have ranked him No. 5 in the MW and No. 51 in the nation.

•Maulhardt averaged 4.75 catches per game and was No. 6 in the MW and No. 74 in the NCAA

•Maulhardt had eight TD receptions in 2015 to rank No. 2 in the conference and No. 37 nationally. Gentry had four TD catches.

•Gentry had three 100-yard games in 2015 -- 176 vs. North Dakota, 130 vs. New Mexico and 127 at Washington State.

•Maulhardt had two 100-yard games in 2015 -- 113 yards at Washington State and 107 at San Diego State.

Maulhardt Ranked No. 2 in the Mountain West in Receiving

Touchdowns: Wyoming wide receiver **Jake Maulhardt** finished the 2015 season with eight receiving touchdowns to rank No. 2 in the Mountain West and 37th in the NCAA in receiving touchdowns.

He had one streak of catching at least one touchdown pass in four consecutive games on versus Air Force, Nevada, Boise State and Utah State. Maulhardt caught two TD passes at Air Force, one against Nevada, one at Boise State and two at Utah State before not scoring vs. CSU. Earlier in the season, he caught his first TD pass of the season at Washington State, giving him seven for the season. He caught his eighth TD in the season finale vs. UNLV.

Gentry Part of Second Longest Pass

Play in School History: Wide receiver Tanner Gentry was part of the second longest pass play in school history in the 2015 season opener vs. North Dakota. Gentry caught a 92-yard touchdown pass from redshirt senior quarterback Cam Coffman for Wyoming's first TD of the season. The only longer pass play in school history was a 93-yard TD pass from Brett Smith to Robert Herron versus San Jose State in 2013.

2016 Wyoming Team Notes

University of Wyoming Football



Tanner Gentry Was Named to the 2015 Biletnikoff Award Watch List, But Suffered Season-Ending Shoulder Injury in Week 7 vs. Nevada: Wyoming wide receiver Tanner Gentry was added to the 2015 Biletnikoff Award watch list based on his outstanding play through Week 7 of the 2015 season. The Tallahassee Quarterback Club Foundation, Inc., creator and sponsor of the Biletnikoff Award, made the announcement. The Biletnikoff Award is presented annually to the college

Gentry caught 37 passes for 678 yards in the seven games he played in the 2015 season. Gentry recorded three 100-yard receiving games through the first seven games of this season. He had 176 yards vs. North Dakota, 127 at Washington State and 130 vs. New Mexico. This was the

first time in his career that Gentry was named to the Biletnikoff Award watch list.

football season's outstanding receiver.

The Biletnikoff Award was founded in 1994 and is a season, not career, award. Former University of Wyoming Cowboy **Marcus Harris** was the recipient of the award for the 1996 season.

Tanner Gentry Returns for Senior Season After Suffering Season-Ending

Injury in 2015: Wide receiver **Tanner Gentry** was having an outstanding season prior to suffering a shoulder injury against Nevada. He didn't play in enough games (only 7 of UW's 12 games) to rank in MW or NCAA rankings. His numbers through the first seven games of the season were outstanding. His average of 96.9 yards per game would have ranked No. 2 in the Mountain West and No. 16 in the NCAA in receiving yards for the season if he had played in just two more games (75% of Wyoming's games for the season).

In the conference opener versus New Mexico, Gentry caught nine passes for 130 yards and had one touchdown reception. He enjoyed the best game of his career in the 2015 season opener versus North Dakota where he set a career high with 176 receiving yards. He also tied his career high in receptions with nine catches, and set a personal best in all-purpose yardage with 205 all-purpose yards, including 29 yards in punt returns to go with his 176 receiving yards.

He followed up that performance with seven receptions for 127 yards and one TD at Washington State.

While Gentry did not play in the required 75 percent of his team's games to be ranked in NCAA or MW average rankings this season, he did still rank in two Mountain West statistical categories based on raw totals.

Individual Category	Average	MWC Rank
Total Receiving Yards	678	No. 7
Receiving TDs	4 total receiving TDs	No. 17



Ethan Wood Selected as Candidate for Ray Guy Award:

The Ray Guy Award recognizes the nation's Collegiate Punter of the Year each season. This year, Wyoming's **Ethan Wood** has been selected by the Augusta Sports Council as a preseason candidate for the award for the second consecutive year.

The list of candidates will be narrowed to 10 semifinalists who will be announced on Nov. 13. Following the semifinalists announcement, a national body of Football Bowl Subdivision (FBS) sports information directors, coaches, media representatives and previous Ray Guy Award winners will vote for the top three finalists. The voting body will then cast ballots to select the winner.

The presentation of the Ray Guy Award will be featured live on ESPN during The Home Depot College Football Awards Show.

Cowboy Special Teams Were Special in 2015: The Wyoming special teams performed well in the 2015 season. Among the top performers were junior kick returner **D.J. May** and junior punter **Ethan Wood**.

Individual Category	Average	MWC Rat	nk NCAA Rank
D.J. May, Kickoff Returns	26.2 yards per return	No. 4	No. 24
D.J. May, Combined Returns		No. 5	No. 46
Ethan Wood, Punting	41.8 yards per punt	No. 7	No. 52
	-		
Team Category	Average	MWC Rai	nk NCAA Rank
<u>Team Category</u> Punt Return Coverage	4.6 yards per return	No. 2	No. 21
Punt Return Coverage	4.6 yards per return	No. 2	No. 21
Punt Return Coverage Kickoff Returns	4.6 yards per return 23.5 yards per return	No. 2 No. 5	No. 21 No. 29



Senior Jacob Hollister Among Nation's Top Returning Tight

Ends, Entering 2016 Season: Wyoming senior tight end **Jacob Hollister** ranked among the leading returning tight ends in the nation in 2016. See more detail below.

Active Career Tight End Leaders
Based on Receptions, Entering 2016 Season

basea on neceptions, Enterin	9 20 10	
<u>Player</u>	Rec.	<u>Yards</u>
1. Jonnu Smith, FIU, Sr.	136	1495
2. Cam Serigne, Wake Forest, Jr.	100	1093
3. Thomas Duarte, UCLA, Sr.	97	1626
Evan Engram, Ole Miss, Sr	97	1394
5. Billy Freeman, SJSU, Sr.	94	1195
6. Jake Butt, Michigan, Sr.	92	1100
7. Bucky Hodges, Va. Tech, Jr.	85	1056
8. David Morgan, UTSA, Sr.	72	890
9. Jaylen Samuels, N.C.State, So.	71	693
10. OJ Howard, Alabama, Sr.	69	1131
11. Jake Roh, Boise State, Jr.	68	765
12. Jordan Leggett, Clemson, Sr.	66	862
Josiah Price, Mich. State, Sr.	66	851
14. Keith Rucker, Ga. State, Sr.	58	786
15. Kody Kohl, Arizona State, Sr.	48	535
16. Jacob Hollister, Wyoming,S	r.43	599

Cowboys Gaining Experience, But Still Among Younger Teams in

Nation: Wyoming's team youth was evident in 2015 as 16 true freshmen and 10 redshirt freshmen played for UW for a combined total of 26. The Cowboys also ranked second in 2015 in terms of teams with the fewest seniors. Wyoming had only eight (8) seniors in 2015.

While the Cowboys are more experienced entering the 2016 season, they are still a relatively young team as evidenced by having only 18 seniors on this year's team, which ranks them among the top 25 teams in the nation in fewest seniors.

Fewest Seniors Entering 2016 Season

1.	Kentucky	11
2.	Baylor	12
	Penn State	12
4.	Florida	13
	Marshall	13
	Massachusetts	13
	Minnesota	13
	North Carolina State	13
	Old Dominion	13
	Wake Forest	13
11.	TCU	14
	USC	14
	Wisconsin	14
14.	Florida Atlantic	15
	Fresno State	15
	lowa	15
	Troy	15
	Washington State	15
19.	5	16
	Missouri	16
21.	Boston College	17
	Ohio State	17
	Texas	17
	Texas State	17
25.	Wyoming	18
	Temple	18

2016 Wyoming Team Notes

University of Wyoming Football

All 12 Wyoming Cowboy Games to be Televised in 2016: All 12 of Wyoming's games in the 2016 season will be televised.

Wyoming will appear on *ESPN Network* telecasts five times during the 2016 season, will appear four times on *CBS Sports Network*, will be featured on two *ROOT SPORTS* telecasts and the Wyoming vs. UC Davis game will be the first football game in Wyoming history to be live streamed on GoWyo.com. That game will also be live on the MW.com and CampusInsiders.com.

ESPN Network Games	ROOT SPORTS
Sept. 10 at Nebraska	Oct. 8 AIR FORCE
Oct. 1 at Colorado State	Nov. 12 at UNLV
Oct. 22 at Nevada	
Nov. 5 UTAH STATE	
Nov. 26 at New Mexico	Live Stream on
CBS Sports Network Games	GoWyo.com/MW.com/CampusInsiders.com
Sept. 3 NORTHERN ILLINOIS	Sept. 17 UC Davis
Sept. 23 at Eastern Michigan (Friday game)	
Oct. 29 BOISE STATE	
Nov. 19 SAN DIEGO STATE	

Challenging 2016 Schedule: Wyoming's 2016 schedule will be among the most challenging in the nation. The Cowboys will play nine games in 2016 against teams who earned bowl bids in 2015. Only five FBS teams in the country will play more returning bowl teams this coming season.

Number of 2016 Opponents Who Played in 2015 Bowl Games

6	Wyoming	9
	Ole Miss	10
	Ohio State	10
	Colorado	10
2.	BYU	10
1.	USC	11

(Tied at 9 with Alabama, Arkansas, Auburn, Hawai'i, Illinois, Kansas, LSU, Northwestern, Purdue, Syracuse, Texas, Utah, Utah State, Virginia)

Craig Bohl Radio Show Presented by Laramie GM Auto Center Featured Wednesday Nights at Altitude Chophouse and Brewery in Laramie: Cowboy fans can once gain insight into the upcoming Wyoming Football season by listening to the Craig Bohl Radio Show each Wednesday during the 2016 season, beginning Wednesday, Aug. 31.

The Craig Bohl Radio Show will air on the 25 affiliate stations of the Cowboy Sports Network from 7 to 8 p.m., Mountain Time each Wednesday.

Dave Walsh, "Voice of the Cowboys", and Bohl will talk Cowboy Football and a player guest will join them each week.

There will not be a show on Wednesday, Oct. 12 due to Wyoming Football having a Bye Week on Saturday, Oct. 15.

Inside Wyoming Football with Craig Bohl TV Show to Air Thursday Nights

on ROOT SPORTS Again in 2016: For the third consecutive year, Inside Wyoming Football with Craig Bohl will be televised Thursday nights on ROOT SPORTS Rocky Mountain. The half-hour weekly show will premiere on ROOT SPORTS Rocky Mountain Thursday, Sept. 1. The Sept. 1 show will air at the regular weekly time slot of 6 p.m., Mountain Time. There will be 12 episodes throughout the college football season.

Wyoming head coach **Craig Bohl** and "Voice of the Cowboys" **Dave Walsh** will discuss the week in Wyoming Football, previewing the upcoming game and recapping the Cowboys' most recent contest.

ROOT SPORTS Rocky Mountain is the home of the Colorado Rockies and Utah Jazz, as well as televising numerous Mountain West Conference football and basketball games. The network reaches cable and satellite viewers in Colorado, Utah, Wyoming, and parts of Idaho, Kansas, Nebraska, Nevada, New Mexico and South Dakota.

Check with your local provider for the **ROOT SPORTS** Rocky Mountain affiliate in your area. **ROOT SPORTS** Rocky Mountain is carried on DIRECTV Channel 683, DISH Channel 414, as well as numerous cable providers in the Rocky Mountain region. A link to the **ROOT SPORTS** Rocky Mountain Channel Finder may be found at: http://rockymountain.rootsports.com/channel-finder/

The September and October schedules for **Inside Wyoming Football with Craig Bohl** are as follows.

Upcoming Episodes

Sept. 8, 2016	5:30 p.m.
Sept. 15, 2016	6 p.m.
Sept. 22, 2016	6 p.m.

WYOMING

FOOTBALL 2016

Brian Hill Rushes for Over 100 Yards

in 12 of Last 18 Games: Four times during his true freshman season, seven times during his sophomore campaign and once during this, his junior season, **Brian Hill** rushed for over 100 yards.

Brian Hill, 100-yard Games (By Yards)

281 yards at Fresno State, Nov.1, 2014 242 yards vs. Eastern Michigan, Sept. 12, 2015

232 yards vs. UNLV, Nov. 28, 2015

208 yards at Appalachian State, Oct. 3, 2015

201 yards at Utah State, Oct. 30, 2015

188 yards vs. Nevada, Oct. 17, 2015

157 yards at New Mexico, Nov. 29, 2014

139 yards at Washington State, Sept. 19, 2015

128 yards at Air Force, Oct. 10, 2015

125 yards vs. Northern Illinois, Sept. 3, 2016

122 yards vs. Utah State, Nov. 7, 2014

121 yards at Colorado State, Oct. 25, 2014

Brian Hill, 100-yard Games (By Season) 2014

121 yards at Colorado State, Oct. 25, 2014

281 yards at Fresno State, Nov.1, 2014

122 yards vs. Utah State, Nov. 7, 2014

157 yards at New Mexico, Nov. 29, 2014

<u>2015</u>

242 yards vs. Eastern Michigan, Sept. 12, 2015 139 yards at Washington State, Sept. 19, 2015

208 yards at Appalachian State, Oct. 3, 2015

128 yards at Air Force, Oct. 10, 2015

188 yards vs. Nevada, Oct. 17, 2015

201 yards at Utah State, Oct. 30, 2015

232 yards vs. UNLV, Nov. 28, 2015

2016

125 yards vs. Northern Illinois, Sept. 3, 2016

Wick Records Eight 100-Yard Rushing Games During His Career:

Redshirt senior running back **Shaun Wick** has recorded eight 100-yard rushing games during his career at Wyoming.

Shaun Wick, 100-yard Games (By Yards)

234 yards at San Jose State, Oct. 26, 2013

134 yards vs. Montana, Aug. 30, 2014

122 yards vs. Oregon, Sept.13, 2014

121 yards at Hawai'i, Oct. 11, 2014

116 yards vs. New Mexico, Oct. 12, 2013

111 yards vs. Florida Atlantic, Sept. 20, 2014

110 yards vs. Idaho, Sept. 7, 2013

101 yards at Nebraska, Aug. 31, 2013

Shaun Wick, 100-yard Games (By Season) 2013

101 yards at Nebraska, Aug. 31

110 yards vs. Idaho, Sept. 7

116 yards vs. New Mexico, Oct. 12

234 yards at San Jose State, Oct. 26

<u> 2014</u>

134 yards vs. Montana, Aug. 30

122 yards at Oregon, Sept. 13

111 yards vs. Florida Atlantic, Sept. 20

121 yards at Hawai'i, Oct. 11

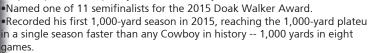
WWW.GoW.yo.com

2016 Wyoming Team Notes

University of Wyoming Football

Brian Hill, Jr.

6-1, 219, Belleville, III. (Belleville West)



•Ranked No. 1 in the Mountain West and No. 8 in the nation in average rushing yards per game 135.9. Also ranked No. 4 in league and No. 13 in nation in all-purpose yards (146.9 yards per game).

•Ranked No. 2 in MW and No. 9 in NCAA in total rushing yards (1,631) in '15.

•Has rushed for 2,552 yards for his career to rank No. 5 in school history.

•Had seven 100-yard rushing games in 12 games in 2015.

•Recorded four 100-yard rushing games as a true freshman in 2014.

•Named Walter Camp National Offensive Player of the Week for his performance at Fresno State in 2014, accounting for 387 all-purpose yards --281 rushing yards and 106 receiving yards.

•Rushed for 796 yards total yards as a true freshman in 2014.

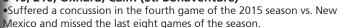
YOMING

Shaun Wick

•Ended his freshman season with exactly 1,000 all-purpose yards. Had 1,763 all-purpose yards as a sophomore in 2015.

Shaun Wick, RSr.

5-10, 210, Oxnard, Calif. (St. Bonaventure)



•Ended 2015 with 2,179 career rushing yards. He moved into the UW Career Top 10 in rushing with 76 yards vs. Eastern Michigan. He currently ranks No. 9 in school history in rushing yards, with 2,198.

•Tied for No. 8 in school history in Career Rushing Touchdowns, with 20.

•Ranked No. 4 in MW and No. 21 in NCAA in average yards per rush in 2014 (5.98 ypr).

•Rushed for 753 yards in 2014 despite missing three games due to broken hand

•Fell only 21 yards shy of 1,000 rushing yards as a sophomore in 2013, rushing for 979 yards. He accounted for 1,155 all-purpose yards in 2013.

Fastest to 1,000: Not only did **Brian Hill** reach 1,000 yards rushing for the season in Wyoming's game versus Boise State on Oct. 24, but he did it faster than any player in Wyoming history. Hill reached 1,000 rushing yards in Game 8 of the season. Prior to that, the fewest games any Cowboy had reached 1,000 yards rushing was in Game 9 of a season.

University of Wyoming's Fastest to 1,000 Rushing Yards

Play	<u>/er</u>	Season	Rushing Yards	Game Reaching 1,000 Yards
1.	Brian Hill	2015	1,631	Reached 1,000 in Game 8
2.	Ryan Christopherson	1994	1,455	Reached 1,000 in Game 9
	Devin Moore	2008	1,301	Reached 1,000 in Game 9
4.	Gerald Abraham	1987	1,305	Reached 1,000 in Game 10
	Myron Hardeman	1977	1,165	Reached 1,000 in Game 10
	Marcus Brigham	1998	1,114	Reached 1,000 in Game 10
7.	Dabby Dawson	1988	1,119	Reached 1,000 in Game 11
8.	Jim Crawford	1956	1,104	Reached 1,000 in Game 12
	Ryan Christopherson	1993	1,042	Reached 1,000 in Game 12
	Dwight Driver	1992	1,027	Reached 1,000 in Game 12
	Dabby Dawson	1989	1 005	Reached 1 000 in Game 12

Shaun Wick Ranks Among Wyoming Career Rushing TD Leaders: Redshirt senior running back **Shaun Wick** broke into the Wyoming Career Top 10 in career rushing touchdowns when he scored on a 48-yard TD run versus San Jose State on Oct. 18, 2014. He is currently tied for No. 8 on the list with **20 career rushing touchdowns**.

Wyoming's Career Rushing TD Leaders

		,	,
Play	<u>rer</u>	<u>Years</u>	<u>TDs</u>
1.	Eddie Talboom	1948-50	34
2.	Phil Davis	1978-81	30
3.	Alvester Alexander	2009-11	27
4.	Kevin Lowe	1981-84	26
	Walt Goffigan	1980-83	26
6.	Marques Brigham	1995-98	25
7.	Wynel Seldon	2005-08	22
8.	Shaun Wick	2012-Present	20
	Brett Smith	2011-13	20
10.	Ryan Christopherso	n 1991-94	19

2016 Will Feature Divisional Play in Mountain West Football for the Fourth Consecutive Season: For the

fourth season, the Mountain West Conference will feature divisional play among its 12 member institutions in 2016

2016 Mountain West Alignment

Mountain Division	West Division
Air Force	Fresno State
Boise State	Hawai'i
Colorado State	Nevada
New Mexico	San Diego State
Utah State	San Jose State
Wyoming	UNLV

Wyoming Football's All-Time

Record: The Wyoming Cowboy Football program has played a total of 1,097 games in its history. Wyoming is 43 games under .500 all-time (513 wins to 556 losses), and has played 49 more road games than home games in its history (516 home games to 565 road games). The Cowboys played their 1,000th game on Sept. 6, 2008, against Air Force.

Wyoming All-Time Football Record 513-556-28 (.480) -- 1,097 Total Games

Wyoming All-Time Home Football Record 304-194-18 (.607) -- 516 Home Games

Wyoming All-Time Road Football Record 202-353-10 (.366) -- 565 Road Games

Wyoming Neutral-Site Football Record 7-9-0 (.438) -- 16 Neutral-Site Games

War Memorial Stadium Will Host Its 67th Season in 2016: The 2016 college football season will mark the 67th season of War Memorial Stadium

Wyoming has won **65.3 percent** of its games in War Memorial Stadium.

"The War" first opened on Sept. 16, 1950, with UW recording a 61-13 win over Montana State. War Memorial's original capacity was 20,000 in 1950. It was expanded to 25,500 in 1970, and the seating was increased to a capacity of 33,500 in 1977.

Following reconstruction of the upper deck on the West side of War Memorial Stadium in the summer of 2004, the new capacity of War Memorial Stadium was 30,514. With the construction of the Wildcatter Stadium Club & Suites in 2009-10, the current capacity is 29,181.

War Memorial Stadium by Decade

Decade	Record in "The War"
1950s	30- 9-4 (.744)
1960s	37- 4-1 (.893)
1970s	26- 25-1 (.510)
1980s	44- 16-0 (.733)
1990s	45- 15-1 (.746)
2000s	28- 30-0 (.483)
2010s	17- 20-0 (.459 <u>)</u>
Total	227-119-7 (.653)
	353 Total Games



2016 Wyoming Team Notes

University of Wyoming Football



University of Wyoming
Launches Major Initiative for
new \$44 Million High Altitude
Performance Center: The University
of Wyoming unveiled plans in April of
2015 for a \$44 million renovation and
expansion of the Rochelle Athletics Center
that will triple the size of the facility.
This major new addition to the Rochelle

Athletics Center will be called the High

Altitude Performance Center.

In addition, UW announced a \$3 million leadership gift from Marian Rochelle to launch the project. The gift will be doubled to \$6 million by the State of Wyoming. Marian and her late husband Curt were the lead contributors to the Rochelle Athletics Center in 1998.

The High Altitude Performance Center will be funded by a \$24 million private support campaign and a \$20 million State of Wyoming matching program.

"A successful athletics program generates excitement," said Governor Matt Mead. "This leads to better student recruitment, better alumni support, and stronger schools. I recommended \$20 million in matching funds for the expansion and renovation of the Rochelle Athletics Center for these reasons. I thank Marian H. Rochelle for this generous gift and her continued support of the University of Wyoming."

This remarkable public-private partnership will expand the current 48,000-square-foot Rochelle Athletics Center into a 126,000-square-foot premier collegiate athletics complex, solidifying Wyoming's reputation as a state committed to excellence—producing student-athletes who succeed in the classroom, compete at the highest level on the field, and define a lasting legacy for this great state.

"The expansion of the Rochelle Athletics Center to include the High Altitude Performance Center will assist our student-athletes to be the best they can be," said April Brimmer Kunz, daughter of Marian Rochelle and UW Foundation Board of Directors vice chair. "Our family's donation is targeted to help student-athletes receive a meaningful degree when they graduate from the University of Wyoming."

"It is fitting that the lead gift to this important project is being made by Marian Rochelle," said Cowboy Football Head Coach Craig Bohl. "Her unwavering commitment is a testament to Marian's recognition of the ongoing needs of our student-athletes. Marian's extraordinary philanthropy continues to shape the course of Cowboy Athletics and Wyoming's university. It is a redefining moment for Cowboy football."

While the central focus of the expansion is to provide the football program with the tools it needs to win Mountain West Conference championships, the facility will also benefit all UW student-athletes.

When this initiative is complete, the facility will become the premier athletics center in the Mountain West Conference, featuring new or expanded spaces focused on academic success, nutrition, strength and conditioning and sports medicine and rehabilitation facilities for all of Wyoming's student-athletes.

"The Athletics department and university have had a wonderful long-term partnership with the Rochelle family," says UW Athletics Director Tom Burman. "It is exciting that Marian is investing in this transformational project. When this facility is complete, the new High Altitude Performance Center will become the premier athletic center in the Mountain West Conference. We are so appreciative of Marian and April. It is simply amazing the impact that they have had on UW through the years."

The first floor will maximize efficiency and create a welcoming environment with the Sports Medicine and Rehabilitation Center centrally located so it can be accessed by all student-athletes.

The first floor will also have the Football Strength and Performance Center, a tiered team meeting room and an expanded football locker room, as well as a Heritage Hall honoring the history and traditions of Cowboy Football.

The existing football coaches' office suite and position meeting rooms on the second floor will be reconfigured and enlarged.

The second floor Training Table will integrate technology for customizing each meal to meet the individual nutritional needs of every individual student-athlete. The arrangement of the space will allow for team meals, as well as more casual and intimate dining.

"The University of Wyoming, in partnership with transformational private supporters like Marian Rochelle and State of Wyoming leaders guided by Governor Mead and so many key members of the Wyoming Legislature, is making a statement that the commitment to excellence in our state knows no bounds," said Ben Blalock, UW Foundation president.

"Marian H. Rochelle is one of UW's greatest supporters and friends," said UW President Dick McGinity. "She and her husband Curt's initial gift for the Rochelle Athletics Center changed the face of the university and its programs. That gift made the center possible, and this most recent one will make it better. Marian's generosity has touched many places on campus, but the most important impact her generosity has had is on students. She shares the university's vision of giving students every opportunity to become successful, and with her continued support, they will be able to accomplish just that."

WYOMING

FOOTBALL 2016

Nebraska Fast Facts

Location:Lincoln, Neb.Enrollment:25, 260Founded:1869Athletics Director:Sean EichorstColors:Scarlet and CreamNickname:Cornhuskers or Huskers

Conference: Big Ten

Stadium: Memorial Stadium

Capacity: 86, 047
Sufface: FieldTurf

Series Record vs. Nebraska

The 2016 Meeting Will be the: Eighth UW Trails 7-0 **Overall Series Record:** Series Began: Sept. 29, 1934 Wyoming Record in Laramie: 0-1 Wyoming Record in Lincoln: 0 - 6Wyoming Record at Neutral Sites: 0-0UW Head Coach Craig Bohl vs.: 0-0 Longest UW Win Streak: NΑ Longest NU Win Streak: 7 (1934-pres.) Largest UW Margin of Victory: NA Largest NU Margin of Victory: 50 (1934) Most Points Scored by UW: 34 (2013) Most Points Scored by NU: 56 (1983)

Date	Score	Site
9/29/34	L 0-50	Α
9/14/68	L 10-13	Α
9/10/83	L 20-56	Α
9/8/84	L 7-42	Α
10/1/94	L 32-42	Α
9/24/11	L 14-38	Н
8/31/13	L 34-37	Α

Cowboys Have Taken Huskers to the Wire in Last Two Trips to Memorial Stadium: The Cowboys have given the Huskers all they could handle in their last two trips to Lincoln.

The Pokes fell to the Huskers 37-34 in their last visit to the Big Ten foe. A late touchdown by Robert Herron gave the Cowboys a chance in the game's final minutes.

The Joe Tiller passing game totally befuddled Nebraska's vaunted defense in 1994 and the Pokes gave the national champs their biggest scare of the year.

UW quarterback Jeremy Dombek threw for 264 yards and two touchdowns before being knocked out of the game after a sack. His replacement, John Gustin, came on to throw for another score as the Cowboys finally fell 42-32.

2016 Opponent Information

University of Wyoming Football

About Nebraska: The Huskers head into Saturday's matchup with a 1-0 record after defeating Fresno State 43-10 last weekend in Lincoln, Neb. The Cornhuskers recorded 22 points in the contest's final quarter to earn the win.

Nebraska recorded 406 yards of total offense on the night with 292 yards on the ground and 114 through the air. Nebraska was impressive in the Red Zone going 5-for-5 on the night with five touchdowns. Defensively, the Huskers held the Bulldogs to 276 yards of total offense allowing 31 yards rushing, but allowed 243 passing yards.

Husker running back Devine Ozigbo rushed for 103 yards in the season opener adding two touchdowns. He averaged 6.1 yards per carry ion 17 touches. Quarterback Tommy Armstrong, Jr. rushed for 42 yards on the night and threw for 108 yards with one touchdown. He was 5-of-10 passing with a long toss of 57 yards. Wide receiver Alonzo Moore had a team-high three catches for 92 yards and a touchdown. He grabbed a game-high 57 yard reception.

Defensively, safety Kieron Williams led the Huskers with 10 tackles. He also added an interception with an eight yard return. Cornerback Josh Kalu added seven tackles to go along with a sack and one pass breakup. Caronerback Lamar Jackson added six tackles with a sack. He finished the game with two tackles for loss. Defensive end Ross Dzuris had two sacks and three tackles for loss for six yards.

Nebraska Kicker Drew Brown did not attempt a field goal, but was 4-of-4 on extra points. Punter Caleb Lightbourn had four punts on the night averaging 36.2 yards per punt.

Nebraska Head Coach Mike Riley: Nebraska head coach Mike Riley enters his second season at the helm of the Huskers. He is 7-7 as head coach of Nebraska after going 6-7 a season ago leading the Huskers to a win the Foster Farms Bowl.

Riley enters his 42nd overall season as a coach in 2016, the most coaching experience of any current Football Bowl Subdivision Head Coach. The 2016 season will mark Riley's 25th year as a head coach, including 16 in the collegiate ranks. He also owns nine years as a professional head coach, second among current FBS head coaches.

Riley took over the Husker football program following 12 seasons as the head coach at Oregon State, and 14 seasons overall in Corvallis. Riley also had prior experience at the highest level of football, serving as the head coach of the San Diego Chargers for three seasons, while also spending time in the Canadian Football League and the World Football League.

In his time at Oregon State, Riley built the Beaver program into a consistent winner and regular contender in the Pac-12 Conference. Riley had a 93-80 overall record as the Beavers' head coach. Riley posted a 6-2 record in bowl games with the Beavers.

Riley earned his bachelors degree from Alabama in 1975. He was a cornerback on the Crimson Tide football team from 1971 to 1974. He earned a master's degree from Whitworth College.

The Last Time These Teams Met: Wyoming scored a touchdown to draw within three points with just 1:32 to go in the contest, but couldn't overcome a big second-half by Nebraska as UW fell 37-34.

In the season opener for both teams, junior quarterback Brett Smith threw for four scores and 383 yards, and gave Wyoming a chance with less than two minutes to get into field-goal range for the tie. But his pass with 11 seconds left fell incomplete, and 18th-ranked Nebraska escaped with a win in its home opener.

Senior safety Marqueston Huff stripped NU quarterback Taylor Martinez of the ball on a fourth-down attempt, and recovered the ball on the UW 38 with 2:01 remaining in the game. Huff finished with 18 tackles, a career high and 10th in UW single-game history. Junior wide receiver Dominic Rufran 11 catches for 120 yards.



2016 Wyoming and Opponent StatisticsUniversity of Wyoming Football

Wyoming Cowboys

Head Coach: Craig Bohl (Nebraska '79) **Overall Record:** 111-50 (.689), 14th season **Record at Wyoming:** 7-18 (.280), 3rd season **Conference Record:** 53-36 (.596), 14th season Coach vs. Opponent: 0-0 (first meeting)

Team Captains: #6 Marcus Epps, SS, So.; #17 Josh Allen, QB, RSo.; #45 Lucas Wacha, LB, Sr.; #73 Chase Roullier, C/OG, Sr.; #88 Jacob Hollister, TE, Sr.

2016 Te	am Statistics
---------	---------------

2016 Offensive Team Statistics	WYO	Opp.
Points Scored Per Game	40.0	34.0
Yards Rushing Per Game	243.0	133.0
Yards Passing Per Game	245.0	329.0
Yards Total Öffense Per Game	488.0	462.0
First Downs Per Game	28.0	19.0
Third Down Conversions/Attempts	7/18	5/18
Third Down Conversion Percentage	39.0	28.0
Average Time of Possession	35:39	24:21

2016 Defensive Team Statistics	WYO	Opp.
Total Sacks By	1	0
Sack yardage	10	0
Interceptions	0	0
Interception Yardage	0	0

2016 Special Team Statistics	WYO	Opp.
Net Punting Average	35.3	42.2
Punt Return Average	-0.2	7.7
Kickoff Return Average	31.7	23.3
Field Goals Made/Attempted	2-4	0-2
Field Goal Percentage '	.500	.000

2016 Miscellaneous Statistics	WYO	Opp.
Avg. No. of Penalties Per Game	10	12
Yards Penalties Per Game	100.0	106.0
Fumbles-Lost	1-0	1_1

2016 Individual Statistical Leaders

2016 Rushing Leaders	Att.	Net Gain		Game	TD
# 8 Brian Hill, rb	33	125	3.8	125.0	2
#17 Josh Allen, qb	10	70	7.0	70.0	1

2016 Passing Leaders	Comp. -Att	Comp %		Avg./ Game	
#17 Josh Allen, qb	19-29	65.5	245	245.0	0/2

2016 Receiving Leaders	Rec.	Yards	Rec.	Game	TD
# 4 Tanner Gentry, wr	8	104	13.0	104.0	1
#83 Jake Maulhardt, wr	5	106	21.2	106.0	0

2016 Leading Tacklers	Solo Tackles	Assisted Tackles	Total Tackles	Avg
#28 Andrew Wingard, fs	7	5	12	12.0
#30 Logan Wilson, lb	7	2	9	9.0

2016 Wyoming Schedule/Results (1-0, 0-0 in the Mountain West Conference)

		i ime (ivi. i .)/	
Date	Opponent	Results	TV
9/3	Northern Illinois	W, 40-34 3OT	CBSSN
9/10	at Nebraska	10 a.m.	ESPN2
9/17	UC Davis	2 p.m.	MWN
9/23	at Eastern Michigan	5:30 p.m.	CBSSN
10/1	at Colorado State *	TBA	ESPN Networks
10/8	Air Force *	1:30 p.m.	ROOT
10/22	at Nevada *	TBA ·	ESPN Networks
10/29	Boise State *	5 p.m.	CBSSN
11/5	Utah State *	TBA	ESPN Networks
11/12	at UNLV *	1:30 p.m.	ROOT
11/19	San Diego State *	1:30 p.m.	CBSSN
11/26	at New Mexico *	TBA ·	ESPN Networks
*Indicate	s Mountain West Confere	nce games	

Nebraska Cornhuskers

Head Coach: Mike Riley (Alabama '75) Overall Record: 100-87 (.535), 16th season Record at Current School: 7-7 (.500), 2nd season Conference Record: 61-68 (.473), 16th season Coach vs. Opponent: 0-0 (first meeting)

Captains: #1 Jordan Westerkamp, WR, Sr.; #66 Dylan Utter, C, Sr.; #52 Josh Banderas, LB, Sr.; #25 Nathan Gerry, S, Sr.

2016 Team Statistics

2016 Offensive Team Statistics	NU	Opp.
Points Scored Per Game	43.0	10.0
Yards Rushing Per Game	292.0	31.0
Yards Passing Per Game	114.0	243.0
Yards Total Öffense Per Game	406.0	274.0
First Downs Per Game	20.0	17.0
Third Down Conversions/Attempts	5/11	5/14
Third Down Conversion Percentag	e 45.5	35.7
Average Time of Possession	31:53	28:07

2016 Defensive Team Statistics	NU	Opp.
Total Sacks By	4	0
Sack yardage	21	0
Interceptions	2	0
Interception Yardage	8	0

NU	Opp.
25.6	31.7
0.0	8.5
32.0	20.4
0-0	1-2
.000	.500
	25.6 0.0 32.0 0-0

2016 Miscellaneous Statistics	NU	Opp.
Avg. No. of Penalties Per Game	7.0	6.0
Yards Penalties Per Game	81.0	29.0
Fumbles-Lost	1-0	0-0

2016 Individual Statistical Leaders

	iotai		Avg./	Avg./	
2016 Rushing Leaders	Att.	Net Gain	Rush	Game	TD
#22 Devine Ozigbo, rb	17	103	6.1	103.0	2
#34 Terrell Newby, rb	11	56	5.1	56.0	0

	Comp.		Total	Avg./	Int./
2016 Passing Leaders	-Att.	Pct.	Yards	Game	TD
#4 Tommy Armstrong Jr.	,qb 5-10	.500	108	108.0	0/1
#17 Ryker Fyfe, qb	1-3	.333	6	6.0	0/0

2016 Receiving Leaders	Rec.	Yards	Rec.	Avg./ Game	TD
#82 Alonzo Moore, wr	3	92	30.7	92.0	1
#8 Stanley Morgan Ir wr	1	11	11 0	11 0	Ω

2016 Leading Tacklers	Solo Tackles	Assisted Tackles	Total Tackles	Avg
#26 Kieron Williams, s	6	4	10	10.0
#10 Joshua Kalu, cb	6	1	7	7.0

2016 Nebraska Schedule/Results (1-0, 0-0 in the Big Ten Conference)

	(10,00 111 1110 215	,
		Time (M.T.)
Date	Opponent	Results
9/3	Fresno State	W, 43-10
9/10	Wyoming	10 a.m.
9/17	Oregon	1:30 p.m.
9/24	at Northwestern *	5:30 p.m.
10/1	Illinois *	1:30 p.m.
10/15	at Indiana *	1:30 p.m.
10/22	Purdue *	TBA
10/29	at Wisconsin *	5 p.m.
11/5	at Ohio State *	6 p.m.
11/12	Minnesota	5:30 p.m.
11/19	Maryland	TBA
11/25	at lowa *	TBA
*	Indicates Big Ten Game	

Wyoming Postseason Record All-Time Bowl Record: 6-7-0 (.462)

All-Time Bowl Record: 6-7-0 (.462) All-Time Postseason Record: 6-8-0 (.429)							
Game and Date Gator Bowl (Win) Jan. 1, 1951 Wyoming's Final 1950 Record: Head Coach: Bowden Wyatt	Result Wyoming 20 Washington & Lee 7 10-0-0						
Sun Bowl (Win) Jan. 2, 1956 Wyoming's Final 1955 Record: Head Coach: Phil Dickens	Wyoming 21 Texas Tech 14 8-3-0						
Sun Bowl (Win) Dec. 31, 1958 Wyoming's Final 1958 Record: Head Coach: Bob Devaney	Wyoming 14 Hardin Simmons 6 8-3-0						
Sun Bowl (Win) Dec. 24, 1966 Wyoming's Final 1966 Record: Head Coach: Lloyd Eaton	Wyoming 28 Florida State 20 10-1-0						
Sugar Bowl (Loss) Jan. 1, 1968 Wyoming's Final 1967 Record: Head Coach: Lloyd Eaton	LSU 20 Wyoming 13 10-1-0						
Fiesta Bowl (Loss) Dec. 25, 1976 Wyoming's Final 1976 Record: Head Coach: Fred Akers	Oklahoma 41 Wyoming 7 8-4-0						
Holiday Bowl (Loss) Dec. 30, 1987 Wyoming's Final 1987 Record: Head Coach: Paul Roach	lowa 20 Wyoming 19 10-3-0						
Holiday Bowl (Loss) Dec. 30, 1988 Wyoming's Final 1988 Record: Head Coach: Paul Roach	Oklahoma State 62 Wyoming 14 11-2-0						
Copper Bowl (Loss) Dec. 31, 1990 Wyoming's Final 1990 Record: Head Coach: Paul Roach	California 17 Wyoming 15 9-4-0						
Copper Bowl (Loss) Dec. 28, 1993 Wyoming's Final 1993 Record: Head Coach: Joe Tiller	Kansas State 52 Wyoming 17 8-4-0						
WAC Championship (Loss) Dec. 7, 1996 Wyoming's Final 1996 Record: Head Coach: Joe Tiller	BYU 28 Wyoming 25 (OT) 10-2						
Las Vegas Bowl (Win) Dec. 23, 2004 Wyoming's Final 2004 Record: Head Coach: Joe Glenn	Wyoming 24 UCLA 21 7-5						
New Mexico Bowl (Win) Dec. 19, 2009 Wyoming's Final 2009 Record: Head Coach: Dave Christensen	Wyoming 35 Fresno St. 28 (2OT) 7-6						
Gildan New Mexico Bowl (Loss) Dec. 17, 2011 Wyoming's Final 2011 Record:	Wyoming 15 Temple 37 8-5						

2016 Bowl Information

University of Wyoming Football

2016 Mountain West Bowl Synopsis

The following bowl information has been compiled by the Mountain West Conference entering the 2016 season.

(The schedule at the bottom of this page reflects

the bowl game Mountain West teams will play in during the 2016 bowl season. The Mountain West also has a relationship with the Ticket City Cactus Bowl that is explained below.)

The number of postseason appearances for the Mountain West will be driven by on-the-field performance, starting with the opportunity to play in the national semifinals or another New Year's Day bowl game as part of the College Football Playoff arrangement.

The highest-rated champion from among the five non-contracted conferences (American, C-USA, MAC, MW, Sun Belt, or chosen by the playoff selection committee) is guaranteed a slot in the system.

In the 17 seasons since the league's inception, the Mountain West's champion or a current MW member has secured that position 12 times, placing teams in the Fiesta (3), Rose and Sugar (2) Bowls during that period.

The MW also has agreements with six (6) different bowl games that in any given year will generate as many as six (6) postseason opportunities for its member institutions. These include primary positions in some or all years with the Nova Home Loans Arizona Bowl, Lockheed Martin Armed Forces Bowl, Famous Idaho Potato Bowl, Gildan New Mexico Bowl, Las Vegas Bowl, San Diego County Credit Union Poinsettia Bowl and Hawai'i Bowl - and a secondary position with the Cactus Bowl.

The Mountain West will collaborate with the bowl partners to place all eligible teams with consideration given to matchup, geography and historical considerations (e.g., last time a team participated in any bowl or a particular bowl). NOTE: The MW is the primary backup for the Ticket City Cactus Bowl if the Big 12 or Pac-12 does not fill their position.

ABOUT THE COLLEGE FOOTBALL PLAYOFF

In its third season, the College Football Playoff format remains unchanged: top four teams, two semifinals played in bowl games, and the national championship game played in a different city every year. Each semifinal will be played during the New Year's holiday with the national championship game in prime time on a Monday night at least a week later.

THE SELECTION COMMITTEE

A selection committee will choose the four teams for the playoff based on their performances during the regular season, including strength of schedule, head-to-head results, championships won, and other factors. The teams will be seeded so that #1 will play #4 in one semifinal and #2 will meet #3 in the other, with the winners advancing to the national championship game.

PI		West Conference		Television
Bowl Las Vegas Bowl	Sat., Dec. 17 1:30 p.m.	Location Sam Boyd Stadium Las Vegas, Nev.	PAC-12	Television ABC
Gildan New Mexico Bowl	Sat., Dec. 17 Noon	University Stadium Albuquerque, N.M.		ESPN
San Diego County Credit Union Poinsettia Bowl	Wed., Dec. 21 7:00 p.m.	Qualcomm Stadium San Diego, Calif.	n BYU	ESPN
Famous Idaho Potato Bowl	Thu., Dec. 22 5:00 p.m.	Albertsons Stadium Boise, Idaho	n MAC	ESPN
Hawai'i Bowl	Sat., Dec. 24 6:00 p.m.	Aloha Stadium Honolulu, Hawai'i	Conference USA	ESPN
NOVA Home Loans Arizona Bowl	Fri., Dec. 30 TBA	Arizona Stadium Tucson, Aria.	Conference USA	Campus Insiders



Wyoming's Final 2011 Record: Head Coach: Dave Christensen



2015 College COLLEGE FOOTBALL Football Playoff **PLAYOFF** Selection Committee Rankings: The

2015 season marks the second year of the College Football Playoff. The College Football Playoff announced on Tuesday, Nov. 3 the first selection committee Top 25 ranking of the season. The selection committee prepared five more rankings during the season, including the final set on Selection Day, Sunday, December 6. The top four teams in the final rankings played in the Playoff Semifinals on December 31, 2015, at the Capital One Orange Bowl and the Goodyear Cotton Bowl Classic. The 2016 College Football Playoff National Championship Game was played Monday, January 11, 2016, at the University of Phoenix Stadium in Glendale, Ariz. The complete rankings may also be found on the official website of the College Football Playoff at www.collegefootballplayoff.com.

Selection Committee Rankings (Dec. 6, 2015)

13-0

8-3

9-2

9-3

8-4

8-5

10-3

College Football Playoff

Clemson

2.	Alabama	12-1
3.	Michigan State	12-1
4.	Oklahoma	11-1
5.	lowa	12-1
6.	Stanford	11-2
7.	Ohio State	11-1
8.	Notre Dame	10-2
9.	Florida State	10-2
10.	North Carolina	11-2
11.	TCU	10-2
12.	Ole Miss	9-3
13.	Northwestern	10-2
14.	Michigan	9-3
15.	Oregon	9-3
16.	Oklahoma State	10-2
17.	Baylor	9-3
18.	Houston	12-1
19.	Florida	10-3

Four Wyoming Opponents Receiving Votes in 2016 Preseason College

Football Polls: The Wyoming Cowboys have four opponents on their 2016 schedule who are receiving votes in the 2016 preseason College Football polls. Boise State, San Diego State, Nebraska and Northern Illinois are those four UW opponents receiving votes.

Current Ranked Opponents

Wyoming

20. LSU

21. Navy

24. Temple

Tennessee

22 Utah

23

25. USC

Opp.	AP Poll	USA Today Coaches
Boise St.	RV (No. 30)	RV (No. 29)
SDSU	RV (No. 31)	RV (No. 37)
Nebraska	RV (No. 37)	RV (No. 38)
N. Illinois	Not Ranked	RV (No. T49)

2016 Rankings

University of Wyoming Football

2016 National Polls: Below are the most recent 2016 Associated Press Media Poll, USA Today Coaches' Poll and Football Writers Association of America (FWAA)-National Football Foundation (NFF) polls. **USA Today FWAA-NFF**

OSA Today				1 11/1/11				
	ociated Press			way Coaches' Poll		Grantland Rice Super 16		
(Pre	season)		(Pre	season)		(Pre	season)	
		2016			2016			2016
Tea	m	Record	Tea	m	Record	Tea	m	Record
1.	Alabama	0-0	1.	Alabama	0-0	1.	Alabama	0-0
2.	Clemson	0-0	2.	Clemson	0-0	2.	Clemson	0-0
3.	Oklahoma	0-0	3.	Oklahoma	0-0	3.	Oklahoma	0-0
4.	Florida State	0-0	4.	Florida State	0-0	4.	Florida State	0-0
5.	LSU	0-0	5.	Ohio State	0-0	5.	LSU	0-0
6.	Ohio State	0-0	6.	LSU	0-0	6.	Ohio State	0-0
7.	Michigan	0-0	7.	Stanford	0-0	7.	Michigan	0-0
8.	Stanford	0-0	8.	Michigan	0-0	8.	Stanford	0-0
9.	Tennessee	0-0	9.	Notre Dame	0-0	9.	Tennessee	0-0
10.	Notre Dame	0-0	10.	Tennessee	0-0	10.	Notre Dame	0-0
11.	Ole Miss	0-0	11.	Michigan State	0-0	11.	TCU	0-0
12.	Michigan Stat	e0-0	12.	Ole Miss	0-0	12.	Ole Miss	0-0
13.	TCU	0-0	13.	Houston	0-0	13.	Michigan St.	0-0
14.	Washington	0-0	14.	TCU	0-0	14.	Houston	0-0
15.	Houston	0-0	15.	lowa	0-0	15.	Washington	0-0
16.	UCLA	0-0	16.	Georgia	0-0	16.	UCLA	0-0
17.	Iowa	0-0	17.	USC	0-0			
18.	Georgia	0-0	18.	Washington	0-0			
19.	Louisville	0-0	19.	Oklahoma State	0-0			
20.	USC	0-0	20.	North Carolina	0-0			
21.	Oklahoma St.	0-0	21.	Baylor	0-0			
22.	North Carolin	a 0-0	22.	Oregon	0-0			
23.	Baylor	0-0	23.	Louisville	0-0			
24.	Oregon	0-0	24.	UCLA	0-0			
25.	Florida	0-0	25.	Florida	0-0			

Associated Press Others Receiving Votes: Miami 159, Texas A&M 81, Utah 74, Washington State 68, Boise State 49, San Diego State 46, Wisconsin 42, Auburn 22, Pittsburgh 15, Arkansas 14, Texas 12, Nebraska 11, Navy 8, Northwestern 5, Western Kentucky 4. South Florida 2. Toledo 2.

USA Today Others Receiving Votes: Miami 120, Wisconsin 82, Utah 73, Boise State 73, Washington State 47, Texas A&M 37, Texas 34, Arkansas 34, Northwestern 31, Navy 30, Mississippi State 19, San Diego State 18, Nebraska 17, Auburn 17, Western Kentucky 11, Pittsburgh 8, BYU 6, Appalachian State 4, Duke 3, South Florida 2, Arizona 2, Marshall 2, Toledo 2, Northern Illinois 1, Memphis 1, Indiana 1,

FWAA-NFF Others Receiving Votes: lowa (67), Georgia (47), Oklahoma State (22), Oregon (21), Baylor (18), USC (16), Louisville (16), Wisconsin (11), Miami (Fla.) (9), Texas A&M (9), North Carolina (7), Florida (6), Texas (5), Arkansas (4), Auburn (4), Boise State (1).

Bold indicates 2016 Wyoming opponent

Pokes' Overtime History: The Wyoming Cowboys have played 13 overtime games in their history. The most recent overtime game the Cowboys played was on Sept. 3, 2016. The Cowboys defeated Northern Illinois 40-34 in triple overtime. That marked only the third overtime game ever played at home in War Memorial Stadium. Two of Wyoming's 13 overtime games have been played on neutral sites in postseason -- the 1996 WAC Championship game in Las Vegas and the 2009 New Mexico Bowl in Albuquerque, N.M. The other eight overtime games have been played on the road.

Date	Opponent, Result	Wyoming's Overtime Record
9/7/96	at Iowa State, W 41-38 (1ot)	1-0
12/7/96	vs. BYU, L 25-28 (1ot) #	1-1
10/17/98	at UNLV, W 28-25 (1ot)	2-1
11/2/02	at UNLV, L 48-49 (1ot)	2-2
11/6/04	at UNLV, W 53-45 (3ot)	3-2
9/9/06	at Virginia, L 12-13 (1ot)	3-3
9/30/06	at Syracuse, L 34-40 (2ot)	3-4
12/19/09	vs. Fresno State, W 35-28 (2ot) *	4-4
9/22/12	at Idaho, W 40-37 (1ot)	5-4
10/6/12	at Nevada, L 28-35 (1ot)	5-5
11/23/13	vs. Hawai'i, W 59-56 (1ot)	6-5
10/18/14	vs. San Jose State, L 20-27 (1ot)	6-6
9/3/16	vs. Northern Illinois, W 40-34 (3ot)	7-6

#The overtime game versus BYU was played in the 1996 Western Athletic Conference Championship Game in Las Vegas, Nev.

*The overtime game vs. Fresno State came in the 2009 New Mexico Bowl in Albuguergue, N.M.



<u>Craig Bohl</u> Head Football Coach, University of Wyoming



The 2016 season will mark the third season Craig Bohl will lead the Wyoming Football program as head coach and will mark his 14th year as a college head coach. Over his first two years at Wyoming, he focused on building Cowboy Football for the long term. Bohl, who was part of building National Championship teams at North Dakota State and Nebraska, was introduced by University of Wyoming Athletics Director Tom Burman as the new head football coach of the Wyoming Cowboys on Sunday, Dec. 8, 2013. Bohl became the 32nd head football coach in University of Wyoming history.

He came to Wyoming after building a national power at North Dakota State as a head coach for 11 seasons from 2003-13. His teams won three consecutive National Championships at the NCAA Football Championship Subdivision (FCS) level in 2011, '12 and '13. NDSU became only the second FCS school in NCAA history to win three consecutive national football titles, tied the FCS record for consecutive wins (24 from 2011-13) and became the first undefeated FCS National Champion since 1996.

"Rarely do you get an opportunity to hire a head coach who has won multiple National Championships and has a reputation as a program builder," said Burman.

"I am absolutely confident we hired one of the best football coaches in the country. All you have to do is look at Craig's record."

"I understand the awesome responsibility to lead this football team," said Bohl. "I also understand how important football is in the fabric of this institution and not only this institution but around the state. Whether you're in Sheridan, Casper or Thermopolis, this is the state team, and I embrace that.

"I'm looking forward to getting to know the people of our great state of Wyoming. It will be an exciting time for us. We understand that the bar is high. I also appreciate the vision that Tom (Burman) has, and I want to thank him for having faith in me to lead this football program. He was able to articulate to me where our football program needs to go and the resources that are going to be provided to allow us to experience success.

"I can't tell you how excited I am to embrace the Cowboy tradition."

Not only has Bohl won three national titles at the FCS level, but he was the linebackers coach at his alma mater, Nebraska, when the Huskers won the 1995 and 1997 National Championships.

Bohl concluded his career as head coach of the NDSU Bison, with a 104-32 (.765) record. He guided the Bison to the FCS Playoffs each of his final four seasons, posting a 14-1 record in the FCS Playoffs. His last three teams posted records of 14-1 (2011), 14-1 (2012) and 15-0 (2013) for a combined record of 43-2 (.956) on way to their three consecutive FCS national titles.

By winning the 2013 FCS National Championship, North Dakota State extended its winning streak to 24 consecutive games, which tied both the NDSU and FCS records for consecutive victories. The Bison teams from 1964-66 originally set the school record with 24 straight victories. The University of Pennsylvania set the FCS record of 24 consecutive wins from 1992-95. That record was later tied by Montana from 2001-02.

The 2013 NDSU team also set a North Dakota State single-season record for wins, posting a perfect 15-0 record. The Bison became the first undefeated FCS National Champion since Marshall went 15-0 to win the 1996 FCS title.

The Bison had great success against FBS teams to go with their elite status at the FCS level. In each of his last four seasons at NDSU, Bohl's Bison defeated all four of the FBS teams they faced, and captured all of those wins on the road. NDSU won at Kansas in 2010 (by a score of 6-3), at Minnesota in 2011 (37-24), at Colorado State in 2012 (22-7), and at Kansas State in 2013 (24-21). Overall during his 11 years at North Dakota State, Bohl's teams built a 7-3 record against FBS teams.

In 2012 and '13, Bohl received both The Sports Network Eddie Robinson FCS National Coach of the Year Award and the American Football Coaches Association (AFCA) FCS National Coach of the Year Award. He became the first coach in the first 27 years of the Eddie Robinson Award to win it in consecutive seasons. In 2013, he also received the Liberty Mutual FCS Coach of the Year Award, which is presented in partnership with the National Football Foundation and College Football Hall of Fame. His other National Coach of the Year honor came in 2006, when he was recognized by the Football Gazette as the FCS National Coach of the Year and the Northwest Region Coach of the Year.

He was also a finalist for The Sports Network Eddie Robinson Award in 2011, 2007 and 2006, and was the 2011 and 2013 AFCA Region 4 FCS Coach of the Year. Bohl was selected to the American Football Coaches Association Board of Trustees by a vote of the membership at the 2012 AFCA national convention.

His North Dakota State teams were built on an exciting West Coast offense and a physical, aggressive defense. In the 2013 season, North Dakota State's offense ranked No. 7 in the nation in rushing offense (257.3 yards per game), No. 10 in scoring offense (38.7 points per game) and No. 14 in total offense (457.5 ypg). The Bison defense ranked No. 1 in the nation in scoring defense (11.3 points allowed per game), No. 2 in the nation in pass defense efficiency (97.59 rating), No. 3 in rushing defense (91.3 yards allowed per game) and were No. 3 in total defense (255.9 yards allowed per game). The Bison led all FCS teams in scoring defense three consecutive seasons (2011-13).

In addition to his 13 years of experience as a head coach, Bohl has 19 years of experience as a full-time assistant coach at the collegiate level and three seasons as a graduate assistant. His last eight years as an assistant coach were spent at Nebraska. He was the linebackers coach under head coach Tom Osborne for five of those seasons and was part of the 1995 and '97 Nebraska National Championship teams. Bohl's final three seasons (2000-02) at Nebraska, he served as the Cornhuskers' defensive coordinator under head coach Frank Solich, before accepting the head-coaching job at North Dakota State in 2003. Bohl was part of 11 bowl-game appearances while at Nebraska -- eight as an assistant coach from 1995 to 2002 and three as a graduate assistant coach for the Huskers from 1981-83.

As the defensive coordinator and linebackers coach at Duke in 1994, he helped coach the Blue Devils to the Hall of Fame Bowl in his only season at Duke.

Bohl's North Dakota State teams were ranked in The Sports Network or FCS Coaches Top 25 polls for 107 weeks since beginning FCS play in 2004, and earned the No. 1 ranking in both the final 2011, 2012 and 2013 polls, including being named a unanimous No. 1 following the 2013 campaign. The Bison's record versus FCS Top 25 ranked teams under Bohl's direction was 30-8.

During his time in Fargo, N.D., Bohl coached 10 Academic All-Americans and 37 All-Americans, while six student-athletes in his last 10 years were named to the Allstate/AFCA Good Works team. He added a seventh Allstate/AFCA Good Works team member in 2014 at Wyoming, when senior wide receiver Dominic Rufran earned that honor.

Bohl grew up in Lincoln, Neb., and went on to attend the University of Nebraska where he was a reserve defensive back from 1977 to 1979 under head coach Tom Osborne. Bohl was part of Nebraska's 1979 Orange Bowl and 1980 Cotton Bowl teams.

The 2016 season will be Bohl's 36th year coaching at the college level.

Born July 27, 1958, Bohl will be 58 years old when the 2016 season kicks off. He earned his bachelor's degree in business administration from Nebraska in 1982. Bohl's family includes wife Leia, and children Mallory and Morgan, Aaron and Elijah.



Craig Bohl

Head Football Coach, University of Wyoming

Craig Bohl's Career Coaching Honors

2013 The Sports Network Eddie Robinson FCS National Coach of the Year

America Football Coaches Association (AFCA) FCS National Coach of the Year

Liberty Mutual, National Football Foundation and College Football Hall of Fame FCS National Coach of the Year

AFCA Region 4 Division I FCS Coach of the Year

Missouri Valley Football Conference Bruce Craddock Coach of the Year

2012 The Sports Network Eddie Robinson FCS National Coach of the Year

The American Football Coaches Association (AFCA) FCS National Coach of the Year

Elected to the AFCA Board of Trustees

Missouri Valley Football Conference Bruce Craddock Coach of the Year

2011 Finalist for The Sports Network Eddie Robinson FCS National Coach of the Year

AFCA Region 4 Division I FCS Coach of the Year

Missouri Valley Football Conference Bruce Craddock Coach of the Year

2007 Finalist for The Sports Network Eddie Robinson FCS National Coach of the Year

2006 Football Gazette FCS National Coach of the Year

Football Gazette FCS Northwest Region Coach of the Year

Finalist for The Sports Network Eddie Robinson FCS National Coach of the Year

Great West Football Conference Coach of the Year

Craig Bohl's College Head-Coaching Record

		Ove	rall Record		Confe	erence Reco	rd	Conference	Postseason
Season	School	W	L	%	W	L	%	Finish	<u>Appearance</u>
2016	Wyoming	1	0	1.000	0	0			
2015	Wyoming	2	10	.167	2	6	.250	6th in Mountain Div.	
2014	Wyoming	4	8	.333	2	6	.250	T5th in Mountain Div	
2013	North Dakota State	15	0	1.000	8	0	1.000	1st in MVFC	FCS National Champions
2012	North Dakota State	14	1	.933	7	1	.875	1st in MVFC	FCS National Champions
2011	North Dakota State	14	1	.933	7	1	.875	Tie 1st in MVFC	FCS National Champions
2010	North Dakota State	9	5	.643	4	4	.500	Tie 3rd in MVFC	FCS Quarterfinals
2009	North Dakota State	3	8	.273	2	6	.250	6th in MVFC	
2008	North Dakota State	6	5	.545	4	4	.500	Tie 4th in MVFC	
2007	North Dakota State	10	1	.909	3	1	.750	2nd in GWFC	Reclassifying to FCS
2006	North Dakota State	10	1	.909	4	0	1.000	1st in GWFC	Reclassifying to FCS
2005	North Dakota State	7	4	.636	3	2	.600	3rd in GWFC	Reclassifying to FCS
2004	North Dakota State	8	3	.727	2	3	.400	3rd in GWFC	Reclassifying to FCS
2003	North Dakota State	8	3	.727	5	2	.714	2nd in NCC	
Record a	t Head Coach (14 years)	111	50	.689	53	36	.596	4 Titles	3 National Titles

Craig Bohl's College Assistant-Coaching Record

		Ove	rall Rec	ord	_	Confer	ence Rec	ord	Conference	Postseason
Season	School	W	L	T	%	W	L	%	Finish	Appearance
2002	Nebraska (Def. Coord./LB)	7	7	0	.500	3	5	.375	4th Big 12 North	Independence Bowl
2001	Nebraska (Def. Coord./LB)	11	2	0	.846	7	1	.875	Tie 1st Big 12 N.	Rose Bowl
2000	Nebraska (Def. Coord./LB)	10	2	0	.833	6	2	.750	2nd Big 12 North	Alamo Bowl Champions
1999	Nebraska (Linebackers)	12	1	0	.923	7	1	.875	Big 12 Champs	Fiesta Bowl Champions
1998	Nebraska (Linebackers)	9	4	0	.692	5	3	.625	2nd Big 12 North	Holiday Bowl
1997	Nebraska (Linebackers)	13	0	0	1.000	8	0	1.000	Big 12 Champs	National Champs / Orange
1996	Nebraska (Linebackers)	11	2	0	.846	8	0	1.000	Big 12 Runner-up	Orange Bowl Champions
1995	Nebraska (Linebackers)	12	0	0	1.000	7	0	1.000	Big Eight Champs	National Champs / Fiesta
1994	Duke (Def. Coord./LB)	8	4	0	.667	5	3	.625	Tie 3rd ACC	Hall of Fame Bowl
1993	Rice (Defensive Coord.)	6	5	0	.545	3	4	.429	Tie 4th SWC	
1992	Rice (Defensive Coord.)	6	5	0	.545	4	3	.571	Tie 2nd SWC	
1991	Rice (Defensive Coord.)	4	7	0	.364	2	6	.250	8th SWC	
1990	Rice (Defensive Coord.)	5	6	0	.455	3	5	.375	Tie 4th SWC	
1989	Rice (Defensive Coord.)	2	8	1	.227	2	6	.250	Tie 6th SWC	
1988	Wisconsin (Linebackers)	1	10	0	.091	1	7	.125	Tie 9th Big 10	
1987	Wisconsin (Linebackers)	3	8	0	.273	1	7	.125	10th Big 10	
1986	Tulsa (Linebackers)	7	4	0	.636	0	0		Independent	
1985	Tulsa (Linebackers)	6	5	0	.545	5	0	1.000	1st MVC	
1984	North Dakota State (DB)	11	2	0	.846	8	1	.889	1st NCC	National Runner-up
1983	Nebraska (Grad Assistant)	12	1	0	.923	7	0	1.000	1st Big 8	Orange Bowl
1982	Nebraska (Grad Assistant)	12	1	0	.923	7	0	1.000	1st Big 8	Orange Bowl Champions
1981	Nebraska (Grad Assistant)	9	3	0	.750	7	0	1.000	1st Big 8	Orange Bowl
Record a	s Assistant Coach (22 years)	177	87	1	.670	106	54	.663		2 National Titles

111-50 (.689) in 14 seasons

177-87-1 (.670) in 22 seasons

Overall Record as a Head Coach

2016 Wyoming Coaching StaffUniversity of Wyoming

Coaches in the Press Box



Brent VigenOffensive Coordinator and Quarterbacks Years at Wyoming: 3rd Alma Mater: North Dakota State '98



Pete Kaligis Defensive Tackles Years at Wyoming: 8th Alma Mater: Washington '94



John Richardson

Cornerbacks

Years at Wyoming: 3rd

Alma Mater: North Dakota State '10

Coaches on the Field



Steve Stanard **Defensive Coordinator** and Linebackers Years at Wyoming: 3rd Alma Mater: Nebraska '89



Running Backs / Fullbacks Years at Wyoming: 3rd

Alma Mater: Miami of Ohio '01



AJ Cooper Special Teams Coordinator and Defensive Ends Years at Wyoming: 3rd Alma Mater: North Dakota State '06



Scott Fuchs Offensive Line

Years at Wyoming: 3rd Alma Mater: North Dakota State '95



Mike Grant Wide Receivers

Years at Wyoming: 1st Alma Mater: Nebraska '93



Curt Mallory Defensive Pass Game Coordinator and Secondary Years at Wyoming: 2nd Alma Mater: Michigan '92





The Mountain West Conference Will Enter Its 18th Season in 2016 2016 Mountain West

Football Standings Mountain Division

	Conference	Overall
Wyoming	0-0 ()	1-0 (1.000)
Air Force	0-0 ()	1-0 (1.000)
Boise State	0-0 ()	1-0 (1.000)
New Mexico	0-0 ()	1-0 (1.000)
Utah State	0-0 ()	1-0 (1.000)
Colorado Stat	e 0-0 ()	0-1 (.000)

West Division

	Conference	Overall
Nevada	0-0 ()	1-0 (1.000)
San Diego St.	0-0 ()	1-0 (1.000)
UNLV	0-0 ()	1-0 (1.000)
Fresno State	0-0 ()	0-1 (.000)
San Jose State	0-0 ()	0-1 (.000)
Hawai'i	0-0 ()	0-2 (.000)

This Week's Schedule

Sat., Sept. 10

Wyoming at Nebraska, 10 a.m. (ESPN2)
Utah State at USC, Noon (PAC-12 Network)
Georgia State at Air Force, Noon (MWN/CI)
UTSA at Colorado State, 1 p.m. (MWN/CI)
Portland State at San Jose State, 2:30 p.m.
Nevada at Notre Dame, 1:30 p.m. (NBC)
UNLV at UCLA, 6 p.m. (PAC-12 Network)
New Mexico at New Mexico State, 6 p.m.
Tenn.-Martin at Hawai'i, 10 p.m. (Oceanic)
Sacramento State at Fresno State, 8 p.m.
California at San Diego State, 8:30 p.m. (CBSSN)
Washington St. at Boise St., 8:15 p.m. (ESPN2)

All times listed are Mountain Time Last Week's Results

Thu., Sept. 1

Weber State 6, at Utah State 45 (MWN-CI) So6th Dakota 21, at New Mexico 48 (ROOT) Jackson State 13, at UNLV 63 (MWNN-CI)

Fri., Sept. 2

Colorado State 7, vs. Colorado 44 (ESPN)

Sat., Sept. 3

N. Illinois 34, at Wyoming 40 (30T) (CBSSN) Boise State 45, at Louisiana 10 (ESPN3) Hawai'i 3, at Michigan 63 (ESPN) Abilene Christian 21, at Air Force 37 (MWN-CI) New Hampshire 0, at San Diego State 31 San Jose State 10, at Tulsa 45 (CBSSN) Cal Poly 27, at Nevada 30 Fresno State 10, at Nebraska 43 (Big Ten Net.)

Wyoming's 201t MW Players of the Week

Offensive Players of the Week

Josh Allen, RSo., QB, Firebaugh, Calif. For his performance vs. Northern Illinois

Mountain West and NCAA Rankings

Head Football Coach, University of Wyoming

Cowboys in the 2016 Mountain West and NCAA Statistical Rankings: Below are where the Wyoming Cowboys rank in the most recent MW and NCAA statistical rankings.

2016 Wyoming Team Rankings in the Mountain West and NCAA Statistical Rankings

Team Category	Average	MW Rank	NCAA Rank (128 Teams)
Scoring Offense	40.0 points per game	No. 5	No. 44
Rushing Offense	243.0 yards per game	No. 5	No. 35
Passing Offense	245.0 yards per game	No. 3	No. 50
Total Offense	488.0 yards per game	No. 6	No. 42
Passing Efficiency	159.2 rating	No. 7	No. 49
First Downs	28 total first downs	Tie No. 3	No. 15
Scoring Defense	34.0 points per game	No. 8	No. 100
Rushing Defense	133.0 yards per game	No. 6	No. 69
Passing Defense	329.0 yards per game	No. 12	No. 111
Total Defense	462.0 yards per game	No. 9	No. 98
Pass Defense Efficiency	157.8 rating	No. 10	No. 98
Fewest Opponent First Downs	19 first downs per game	No. 7	No. 64
Field-Goal Percentage	50.0 percent (2 of 4)	Tie No. 7	NA
PAT Kicking Percentage	1.000 percent (4 of 4)	Tie No. 1	NA
Net Punting	35.3 net yards per punt	No. 7	No. 90
Punt Returns	-0.2 yards per return	No. 10	No. 117
Punt Return Coverage	7.7 yards per return	No. 11	No. 93
Kickoff Returns	31.7 yards per return	No. 2	No. 11
Kickoff Return Coverage	23.3 yards per return	No. 7	Tie No. 86
Turnover Margin	+1.00 turnover margin per game	Tie No. 3	Tie No. 25
Most Turnovers Gained	1 total turnovers gained	Tie No. 4	Tie No. 57
Fewest Turnovers Lost	0 total turnovers lost	Tie No. 1	Tie No. 1
Time of Possession	35:39 minutes per game	No. 1	No. 17
Third-Down Conversion %	38.9 percent (7 of 18)	No. 7	No. 77
Opp. Third-Down Conv. %	27.8 percent (5 of 18)	No. 2	No. 38
Fourth-Down Conversion%	100.0 percent (1 of 1)	Tie No. 1	Tie No. 1
Opp. Fourth-Down Conversion %	33.3 percent (1 of 3)	No. 4	No. 64
Red-Zone Offense	83.3 percent (5 of 6)	No. 7	No. 61
Red-Zone Defense	100.0 percent (3 of 3)	Tie No. 7	Tie No. 65
Fewest Penalty Yards	100.0 yards per game	No. 12	No. 113
Fewest Penalties	10.0 penalties per game	No. 12	No. 108
Sacks By	1.00 sacks per game	Tie No. 8	No. 75
Sacks Against	0.00 sacks per game	Tie No. 1	Tie No. 1
Tackles for Losses	7.00 TFLs per game	No. 3	No. 44
Tackles for Losses Against	7.00 TFLs per game	No. 8	No. 86
_			

2016 Wyoming Players in the NCAA Rankings (Listed Alphabetically by Player)

	75 percent of their teams' games during the seaso		
Individual Category	Average	MWC Rank	NCAA Rank (Top 100)
Josh Allen, Total Offense	315.0 yards per game	No. 2	No. 25
Josh Allen, Points Responsible/Game	18.0 points responsible for per game	No. 1	No. 27
Josh Allen, Passing Yards per Game	245.0 yards per game	No. 3	No. 41
Josh Allen, Total Passing Yards	245 total passing yards	No. 4	No. 42
Josh Allen, Passing Yards per Attempt	8.45 yards per attempt	No. 4	No. 42
Josh Allen, Passing Efficiency	159.2 rating	No. 5	No. 44
Josh Allen, Completion Percentage	65.5 percent	No. 4	No. 48
Josh Allen, Completions per Game	19.00 completions per game	No. 2	No. 50
Josh Allen, Passing Yards per Comp.	12.89 yards per completion	No. 5	No. 53
Rico Gafford, Solo Tackles/Game	7.0 solo tackles per game	Tie No. 6	Tie No. 36
Tanner Gentry, Receptions per Game	8.0 receptions per game	No. 2	No. 19
Tanner Gentry, Receiving Yards/Game	104.0 yards per game	No. 7	No. 39
Carl Granderson, Sacks per Game	1.00 sacks per game	No. 5	No. 41
Brian Hill, Rushing Yards per Game	125.0 yards per game	No. 3	No. 24
Brian Hill, Total Rushing Yards	125 rushing yards	No. 4	No. 25
Brian Hill, Scoring	12.0 points per game	No. 4	No. 27
Brian Hill, Points Responsible/Game	12.0 points responsible for per game	No. 6	No. 78
Brian Hill, All-Purpose Yards	130.0 yards per game	No. 10	No. 80
Antonio Hull, Passes Defended	2.0 per game	No. 3	No. 19
Jake Maulhardt, Receiving Yards/Game	106.0 yards per game	No. 6	No. 35
Jake Maulhardt, Receptions per Game	5.0 per game	No. 6	No. 85
D.J. May, Kickoff Returns	31.7 yards per return	No. 1	No. 10
D.J. May, Combined Kick Returns	95 total yards	No. 4	No. 21
D.J. May, Solo Tackles/Game	7.0 solo tackles per game	Tie No. 6	Tie No. 36
D.J. May, Tackles per Game	9.0 tackles per game	No. 9	No. 80
Cooper Rothe, Field Goals per Game	2.00 per game	No. 1	No. 15
Cooper Rothe, Field-goal Percentage	50.0 percent	No. 7	No. 67
Logan Wilson, Fumbles Recovered	1 fumbles recovered	Tie No. 1	Tie No. 3
Logan Wilson, Solo Tackles/Game	7.0 solo tackles per game	Tie No. 6	Tie No. 36
Logan Wilson, Tackles per Game	9.0 tackles per game	No. 9	No. 80
Andrew Wingard, Tackles per Game	12.0 tackles per game	No. 4	No. 20
Andrew Wingard, Solo Tackles/Game	7.0 solo tackles per game	Tie No. 6	Tie No. 36
Ethan Wood, Punting	39.2 yards per punt	No. 5	No. 55
	layers in the Mountain West Rankings (Listed Alp		
Individual Category	Average	MWC Rank	NCAA Rank
Insh Allen Rushing Yards per Game	70.0 rushing yards	No. 10	NΑ

Josh Allen, Rushing Yards per Game 70.0 rushing yards Rico Gafford, Tackles per Game 8.0 tackles per game No. 15 NA Tanner Gentry, All-Purpose Yards 114.0 yards per game No. 13 NA Jake Maulhardt, All-Purpose Yards 106.0 yards per game Cooper Rothe, Scoring 10.0 points per game
Cooper Rothe, Points Responsible/Game 10.0 points responsible for per game No. 12 NΑ No. 20 NA No. 15 Lucas Wacha, Tackles per Game NA 8.0 tackles per game



2016 Wyoming Depth Chart

(As of Monday, Sept. 5, 2016)

Defense

Field Cornerbacks

Antonio Hull (5-10, 188, So., Diamond Bar, Calif.) <u>OR</u>
 Robert Priester (5-9, 180, Jr., Tampa, Fla.)

Free Safeties

28 Andrew Wingard (6-0, 207, So., Arvada, Colo.) 31 Chavez Pownell Jr. (5-11, 198, So., Tampa,Fla.)

Strong Safeties

6 Marcus Epps (6-0, 203, So., Los Angeles, Calif.) 8 Jalen Ortiz (5-10, 196, RJr., Peoria, Ariz.)

Boundary Cornerbacks

5 Rico Gafford (5-11, 180, Jr., West Des Moines, Iowa) 27 Davion Freeman (5-9, 169, RFr., Del City, Okla.)

Strong-Side (SAM) Linebackers/Nickel Backs

7 D.J. May (5-11, 216, Sr., Federal Way, Wash.) 23 Tim Kamana (5-11, 213, Jr., Honolulu, Hawai'i)

Middle (MIKE) Linebackers

45 Lucas Wacha (6-1, 230, Sr., Texarkana, Texas) 11 Eric Nzeocha (6-3, 225, Sr., Neusitz, Germany)

Weak-Side (WILL) Linebackers

30 Logan Wilson (6-2, 225, RFr., Casper, Wyo.) 46 Cassh Maluia (6-0, 223, Fr., Paramount, Calif.)

Defensive Ends

91 Carl Granderson (6-5, 243, So., Sacramento, Calif.) 58 Nela Lolohea (6-1, 253, Jr., Hawthorne, Calif.)

Nose Tackles

57 Chase Appleby (6-0, 268, Sr., Frisco, Texas) 96 Sidney Malauulu (6-3, 301, So., Seoul, South Korea)

Defensive Tackles

87 Conner Cain (6-4, 279, So., Littleton, Colo.) 93 Youhanna Ghaifan (6-4, 290, RFr., Grand Island, Neb.)

Defensive Ends

Josiah Hall (6-1, 237, RFr., Colorado Springs, Colo.) <u>OR</u>
Kevin Prosser (6-2, 215, So., Aurora, Colo.)

Specialists

Punters

41 Ethan Wood (6-3, 176, Sr., Colorado Springs, Colo.) 40 Cooper Rothe (5-11, 170, Fr., Longmont, Calif.)

Place-kickers

40 Cooper Rothe (5-11, 170, Fr., Longmont, Calif.) 41 Ethan Wood (6-3, 176, Sr., Colorado Springs, Colo.)

Long Snappers

94 Brendan Turelli (6-2, 230, Sr., Phoenix, Ariz.) 36 Drew Van Maanen (6-1, 241, Jr., Parker, Colo.)

Offense

Ouarterbacks

Josh Allen (6-5, 222, RSo., Firebaugh, Calif.)
 Nick Smith (6-4, 229, So., Merritt Island, Fla.)

Running Backs

Brian Hill (6-1, 219, Jr., Belleville, Ill.)
 Shaun Wick (5-10, 210, RSr., Oxnard, Calif.)

Fullbacks

36 Drew Van Maanen (6-1, 241, Jr., Parker, Colo.) 48 Jordan Ellis (6-2, 250, Sr., Colorado Springs, Colo.)

Wide Receivers (X)

Jake Maulhardt (6-6, 230, Sr., Camarillo, Calif.)
 James Price (6-2, 208, So., Camas, Wash.)

Wide Receivers (Z)

4 Tanner Gentry (6-2, 210, Sr., Aurora, Colo.) 14 C.J. Johnson (6-2, 196, RFr., Bellevue, Neb.)

Tight Ends (Y)

Jacob Hollister (6-4, 239, Sr., Bend, Ore.)
 Tyree Mayfield (6-3, 237, So., St. Joseph, Mo.) <u>OR</u>
 Josh Harshman (6-3, 226, So., Casper, Wyo.)

Left Tackles

72 Zach Wallace (6-7, 297, So., Lake Zurich, Ill.) 77 Pahl Schwab (6-5, 306, RFr., Afton, Wyo.)

Left Guards

Gavin Rush (6-3, 301, Fr., Phillips, Neb.)Cole Turner (6-4, 280, So., Cedar Rapids, Iowa)

Centers

73 Chase Roullier (6-4, 313, Sr., Savage, Minn.)

60 Du'Ryan Ebbesen (6-2, 309, Sr., St. Croix, Virgin Islands)

Right Guards

61 Kaden Jackson (6-2, 294, So., Kingfisher, Okla.) 75 Kurtis Stirneman (6-5, 296, Jr., Lakewood, Ill.)

Right Tackles

Ryan Cummings (6-6, 319, Jr., Littleton, Colo.)Brinkley Jolly (6-5, 273, So., Liberty, Mo.)

Specialists

Kickoff Returners

(No. 1 Tandem)

7 D.J. May (5-11, 216, Sr., Federal Way, Wash.) 22 Nico Evans (5-9, 206, So., Los Angeles, Calif.)

(No. 2 Tandem)

5 Rico Gafford (5-11, 180, Jr., West Des Moines, Iowa) 25 Austin Conway (5-10, 172, RFr., Aurora, Colo.)

Punt Returners

Austin Conway (5-10, 172, RFr., Aurora, Colo.)
 Tanner Gentry (6-2, 210, Sr., Aurora, Colo.)

Holders

18 Nick Szpor (6-3, 202, Fr., Fresno, Calif.)

41 Ethan Wood (6-3, 176, Sr., Colorado Springs, Colo.)



Players Who Will Return for 2016 Season After Missing All or Part of 2015 Season Due to Injury: The

Wyoming Cowboys suffered a number of key injuries during the 2015 season. Here are some of those key players who missed significant playing time last year that will return in 2016.

- •Josh Allen, RSo., QB, A broken clavicle in the second game of season versus Eastern Michigan ended Allen's 2015 season prematurely. He played in only the first two series of the Eastern Michigan game before breaking his collarbone on that second series. Allen missed the rest of the 2015 season. He was granted a medical hardship and will have three years of eligibility remaining. Allen came to Wyoming in 2015 from Reedley Community College in California where he played one season.
- •Chase Appleby, Sr., NT, A sprained MCL forced him to miss the final five games of the 2015 season. Appleby started five of the first seven games of his junior season before suffering the season-ending injury.
- •Tanner Gentry, Sr., WR, Missed the final five games of the 2015 season following a shoulder injury suffered against Nevada in Week 7. He was leading the Mountain West and ranked 16th in the nation in receiving yards per game (98.7) entering the Nevada game.
- •Shaun Wick, RSr., RB, Suffered a concussion early in the fourth game of the 2015 season versus New Mexico and missed the final eight games of the season. Granted a medical hardship giving him his senior year back. Wick had never redshirted at Wyoming, having played since his true freshman season of 2012. He enters the 2015 season ranked No. 9 in school history in career rushing yards, with

Players Who Have Changed Positions Since the 2015 Season:

There are a few players who have switched to new positions since the 2015 season.

	New	Old
<u>Players</u>	<u>Position</u>	<u>Position</u>
Ryan Cummings, Jr.	RT	LT
Josiah Hall, RFr.	DE	LB
Adam Pilapil, So.	LB	FS
Chase Roullier, Sr.	C	OG
Zach Wallace, So.	LT	RT
Logan Wilson, RFr.	LB	SS

Players Who Have Changed

Numbers for 2016 Season: Here is a list of Cowboys who changed jersey numbers for the 2016 season.

	New	Old	
<u>Players</u>	<u>Number</u>	Number	
Brian Hill	5	8	
Marcus Epps	6	35	
Jalen Ortiz	8	29	
Jaylon Watson	15	38	
Trevor Meader	51	68	

2016 Personnel Picture

University of Wyoming Football

2016 Wyoming Starters Returning

Starters Returning: 17 (8 Offense, 8 Defense, 1 Special Teams)

Offensive Starters Returning (8)

Ryan Cummings, Jr., OT (19 Career Starts) Tanner Gentry, Sr., WR (16 Career Starts) Brian Hill, Jr., RB (15 Career Starts) Jacob Hollister, Sr., TE (19 Career Starts) Jake Maulhardt, Sr., WR (15 Career Starts) Chase Roullier, Sr., OG (28 Career Starts) Drew Van Maanen, Jr., FB (7 Career Starts) Zach Wallace, So., OT (10 Career Starts)

Defensive Starters Returning (8)

Marcus Epps, So., SS (11 Career Starts) Antonio Hull, So., CB (9 Career Starts) Tim Kamana, Jr., LB (16 Career Starts) Sidney Malauulu, So., NT (6 Career Starts) D.J. May, Sr., LB/Nickel (13 Career Starts) Robert Priester, Jr., CB (17 Career Starts) Lucas Wacha, Sr., LB (26 Career Starts) Andrew Wingard, So., FS (11 Career Starts)

Special Teams Starters Returning (1)

Ethan Wood, Sr., P (36 Career Starts)

2016 Wyoming Starters Lost

Starters Lost: 7 (3 Offense, 3 Defense, 1 Special Teams)

Offensive Starters Lost (3)

Troy Boyland, Sr., OG (10 Career Starts) Cameron Coffman, RSr., QB (9 Career Starts) Charlie Renfree, Jr., C (11 Career Starts)

Defensive Starters Lost (3)

Siaosi Hala'api'api, Sr., DE (26 Career Starts) Uso Olive, Jr., DT (23 Career Starts) Eddie Yarbrough, Sr., DE (39 Career Starts)

Special Teams Starters Lost (1)

Tristan Bailey, Fr., K (12 Career Starts)

2016 Wyoming Football Signees

Deering, N.D.

Ada, Okla.

Signees: 23 (10 Offense, 12 Defense, 1 Special Teams)

Junior-College Signees (3)

Dustin Weeks

Shiloh Windsor

Name	Pos.	Ht.	Wt.	CI.	<u>Hometown</u>
Rico Gafford	CB	5-11	180	Jr.	West Des Moines, Iowa
Taniela Lolohea	DE	6-1	245	Jr.	Hawthorne, Calif.
Hunter Van Emmeri	k DT	6-4	281	Jr.	Ferndale, Calif.
High-School Signed	es (20))			
Name	Pos	Ht.	Wt.	Cl.	<u>Hometown</u>
Ja'Chai Baker	DL	6-6	260	Fr.	Council Bluffs, Iowa
Parker Dumas	WR	6-5	200	Fr.	North Bend, Wash.
Chandler Garrett	QB	6-5	205	Fr.	Yukon, Okla.
Mike Green II	RB	5-11	205	Fr.	Sacramento, Calif.
Tyler Hall	CB	5-10	175	Fr.	Hawthorne, Calif.
Alijah Halliburton	S	6-2	175	Fr.	Aurora, Colo.
Drew Harvey	LB	6-0	210	Fr.	Crete, III.
Adrian King	LB	6-1	220	Fr.	Denver, Colo.
Cassh Maluia	LB	6-0	210	Fr.	Paramount, Calif.
Sam Maughan	TE	6-3	220	Fr.	Beavercreek, Ore.
Jahmari Moore	LB	6-2	215	Fr.	Oak Park, III.
John Okwoli	WR	6-2	205	Fr.	Phoenix, Ariz.
Cooper Rothe	K	5-11	155	Fr.	Longmont, Colo.
Gavin Rush	OL	6-3	285	Fr.	Phillips, Neb.
Braden Smith	S	5-10	175	Fr.	Lakewood, Colo.
Alec Stewart	TE	6-4	240	Fr.	Aliso Viejo, Calif.
Zach Taylor	FB	5-11	210	Fr.	Gillette, Wyo.
Jace Webb	OL	6-4	295	Fr.	Hollis, Okla.

OL 6-8 265

DE 6-3 220 Fr.

2016 Personnel Picture

University of Wyoming Football

2016 Wyoming Letterwinners Returning

Letterwinners Returning: 44 (21 Offense, 20 Defense, 3 Special Teams)

Offensive Letterwinners Returning, 2016 Class Listed (21)

Ryan Cummings, Jr., OT Jordan Ellis, Sr., FB Nico Evans, So., RB Tanner Gentry, Sr., WR Josh Harshman, So., TE Brian Hill, Jr., RB Jacob Hollister, Sr., TE Kaden Jackson, So., OG Brinkley Jolly, So., OT Matt List, So., FB Jake Maulhardt, Sr., WR Tyree Mayfield, So., TE

Kellen Overstreet, So., RB

Joseph Parker, So., WR

James Price, So., WR

Chase Roullier, Sr., OG

Nick Smith, So., QB

Kurtis Stirneman, Jr., OG

Drew Van Maanen, Jr., FB/LS

Zach Wallace, So., OT

Shaun Wick, RSr., RB

Defensive Letterwinners Returning, 2016 Class Listed (20)

Chase Appleby, Sr., NT

Conner Cain, So., DT

Marcus Epps, So., SS

Dalton Fields, Jr., NT

Carl Granderson, So., DE

Antonio Hull, So., CB

Christian Irving, So., LB

Tim Kamana, Jr., LB

Adam Kinder, Sr., DE

Anthony Makransky, So., S

Sidney Malauulu, So., DT/NT

D.J. May, Sr., LB/Nickel

Devin McKenna, Sr., LB

Eric Nzeocha, Sr., LB

Adam Pilapil, So., LB

Chavez Pownell Jr., So., SS

Robert Priester, Jr., CB

Kevin Prosser, So., DE

Lucas Wacha, Sr., LB Andrew Wingard, So., FS

Special Teams Letterwinners Returning, 2016 Class Listed (3)

Justin Martin, Sr., P/K Brendan Turelli, Sr., LS Ethan Wood, Sr., P/K

2016 Wyoming Letterwinners Lost Letterwinners Lost: 20 (11 Offense, 8 Defense, 1 Special Teams)

Offensive Letterwinners Lost, 2015 Class Listed (11)

Justin Berger, Sr., WR

Troy Boyland, Sr., OG

Cameron Coffman, RSr., QB

Rafe Kiely, Sr., C

Taylor Knestis, So., OT

Tayton Montgomery, Fr., WR

Justice Murphy, So., WR

Charlie Renfree, Jr., C

Joshua Tapscott, So., RB

Tom Thornton, Sr., WR

Aaron Young, RSo., QB

Defensive Letterwinners Lost, 2015 Class Listed (8)

Luis Bach, So, LB

Jacob English, Sr.,NT

Tyran Finley, Sr., CB

Siaosi Hala'api'api, Sr., DE

C.J. Jennings, So., CB

Uso Olive, Jr., DT

Will Tutein, Jr., LB

Eddie Yarbrough, Sr., DE

Special Teams Letterwinners Lost, 2015 Class Listed (1)

Tristan Bailey, Fr., K

2016 Other Returning Players

Other Returning Players: 24 (13 Offense, 11 Defense, 0 Special Teams)

Redshirts and Squadmen Returning on Offense (13)

Josh Allen, RSo., QB

Richard Bettencourt, So., OG

Austin Conway, RFr., WR

Boyd Draeger, RFr., C

Du'Ryan Ebbesen, Sr., C

Austin Fort, So., TE

Garrett Gardner, RFr., RB

Milo Hall, RFr., RB

Isaac Jefferson, RFr., WR

C.J. Johnson, RFr., WR

Eli Moody, Sr., OT

Pahl Schwab, RFr., OT

Cole Turner, So., OG

Redshirts and Squadmen Returning on Defense (11)

Davion Freeman, RFr., CB

Youhanna Ghaifan, RFr., DT

Brent Gilliland, RFr., DE

Josiah Hall, RFr., DE

Austin Lopez, RFr., So.

Trevor Meader, Sr., DE

Jalen Ortiz, RJr., FS/N Ethan Patrick, Jr., CB

Jaylon Watson, RFr., LB

Logan Wilson, RFr., LB

Ben Wisdorf, RFr., LB

Redshirts and Squadmen Returning on Special Teams (0)





2016 Participation List/Starting LineupsUniversity of Wyoming Football

2016 Player Participation and Starting History

			Caree	r						2016	Seaso	n						
		2013	2014	2015								Boise	Utah				Career	
No.	Players	G/GS)		(G/GS)		NU	UCD	EMU	CSU	AFA	Nevad	a State	USU	UNLV	SD	UNM	(G/GS)	
17	Josh Allen, qb	HS	JC	2/1	GS												3/2	1
57	Chase Appleby, nt	0/0	12/1	7/5 0/0	GS												20/7 1/0	1
69 87	Richard Bettencourt, og Conner Cain, dt	HS HS	RS RS	11/1	G GS												1/0	1
25	Austin Conway, wr	113	1/2	RS	G												1/0	'
59	Ryan Cummings, ot	HS	7/7	12/12	GS												20/20	20
48	Jordan Ellis, fb	TR	12/0	8/1	G												21/1	
6	Marcus Epps, fs	HS	RS	11/11	GS												12/12	11
22	Nico Evans, rb	HS	RS	10/0	G												11/0	
98	Dalton Fields, nt	RS	11/0	12/0	G												24/0	
81	Austin Fort, te		RS	JC	G												1/0	
27	Davion Freeman, cb		HS	RS	G												1/0	
5	Rico Gafford, cb			JC	GS												1/1	1
4	Tanner Gentry, wr	12/8	12/3	7/5	GS												32/17	1
93	Youhanna Ghaifan, dt		HS	RS	G												1/0	4
91 53	Carl Granderson, de		HS HS	12/0 RS	GS GS												13/1 1/1	1 1
16	Josiah Hall, de Milo Hall, rb		HS	RS	GS												0/0	'
3	Alijah Halliburton, s		113	HS	G												1/0	
33	Josh Harshman, te		HS	11/0	G												12/0	
5	Brian Hill, rb	HS	12/4	12/11	GS												25/16	12
88	Jacob Hollister, te	JC	12/7	12/11	GS												25/20	18
21	Antonio Hull, cb		HS	12/9	GS												13/10	10
12	Christian Irving, lb		HS	6/0	G												7/0	
61	Kaden Jackson, og		HS	11/2	GS												12/3	1
14	C.J. Johnson, wr		HS	RS	G												1/0	
74	Brinkley Jolly, ot	HS	RS	1/0													1/0	
23	Tim Kamana, lb/n	RS	12/8	12/8	G												25/16	
86	Adam Kinder, de	SQ	1/0	0/0													1/0	
47	Matt List, fb	HS	RS	3/0													3/0	
58	Nela Lolohea, de			JC	G												1/0	
19	Anthony Makransky, cb		HS	8/2													8/2	
96	Sidney Malauulu, nt	HS	RS	12/6	G												13/6	
46	Cassh Maluia, lb	12/0	F /O	HS 0/0	G												1/0	
39 83	Justin Martin, k	12/0	5/0 12/5	0/0 12/10	CS												17/0 36/16	7
83 7	Jake Maulhardt, wr D.J. May, lb/n 11/3	11/0 RS	6/0	12/10	GS GS												36/16 29/14	7 11
85	Tyree Mayfield, te	V2	RS	12/8	G												13/8	11
44	Devin McKenna, lb	SQ	RS	4/0	J												4/0	
11	Eric Nzeocha, lb	12/0	12/0	11/5	G												36/5	
13	John Okwoli, wr	12,0	. 2.70	HS	G												1/0	
8	Jalen Ortiz, fs/n		UCLA	RS	G												1/0	
29	Kellen Overstreet, rb		HS	12/0													12/0	
3	Joseph Parker, wr		HS	12/4	G												13/4	
32	Adam Pilapil, fs	HS	RS	11/1													11/1	
31	Chavez Pownell Jr., ss	HS	RS	11/1	G												12/1	
80	James Price, wr		HS	12/4	G												13/4	
2	Robert Priester, cb	HS	11/7	11/10	G												23/17	
42	Kevin Prosser, de		HS	12/0	G												13/0	1
40	Cooper Rothe, k	10/4	12/12	HS	GS												1/1	1
73 55	Chase Roullier, c/og RS Gavin Rush, og	10/4	12/12	12/12 HS	GS GS												35/29 1/1	28 1
55 15	Nick Smith, qb	HS	RS	пэ 5/2	-03												5/2	'
75	Kurtis Stirneman, og	RS	SQ	10/0	G												11/0	
18	Nick Szpor, qb/holder		34	HS	G												1/0	
94	Brendan Turelli, Is HS	12/0	12/0	12/0	G												37/0	
67	Cole Turner, og	HS	RS	0/0													0/0	
36	Drew Van Maanen, fb HS		12/7	12/3	GS												25/11	1
45	Lucas Wacha, lb RS	12/11	12/4	11/11	GS												36/27	6
72	Zach Wallace, ot		HS	12/10	GS												13/11	11
																	-	





2016 Participation List/Starting LineupsUniversity of Wyoming Football

2016 Player Participation and Starting History

			Caree	er				2010	6 Seaso	on							
No.	Players	2013 G/GS)	2014 (G/GS)	2015 (G/GS)	NIU	NU	UCD	EMU	CSU	AFA	Boise Nevada State	Utah USU	UNLV	SD	UNM	Career (G/GS)	
15	Jaylon Watson, lb		HS	RS	G											1/0	
21	Shaun Wick, rb 11/2	12/10	9/8	4/1	G											37/21	
30	Logan Wilson, ss		HS	RS	GS											1/1	1
28	Andrew Wingard, fs		HS	12/11	GS											13/12	12
41	Ethan Wood, p	12/12	12/12	12/12	GS											37/37	37
G - I	Redshirted ndicates number of games																
GS-	Indicates number of game	s started	that sea	son.													

Cons. GS - Indicates <u>current</u> streaks of consecutive games started

				2016 Ga	me-by-G	ame Sta	rters				
	Offe	nsive Gar	ne-by-Gam	e Starters	;						
Game	QB	RB	FB	WR	WR	TE	LT	LG	C	RG	RT
Northern Illinois at Nebraska UC Davis at Eastern Michigar at Colorado State Air Force at Nevada Boise State Utah State at UNLV San Diego State at New Mexico			Van Maanen	Gentry	Maulhardt	Hollister	Wallace	Rush	Roullier	Jackson	Cumming
Defensive Ga Game	FCB	FS FS	SS	ВСВ	LB (SAM/N)	LB (MIKE)	LB (WILL)	DE	DT	NT	DE
Northern Illinois at Nebraska UC Davis at Eastern Michigar at Colorado State Air Force at Nevada Boise State Utah State at UNLV San Diego State at New Mexico	Hull	Wingard		Gafford	May	Wacha	Wilson	Granderson	Cain	Appleby	J. Hall

2016 Season Captains

<u>Team Captains</u> #6 Marcus Epps, So., SS, Los Angeles, Calif. #17 Josh Allen, RSo., QB, Firebaugh, Calif. #45 Lucas Wacha, Sr., LB, Texarkana, Texas #73 Chase Roullier, Sr., C/OG, Savage, Minn. #88 Jacob Hollister, Sr., TE, Bend, Ore.





2016 Roster University of Wyoming Football

2016 University of Wyoming Cowboy Football Alphabetical Roster

				Alp	habetica	ıl Rostei	r
No.	Name	Pos.	Ht.	Wt.	Class	Ex.	Hometown (Last School)
17	Josh Allen	QB	6-5	222	RSo.	RS	Firebaugh, Calif. (Reedley CC, Calif.)
57	Chase Appleby	NT	6-0	268	Sr.	2L	Frisco, Texas (Centennial)
97	Ja'Chai Baker	DT	6-6	283	Fr.	HS	Council Bluffs, Iowa (Lewis Central)
69	Richard Bettencourt	OG	6-3	310	So.	SQ	Meridian, Idaho (Meridian)
87	Conner Cain	DT	6-4	279	So.	1L	Littleton, Colo. (Heritage)
25		WR	5-10	172	RFr.	RS	
	Austin Conway						Aurora, Colo. (Overland)
59	Ryan Cummings	ОТ	6-6	319	Jr.	2L	Littleton, Colo. (Valor Christian)
65	Boyd Draeger	C	6-4	296	RFr.	RS	Lakeville, Minn. (Lakeville North)
89	Parker Dumas	WR	6-5	200	Fr.	HS	North Bend, Wash. (Mount Si)
60	Du'Ryan Ebbesen	C	6-2	309	Sr.	SQ	St. Croix, Virgin Islands (Cheyenne Central)
48	Jordan Ellis	FB	6-2	250	Sr.	2L	Colorado Springs, Colo. (UT-San Antonio)
6	Marcus Epps	SS	6-0	203	So.	1L	Los Angeles, Calif. (Edison)
22	Nico Evans	RB	5-9	206	So.	1L	Los Angeles, Calif. (Loyola)
98	Dalton Fields	NT	6-3	284	Jr.	2L	Colorado Springs, Colo. (Pine Creek)
81	Austin Fort	TE	6-4	231	So.	JC	Gillette, Wyo. (Chabot CC, Calif.)
27	Davion Freeman	CB	5-9	169	RFr.	RS	Del City, Okla. (Del City)
5D	Rico Gafford	СВ	5-11	180	Jr.	JC	West Des Moines, Iowa (Iowa Western CC, Iowa)
28D	Garrett Gardner	RB	6-0	205	RFr.	RS	St. Paul, Minn. (Central)
11D	Chandler Garrett	QB	6-5	213	Fr.	HS	Yukon, Okla. (Mustang)
						3L	Aurora, Colo. (Grandview)
4	Tanner Gentry	WR	6-2	210	Sr.		, , , ,
93	Youhanna Ghaifan	DT	6-4	290	RFr.	RS	Grand Island, Neb. (Central Catholic)
99	Brent Gilliland	DT	6-2	274	RFr.	RS	Sterling, Colo. (Sterling)
91	Carl Granderson	DE	6-5	243	So.	1L	Sacramento, Calif. (Grant)
23D	Mike Green II	RB	5-11	205	Fr.	HS	Sacramento, Calif. (Grant)
53	Josiah Hall	DE	6-1	237	RFr.	RS	Colorado Springs, Colo. (Falcon)
16	Milo Hall	RB	5-8	190	RFr.	RS	Denver, Colo. (Cherry Creek)
9	Tyler Hall	CB	5-10	184	Fr.	HS	Hawthorne, Calif. (Junipero Serra)
3D	Álijah Halliburton	S	6-2	180	Fr.	HS	Aurora, Colo. (Overland)
33	Josh Harshman	TE	6-3	226	So.	1L	Casper, Wyo. (Natrona County)
47D	Drew Harvey	LB	6-0	234	Fr.	HS	Crete, Ill. (Crete Monee)
5	Brian Hill	RB	6-1	219	Jr.	2L	Belleville, III. (Belleville West)
88	Jacob Hollister	TE	6-4	239	Sr.	2L	Bend, Ore. (Arizona Western CC, Ariz.)
21D	Antonio Hull	CB	5-10	188	So.	1L	Diamond Bar, Calif. (Diamond Bar)
				208			
12	Christian Irving	LB/N	5-11		So.	1L	Fort Lauderdale, Fla. (American Heritage)
61	Kaden Jackson	OG	6-2	294	So.	1L	Kingfisher, Okla. (Kingfisher)
14	C.J. Johnson	WR	6-2	196	RFr.	RS	Bellevue, Neb. (Bellevue West)
74	Brinkley Jolly	OT	6-5	273	So.	1L	Liberty, Mo. (Liberty North)
23	Tim Kamana	LB/N	5-11	213	Jr.	2L	Honolulu, Hawai'i (West Point Prep)
86	Adam Kinder	DE	6-2	252	Sr.	1L	Newport Beach, Calif. (Newport Harbor)
50	Adrian King	LB	6-1	220	Fr.	HS	Denver, Colo. (George Washington)
47	Matt List	FB	5-11	240	So.	1L	Colorado Springs, Colo. (Pine Creek)
58	Nela Lolohea	DE	6-1	253	Jr.	JC	Hawthorne, Calif. (El Camino CC, Calif.)
54	Austin Lopez	LB	6-3	223	RFr.	RS	Colorado Springs, Colo. (Palmer)
19	Anthony Makransky	SS	5-10	184	So.	1L	Friendswood, Texas (Friendswood)
96	Sidney Malauulu	NT	6-3	301	So.	1L	Seoul, South Korea (Buena H.S., Ariz.)
46	Cassh Maluia	LB	6-0	223	Fr.	HS	Paramount, Calif. (Paramount)
39	Justin Martin	K/P	5-10	187	Sr.	1L	Oakdale, Calif. (Oakdale)
87D	Sam Maughan	TE	6-3	220	Fr.	HS	Beavercreek, Ore. (Oregon City)
83	Jake Maulhardt	WR	6-6	230	Sr.	3L	Camarillo, Calif. (Camarillo)
7	D.J. May	LB/N	5-11	216	Sr.	3L	Federal Way, Wash. (Federal Way)
85	Tyree Mayfield	TE	6-3	237	So.	1L	St. Joseph, Mo. (Central)
44	Devin McKenna	LB	6-2	228	Sr.	1L	Millstone, N.J. (Sacred Heart University, Conn.)
51	Trevor Meader	DE	6-4	239	Sr.	SQ	Lincoln, Neb. (Wayne State College)
62	Eli Moody	OT	6-3	281	Sr.	SQ	Lovell, Wyo. (Rocky Mountain College)
52	Jahmari Moore	LB	6-2	219	Fr.	HS	Oak Park, III. (Oak Park and River Forest)



2016 RosterUniversity of Wyoming Football

Alphabetical Roster (Continued)

No.	Name	Pos.	Ht.	Wt.	Class	Ēx.	Hometown (Last School)
11	Eric Nzeocha	LB	6-3	225	Sr.	3L	Neusitz, Germany (FOS Ansbach)
13	John Okwoli	WR	6-2	205	Fr.	HS	Phoenix, Ariz. (North Canyon)
8	Jalen Ortiz	FS/N	5-10	196	RJr.	RS	Peoria, Ariz. (UCLA)
29	Kellen Overstreet	RB	5-11	196	So.	1L	Hamilton, Mo. (Penney)
3	Joseph Parker	WR	5-10	185	So.	1L	Castle Rock, Colo. (Cherry Creek)
13D	Ethan Patrick	CB	6-0	191	Jr.	SQ	St. Croix, Virgin Islands (Laurel H.S., Md.)
32	Adam Pilapil	LB	6-1	211	So.	1L	Torrance, Calif. (Loyola)
31	Chavez Pownell Jr.	FS	5-11	198	So.	1L	Tampa, Fla. (Jefferson)
80	James Price	WR	6-2	208	So.	1L	Camas, Wash. (Camas)
2	Robert Priester	CB	5-9	180	Jr.	2L	Tampa, Fla. (Robinson)
42	Kevin Prosser	DE	6-2	215	So.	1L	Aurora, Colo. (Overland)
40	Cooper Rothe	K	5-11	170	Fr.	HS	Longmont, Colo. (Longmont)
73	Chase Roullier	C/OG	6-4	313	Sr.	3L	Savage, Minn. (Burnsville)
55	Gavin Rush	OG	6-3	301	Fr.	HS	Phillips, Neb. (Aurora)
77	Pahl Schwab	OT	6-5	306	RFr.	RS	Afton, Wyo. (Star Valley)
24	Braden Smith	CB	5-10	177	Fr.	HS	Lakewood, Colo. (Lakewood)
15	Nick Smith	QB	6-4	229	So.	1L	Merritt Island, Fla. (Merritt Island)
82	Alec Stewart	TE	6-4	223	Fr.	HS	Aliso Viejo, Calif. (Santa Margarita Catholic)
75	Kurtis Stirneman	OG	6-5	296	Jr.	1L	Lakewood, Ill. (Marian Central Catholic)
18	Nick Szpor	QB	6-3	202	Fr.	HS	Fresno, Calif. (Central)
35	Zach Taylor	FB	5-11	214	Fr.	HS	Gillette, Wyo. (Campbell County)
94	Brendan Turelli	LS	6-2	230	Sr.	3L	Phoenix, Ariz. (Arcadia)
67	Cole Turner	OG	6-4	280	So.	SQ	Cedar Rapids, Iowa (Xavier)
95	Hunter Van Emmerik	DT	6-4	281	Jr.	JC	Ferndale, Calif. (College of the Redwoods CC, Calif.)
36	Drew Van Maanen	FB/LS	6-1	241	Jr.	2L	Parker, Colo. (Chaparral)
45	Lucas Wacha	LB	6-1	230	Sr.	3L	Texarkana, Texas (Pleasant Grove)
72	Zach Wallace	OT	6-7	297	So.	1L	Lake Zurich, Ill. (Lake Zurich)
15D	Jaylon Watson	LB	6-0	239	RFr.	RS	Broken Bow, Okla. (Broken Bow)
71	Jace Webb	OL	6-4	321	Fr.	HS	Hollis, Okla. (Hollis)
63	Dustin Weeks	OL	6-8	288	Fr.	HS	Deering, N.D. (Glenburn)
21	Shaun Wick	RB	5-10	210	RSr.	3L	Oxnard, Calif. (St. Bonaventure)
30	Logan Wilson	LB	6-2	225	RFr.	RS	Casper, Wyo. (Natrona County)
92	Shiloh Windsor	DE	6-3	224	Fr.	HS	Ada, Okla. (Ada)
28	Andrew Wingard	FS	6-0	207	So.	1L	Arvada, Colo. (Ralston Valley)
43	Ben Wisdorf	LB	6-1	213	RFr.	RS	Cheyenne, Wyo. (East)
41	Ethan Wood	P/K	6-3	176	Sr.	3L	Colorado Springs, Colo. (Liberty)

Experience Codes

- One-Year Letterman
- Two-Year Letterman 2L
- 3L Three-Year Letterman
- HS High School Player the Previous Season
- Junior College Player the Previous Season JC
- RS Redshirted Previous Season
- SQ Squad Member Previous Season But Didn't Earn Letter
- Transfer From Another Four-Year School



<u>2016 Roster</u> University of Wyoming Football

2016 University of Wyoming Cowboy Football Numerical Roster

					ilericai i		
No.	Name	Pos.	Ht.	Wt.	Class	Ex.	Hometown (Last School)
2	Robert Priester	CB	5-9	180	Jr.	2L	Tampa, Fla. (Robinson)
3	Joseph Parker	WR	5-10	185	So.	1L	Castle Rock, Colo. (Cherry Creek)
3D	Alijah Halliburton	S	6-2	180	Fr.	HS	Aurora, Colo. (Overland)
4	Tanner Gentry	WR	6-2	210	Sr.	3L	Aurora, Colo. (Grandview)
5	Brian Hill	RB	6-1	219	Jr.	2L	Belleville, III. (Belleville West)
5D	Rico Gafford	CB	5-11	180	Jr.	JC	West Des Moines, Iowa (Iowa Western CC, Iowa)
6	Marcus Epps	SS	6-0	203	So.	1L	Los Angeles, Calif. (Edison)
7	D.J. May	LB/N	5-11	216	Sr.	3L	Federal Way, Wash. (Federal Way)
8	Jalen Ortiz	FS/N	5-10	196	RJr.	RS	Peoria, Ariz. (UCLA)
9	Tyler Hall	CB	5-10	184	Fr.	HS	Hawthorne, Calif. (Junipero Serra)
11	Eric Nzeocha	LB	6-3	225	Sr.	3L	Neusitz, Germany (FOS Ansbach)
11D	Chandler Garrett	QB	6-5	213	Fr.	HS	Yukon, Okla. (Mustang)
12	Christian Irving	LB/N	5-11	208	So.	1L	Fort Lauderdale, Fla. (American Heritage)
13	John Okwoli	WR	6-2	205	Fr.	HS	Phoenix, Ariz. (North Canyon)
13D	Ethan Patrick	CB	6-0	191	Jr.	SQ	St. Croix, Virgin Islands (Laurel H.S., Md.)
14	C.J. Johnson	WR	6-2	196	RFr.	RS	Bellevue, Neb. (Bellevue West)
15	Nick Smith	QB	6-4	229	So.	1L	Merritt Island, Fla. (Merritt Island)
15D	Jaylon Watson	LB	6-0	239	RFr.	RS	Broken Bow, Okla. (Broken Bow)
16	Milo Hall	RB	5-8	190	RFr.	RS	Denver, Colo. (Cherry Creek)
17	Josh Allen	QB	6-5	222	RSo.	RS	Firebaugh, Calif. (Reedley College CC, Calif.)
18	Nick Szpor	QВ	6-3	202	Fr.	HS	Fresno, Calif. (Central)
19	Anthony Makransky	SS	5-10	184	So.	1L	Friendswood, Texas (Friendswood)
21	Shaun Wick	RB	5-10	210	RSr.	3L	Oxnard, Calif. (St. Bonaventure)
21D	Antonio Hull	CB	5-10	188	So.	1L	Diamond Bar, Calif. (Diamond Bar)
22	Nico Evans	RB	5-9	206	So.	1L	Los Angeles, Calif. (Loyola)
23	Tim Kamana	LB/N	5-11	213	Jr.	2L	Honolulu, Hawai'i (West Point Prep)
23D	Mike Green II	RB	5-11	205	Fr.	HS	Sacramento, Calif. (Grant)
24	Braden Smith	CB	5-10	177	Fr.	HS	Lakewood, Colo. (Lakewood)
25	Austin Conway	WR	5-10	172	RFr.	RS	Aurora, Colo. (Overland)
27	Davion Freeman	CB	5-9	169	RFr.	RS	Del City, Okla. (Del City)
28	Andrew Wingard	FS	6-0	207	So.	1L	Arvada, Colo. (Ralston Valley)
28D	Garrett Gardner	RB	6-0	205	RFr.	RS	St. Paul, Minn. (Central)
29	Kellen Overstreet	RB	5-11	196	So.	1L	Hamilton, Mo. (Penney)
30	Logan Wilson	LB	6-2	225	RFr.	RS	Casper, Wyo. (Natrona County)
31	Chavez Pownell Jr.	FS	5-11	198	So.	1L	Tampa, Fla. (Jefferson)
32	Adam Pilapil	LB	6-1	211	So.	1L	Torrance, Calif. (Loyola)
33	Josh Harshman	TE	6-3	226	So.	1L	Casper, Wyo. (Natrona County)
35	Zach Taylor	FB	5-11	214	Fr.	HS	Gillette, Wyo. (Campbell County)
36	Drew Van Maanen	FB/LS	6-1	241	Jr.	2L	Parker, Colo. (Campbell County)
39	Justin Martin	K/P	5-10	187	Sr.	1L	Oakdale, Calif. (Oakdale)
40		K	5-10 5-11	170	Fr.	HS	, , ,
41	Cooper Rothe Ethan Wood	P/K	6-3	176	Sr.	пэ 3L	Longmont, Colo. (Longmont)
42		DE	6-2	215	So.	1L	Colorado Springs, Colo. (Liberty)
	Kevin Prosser					RS	Aurora, Colo. (Overland)
43	Ben Wisdorf	LB	6-1	213	RFr.		Cheyenne, Wyo. (East)
44	Devin McKenna	LB	6-2	228	Sr.	1L	Millstone, N.J. (Sacred Heart University, Conn.)
45	Lucas Wacha	LB	6-1	230	Sr.	3L	Texarkana, Texas (Pleasant Grove)
46	Cassh Maluia	LB	6-0	223	Fr.	HS	Paramount, Calif. (Paramount)
47	Matt List	FB	5-11	240	So.	1L	Colorado Springs, Colo. (Pine Creek)
47D	Drew Harvey	LB	6-0	234	Fr.	HS	Crete, Ill. (Crete Monee)
48	Jordan Ellis	FB	6-2	250	Sr.	2L	Colorado Springs, Colo. (UT-San Antonio)



<u>2016 Roster</u> University of Wyoming Football

2016 University of Wyoming Cowboy Football Numerical Roster (Continued)

		_			ii itostei	-	
No.	Name	Pos.	Ht.	Wt.	Class	Ex.	Hometown (Last School)
50	Adrian King	LB	6-1	220	Fr.	HS	Denver, Colo. (George Washington)
51	Trevor Meader	DE	6-4	239	Sr.	SQ	Lincoln, Neb. (Wayne State College)
52	Jahmari Moore	LB	6-2	219	Fr.	HS	Oak Park, III. (Oak Park and River Forest)
53	Josiah Hall	DE	6-1	237	RFr.	RS	Colorado Springs, Colo. (Falcon)
54	Austin Lopez	LB	6-3	223	RFr.	RS	Colorado Springs, Colo. (Palmer)
55	Gavin Rush	OG	6-3	301	Fr.	HS	Phillips, Neb. (Aurora)
57	Chase Appleby	NT	6-0	268	Sr.	2L	Frisco, Texas (Centennial)
58	Nela Lolohea	DE	6-1	253	Jr.	JC	Hawthorne, Calif. (El Camino CC, Calif.)
59	Ryan Cummings	OT	6-6	319	Jr.	2L	Littleton, Colo. (Valor Christian)
60	Du'Ryan Ebbesen	C	6-2	309	Sr.	SQ	St. Croix, Virgin Islands (Cheyenne Central)
61	Kaden Jackson	OG	6-2	294	So.	1L	Kingfisher, Okla. (Kingfisher)
62	Eli Moody	OT	6-3	281	Sr.	SQ	Lovell, Wyo. (Rocky Mountain College)
63	Dustin Weeks	OL	6-8	288	Fr.	HS	Deering, N.D. (Glenburn)
65	Boyd Draeger	C	6-4	296	RFr.	RS	Lakeville, Minn. (Lakeville North)
67	Cole Turner	OG	6-4	280	So.	SQ	Cedar Rapids, Iowa (Xavier)
69	Richard Bettencourt	OG	6-3	310	So.	SQ	Meridian, Idaho (Meridian)
71	Jace Webb	OL	6-4	321	Fr.	HS	Hollis, Okla. (Hollis)
72	Zach Wallace	OT	6-7	297	So.	1L	Lake Zurich, Ill. (Lake Zurich)
73	Chase Roullier	C/OG	6-4	313	Sr.	3L	Savage, Minn. (Burnsville)
74	Brinkley Jolly	OT	6-5	273	So.	1L	Liberty, Mo. (Liberty North)
75	Kurtis Stirneman	OG	6-5	296	Jr.	1L	Lakewood, Ill. (Marian Central Catholic)
77	Pahl Schwab	OT	6-5	306	RFr.	RS	Afton, Wyo. (Star Valley)
80	James Price	WR	6-2	208	So.	1L	Camas, Wash. (Camas)
81	Austin Fort	TE	6-4	231	So.	JC	Gillette, Wyo. (Chabot CC, Calif.)
82	Alec Stewart	TE	6-4	223	Fr.	HS	Aliso Viejo, Calif. (Santa Margarita Catholic)
83	Jake Maulhardt	WR	6-6	230	Sr.	3L	Camarillo, Calif. (Camarillo)
85	Tyree Mayfield	TE	6-3	237	So.	1L	St. Joseph, Mo. (Central)
86	Adam Kinder	DE	6-2	252	Sr.	1L	Newport Beach, Calif. (Newport Harbor)
87	Conner Cain	DT	6-4	279	So.	1L	Littleton, Colo. (Heritage)
87D	Sam Maughan	TE	6-3	220	Fr.	HS	Beavercreek, Ore. (Oregon City)
88	Jacob Hollister	TE	6-4	239	Sr.	2L	Bend, Ore. (Arizona Western CC, Ariz.)
89	Parker Dumas	WR	6-5	200	Fr.	HS	North Bend, Wash. (Mount Si)
91	Carl Granderson	DE	6-5	243	So.	1L	Sacramento, Calif. (Grant)
92	Shiloh Windsor	DE	6-3	224	Fr.	HS	Ada, Okla. (Ada)
93	Youhanna Ghaifan	DT	6-4	290	RFr.	RS	Grand Island, Neb. (Central Catholic)
94	Brendan Turelli	LS	6-2	230	Sr.	3L	Phoenix, Ariz. (Arcadia)
95	Hunter Van Emmerik	DT	6-4	281	Jr.	JC	Ferndale, Calif. (College of the Redwoods CC, Calif.)
96	Sidney Malauulu	NT	6-3	301	So.	1L	Seoul, South Korea (Buena H.S., Ariz.)
97	Ja'Chai Baker	DT	6-6	283	Fr.	HS	Council Bluffs, Iowa (Lewis Central)
98	Dalton Fields	NT	6-3	284	Jr.	2L	Colorado Springs, Colo. (Pine Creek)
99	Brent Gilliland	DT	6-2	274	RFr.	RS	Sterling, Colo. (Sterling)
99	Dictit Gilliana	וט	0-2	2/4	IXI I .	1/2	sterning, colo. (sterning)

	Pronunciation Guide										
Player	<u>Pronunciation</u>	Player	<u>Pronunciation</u>								
Ja'Chai Baker	juh-KI (Long I)	Eric Nzeocha	en-ZAH-chuh (Rhymes with GOTCHA)								
Parker Dumas	DOO-muss	John Okwoli	awk-WALL-ee								
Davion Freeman	DAVE-ee-on (Long A, like the name Dave)	Adam Pilapil	PILL-uh-PILL								
Youhanna Ghaifan	yo-HAWN-uh, guh-FAWN	Chavez Pownell Jr.	pow-NELL (Just like it looks)								
Milo Hall	MY-lo	Robert Priester	PREE-stur								
Tim Kamana	KOM-uh-nah	Cooper Rothe	ROTH								
Nela Lolohea	NELL-uh, lo-lo-HAY-uh	Chase Roullier	ROO-lee-ay								
Anthony Makransky	muh-KRAN-skee	Kurtis Stirneman	STIR-nuh-mun								
Sidney Malauulu	mall-uh-00-loo	Nick Szpor	SPORE (Rhymes with More, silent Z)								
Cassh Maluia	CASH, mall-uh-EE-oo	Brendan Turelli	tur-ELL-ee								
Sam Maughan	(Rhymes with Dawn)	Drew Van Maanen	van MAWN-un (Rhymes with Dawn)								
Tyree Mayfield	TIE-ree	Lucas Wacha	WALK-uh								
Jahmari Moore	juh-MAR-ee	Andrew Wingard	WING-urd								





<u>2016 Roster</u> University of Wyoming Football

2016 University of Wyoming Cowboy Football **Walk-on Numerical Roster**

Walk-ons Who Joined Team at the Start of 2016 Fall Practice (18) Ht. Wt. Class Ex. Hometown (Last School)

No.	Name	Pos.	Ht.	Wt.	Class	Ex.	Hometown (Last School)
9D	Isaac Leppke	QB	6-4	173	Fr.	HS	Dinuba, Calif. (Dinuba)
12D	Dontae Crow	WR	5-9	170	Fr.	HS	Sheridan, Wyo. (Sheridan)
16D	Riley Sessions	S	5-11	193	Fr.	HS	Sheridan, Wyo. (Sheridan)
17D	DeAndre Watson	CB	5-11	187	RFr.	TR	Los Angeles, Calif. (University of Washington)
18	Nick Szpor	QB	6-3	202	Fr.	HS	Fresno, Calif. (Central)
19D	Ayden Eberhardt	WR	6-2	175	Fr.	HS	Loveland, Colo. (Loveland)
22D	Sidney Washington Jr.	CB	5-9	164	Fr.	HS	Fresno, Calif. (Bullard)
24D	Jerard Swan	WR	6-0	186	Fr.	HS	Milwaukee, Wis. (Marquette)
26	Nick Wilson	WR	5-11	168	Fr.	HS	Parker, Colo. (Ponderosa)
29D	Garrett Crall	DE	6-5	221	Fr.	HS	Hicksville, Ohio (Hicksville)
32D	Paul Lomanto	RB	6-1	200	Fr.	HS	San Martin, Calif. (Live Oak)
34	Jaret Falkowski	DE	6-3	243	Fr.	HS	Sunnyvale, Calif. (Kings Academy)
60D	Kendall Dickson	DE	6-4	229	Fr.	HS	Carleton, Neb. (Bruning-Davenport)
66	Laitham Johnson	OL	6-5	243	Fr.	HS	Durango, Colo. (Durango)
68	Chris Steffey	OL	6-5	293	Fr.	HS	Redmond, Ore. (Ridgeview)
76	Darius Baker	DT	6-3	289	Jr.	JC	Dodge City, Kan. (Dodge City CC, Kan.)
78	Shane Henderson	DT	6-0	317	Fr.	HS	Omaha, Neb. (Elkhorn South)
90	Mark Hall	DE	6-2	248	Jr.	JC	Council Bluffs, Iowa (Iowa Western CC, Iowa)

Walk-ons Who Will Join Team When 2016 Fall Semester Begins (19)

No.	Name	Pos.	Ht.	Wt.	Class	Ex.	Hometown (Last School)
25D	Zach Holm	S	6-0	215	Fr.	HS	Steamboat Springs, Colo. (Steamboat Springs)
26D	James Cortese	S	6-1	180	Fr.	HS	Boulder, Colo. (Fairview)
30D	Cameron Caldron	TE	6-5	220	Fr.	HS	Stockton, Calif. (Brookside Christian)
34D	Jeff Burroughs	FB	6-1	230	Fr.	HS	Yoder, Wyo. (Southeast)
35D	Skyler Miller	LB	5-11	190	Fr.	HS	Torrington, Wyo. (Torrington)
36D	Nathan Willis	LB	6-1	190	Fr.	HS	Wheatland, Wyo. (Wheatland)
37	Josh Calvert	LB	6-0	218	Fr.	HS	Wheatland, Wyo. (Wheatland)
38	Dylan Allbrandt	LB	6-4	195	Fr.	HS	Canon City, Colo. (Canon City)
40D	Dillon Foster	LB	5-10	190	Fr.	HS	Fort Collins, Colo. (Poudre)
44D	Chad Stephens	Р	6-1	190	Fr.	HS	Owasso, Okla. (Rejoice Christian)
49	Kyle Jeffres	FB	6-2	215	Fr.	HS	Pine Bluffs, Wyo. (Pine Bluffs)
57D	Gavin Cline	LS	5-11	205	Fr.	HS	Stockton, Calif. (St. Mary's)
70	Seth Cottengim	LS	6-0	210	Fr.	HS	Fairport, N.Y. (Fairport)
70D	Zach Thatcher	OL	6-5	280	Fr.	HS	Pueblo, Colo. (Centennial)
79	Max Frank	OL	6-0	290	Fr.	HS	Osmond, Neb. (Osmond)
84D	Jack Haen	DL	6-3	235	Fr.	HS	Arvada, Colo. (Mullen)
86D	Logan Paulson	TE	6-4	220	Fr.	HS	Broomfield, Colo. (Legacy)
89D	Justis Borton	DE	6-2	245	Fr.	HS	Wheatland, Wyo. (Wheatland)
94D	Taylor Rouse	DE	6-2	195	Fr.	HS	Kaycee, Wyo. (Kaycee)



2016 Wyoming CowboysUniversity of Wyoming Football



Wyoming 40, NIU 34 3 OT

Sept. 3, 2016

War Memorial Stadium - Laramie, Wyo.

The 2016 season opener for the Wyoming Cowboys resulted in one of the most memorable victories in the history of Cowboy Football. In triple overtime, the Pokes captured a 40-34 triple overtime home win over Northern Illinois to kick off the 120th season of Wyoming Football. The game was the longest in school history at 4 hours and

In the third overtime the Cowboy defense held the Huskies on their final series of the contest. During the Cowboys' final possession on a third and four from the sevenyard line, UW sophomore quarterback Josh Allen scrambled out of the pocket and after avoiding several defenders dived into the end zone for the winning touchdown giving the Pokes' a 40-34 victory. Allen ended the night with 315 $\,$ yards of total offense, with two touchdown passes and his game-winning rushing TD.



In addition to Allen's outstanding performance, junior running back Brian Hill rushed for 125 yards on 33 carries and scored two touchdowns, including a five-yard TD run in the second overtime. Senior wide receivers Tanner Gentry and Jake Maulhardt each had 100yard receiving games. Gentry caught eight passes for 104 yards and one TD. Maulhardt had five receptions for 106 yards.

Defensively, sophomore free safety Andrew Wingard led the way with 12 tackles. Sophomore linebacker Logan Wilson and senior linebacker D.J. May each finished with nine

		1	2	3	4	OT	Total
Northern Illino	is	7	6	7	7	7	34
Wyoming		3	10	14	0	13	40
Scoring summ	arv						
		DAV	Konny '	30 vd n	acc fro	m HARE D	rew (HAGAN, Christia kick)
	WY ROTHE,					III HAKE, DI	iew (HAGAI), emistia kiek)
						GAN Chris	tia kick failed)
11:42	WY HILL, BI						tia Rick failed)
04:32	WY ROTHE,					per kick)	
						LLEN Josh	(ROTHE, Cooper kick)
							rew (HAGAN, Christia kick)
							OTHE, Cooper kick)
							(HAGAN, Christia kick)
	WY HILL, B						(III toritt, Christia Rick)
	NIU HARE, I						
	WY ALLEN,				1111, C.	inistia kick)	
15.00	WI ALLEIN,	30311 /	yurun				
				NIU		WY	
FIRST DOWN	IS			19		28	
RUSHES-YAR				37-13	33	56-243	
PASSING YDS				329	,,,	245	
Passes Att-Cor				39-24	1-0	29-19-0	0
TOTAL OFFE		-YARI	DS	76-46		85-488	
Fumble Retur				0-0	-	0-0	
Punt Returns-				3-23		51	
Kickoff Retur				3-70		3-95	
Interception R				0-0		0-0	
Punts (Numbe				6-42.	0	6-39.2	
Fumbles-Lost				1-1	•	1-0	
Penalties-Yard	ls			12-10)6	10-100	
Possession Tin				24:21		35:39	
Third-Down C				5 of 1		7 of 18	
Fourth-Down				1 of 3		1 of 1	
Red-Zone Sco				3-3		5-6	
Sacks By: Nur				0-0		1-10	
Sucino 25,11tur	inder rurus			0 0		1 10	
DUGUING	NIII C		D 137	77		HIEE I I	0.40
RUSHING:						IUFF, Jordar LLEN Josh	n 9-42 10-70; CONWAY, Austin 1-22
	, 51111	-5 ''	, 151		-20,11		
PASSING:	NIU - H						
	Wyomi	ng - A	LLEN,	Josh 19	-29-0-	245	
DECEIVING.	NIII C	OLI /	DAV	Vanny	10 144	· DOLLACM	ON Icol 6 42: DI AVE Christia 4 92
RECEIVING:							ON, Joel 6-43; BLAKE, Christia 4-82 ARDT, J. 5-106
	** you	ng - U	LIVIN.	, rannic	1 0-10	+, MAULIIA	11.01, 0. 0-100
INTERCEPTION	ONS: NIU - N	lone					
	Wyomi		one.				
FUMBLES:	NIU - H						
	Wyomi	ng - A	LLEN,	Josh 1-	0.		
a . arra ar							
SACKS (UA-A							
	Wyomi	ng - G	RAND	ERSON	I, C. 1-	-0	
TA CIZI DO CI		711 P	. 11	2 0 .	D	4 1 D : .	
TACKLES (UA							
	wyomi	ng - W	INGAI	KD, And	arew /	-5; WILSON	N, Logan 7-2; MAY, D.J. 7-2

2016 Wyoming Cowboys

University of Wyoming Football

<u>OFFENSE</u> QUARTERBACKS

17 Josh Allen

Quarterback, 6-5, 222, Redshirt Sophomore Firebaugh, Calif. (Reedley College, Calif.)

2016

- •Named MW Offensive Player of the Week after throwing for 245 yards and rushing for 70 yards including the game winning touchdown.
- ◆Completed one pass for 19 yards against North Dakota
- ◆Made his first career start against EMU, left game with injury

JOSH ALLEN CAREER STATISTICS

OFFENSE PASS COMP. COMP. PASS TDS/ RUSH **TOTAL YEAR** EFF. /ATT **YARDS** INTS YDS **OFF** % 138.07 4-6 2015 66.7 Ω/Ω 40 91 <u>201</u>6 159.24 19-29 65.5 2/0 70 245 315 Totals 138.07 23-35 65.7 302 2/0 110 406

Single-game career highs

Completions: 19 (Northern Illinois 2016) Attempts: 29 19 (Northern Illinois 2016)

Completion percentage: 66.7 (Eastern Michigan 2015)

Yards: 245 (Northern Illinois 2016) Long completion: 44 19 (Northern Illinois 2016)

15 Nick Smith

Quarterback, 6-4, 229, Sophomore Merritt Island, Fla. (Merritt Island)

2015

- ◆Threw for a career-high 109 yards with a career-high 10 completion vs. Colorado State.
- ◆Threw for two touchdowns in his first career start at Utah State
- ◆Made his first career appearance against Eastern Michigan
- ◆Rushed for 65 yards against Eastern Michigan

NICK SMITH CAREER STATISTICS OFFENSE

		PASS	COMP.	COMP.	PASS	TDS/	RUSH	TOTAL
YEAR	G	EFF.	/ATT.	%	YARDS	INTS.	YDS.	OFF
2015	5	87.0	27-60	45.0	245	2/1	157	402
Totals	5	87.0	27-60	45.0	245	2/1	157	402

Single-game career highs

Completions: 10 (Colorado State 2015)

Completion percentage: 55.6 (Utah State 2015)

Vards: 109 (Colorado State 2015)

Vards: 109 (Colorado State 2015)

Long completion: 25 (Boise State 2015)

RUNNING BACKS

5 Brian Hill

Running Back, 6-1, 219, Junior Belleville, Ill. (Belleville West)

2016

- ◆Rushed for 125 yards on 33 carries against NIU
- ◆Has rushed for 100 yards in 11 of his last 17 games
- ◆Tied a career-high with two touchdowns against NIU 2015
- ◆Rushed for 1,631 yards a Wyoming single-season rushing record.
- ◆Led MW and ranked seventh nationally in rushing yards.
- •He was the ninth Cowboy to rush for 1,000 yards and it is the 11th time it has been done in school history.
- •Selected as one of 11 semi-finalist for the Doak Walker Award
- ◆Rushed for a season-high 242 yards against Eastern Michigan.
- He was the fourth player in FBS to rush for 200 yards this season and his 242 yards was the best of the season
- •He tied a career-high with two touchdowns against Eastern Michigan

2014

- •Finished season with 1,000 all-purpose yards, the bulk of which came over just the last five games.
- ◆Led team with 796 rush yards, sixth on squad with 204 receiving yards.
- ◆157 yards on 28 carries against New Mexico.
- ◆Posted four games with 100-plus rush yards.
- •Set school and conference record with 387 all-purpose yards against Fresno State
- •No. 2 in UW history and nation with 281 rush yards vs. Fresno State.
- •One of only five players in NCAA history to post 200 rush yards and 100 receiving yards in same game.
- •Named Walter Camp/College Sports Madness POY for Nov. 1 games.
- *Against Colorado State included 28 carries for 121 yards and two scores.

BRIAN HILL CAREER STATISTICS RUSHING

			NET	AVG		AVG
YEAR	G	ATT	YARDS	ATT	TDS LONG	GAME
2014	12	145	796	5.5	7 89	66.3
2015	12	281	1631	5.8	6 72	135.9
2016	1	33	125	3.8	2 44	125.0
Totals	25	459	2552	5.6	15 89	102.1

Single-game career highs

Attempts: 35 (UNLV 2015)

Long rush: 89 (Fresno State 2014)

Receptions: 5 (New Mexico 2014)

Attempts: 35 (UNLV 2015)

Yards: 281 (Fresno State 2014)

TDs: 2 twice last (Northern Illinois 2016)

Receiving yards: 106 (Fresno State 2014)

Long reception: 40 (Fresno State 2014)

21 Shaun Wick

Running Back, 5-10, 210, Redshirt Senior Oxnard, Calif. (St. Bonavenure)

2016

- •Rushed for 19 yards in the season opener
- •Moved to Seventh in career rushing at UW with 2,189 yards
- •Rushed for 76 yards against Eastern Michigan
- Moved into eighth place on the Wyoming's career rushing list with his 76 rushing yards vs. Eastern Michigan. Wick now has rushed for 2,181 yards in his Wyoming career after the Washington State game.
- •Wick also scored his first rushing touchdown of the season in the second quarter to notch 20 for his career, which moves him into a tie with Brett Smith for eighth in Wyoming school history.

2014

- •Second among Cowboys with 753 yards (84 per game) and five rush TDs.
- •Missed three games with broken hand during season.
- ◆Had 121 yards and one TD against Hawai'i.
- ◆Earned 111 yards and a score against Florida Atlantic.
- ◆Posted 122 yards versus Oregon, including 42-yard gallop.
- Led UW with 134 rushing yards and one TD against Montana.

2013

◆Posted fourth-best rushing day in Cowboy history with 234 yards and a score against San Jose State.

2012

Had career-high three scores versus Cal Poly in first career start.

SHAUN WICK CAREER STATISTICS RUSHING

			• • • • • • • • • • • • • • • • • • • •				
			NET	AVG			AVG
YEAR	G	ATT	YARDS	ATT	TDS	LONG	GAME
2012	11	92	350	3.8	4	31	31.8
2013	12	166	979	5.9	9	67	81.6
2014	9	126	753	6.0	6	57	83.7
2015	4	43	97	2.3	1	24	24.2
2016	1	7	19	2.7	0	10	19.0
Totals	37	434	2,198	5.1	20	67	59.4

Single-game career highs

Attempts: 25 (Colorado State 2012)

Rush TDs: 3 (Cal Poly 2012)

Receptions: 4 (San José State 2014)

Long reception: 15 (Toledo 2012)

Kick return yards: 40 (Idaho 2012)

Attempts: 234 (San José State 2013)

Long rush: 67 (San José State 2013)

Receiving yards: 27 (San José State 2014)

Kick returns: 3 (Texas 2012)

Long kick return: 22 (Cal Poly 2012)

Scoring: 3 TDs - 3 rush (Cal Poly 2012)

All-purpose: 134 - 122 rush/12 receiving (Oregon 2014)



2016 Wyoming Cowboys

University of Wyoming Football

FULLBACKS

36 Drew Van Maanen

Fullback, 6-1, 241, Junior Parker, Colo. (Chaparral) 2015

- ◆Caught one pass for four yards at Appalachain State
- ◆Caught one pass out of the backfield against New Mexico
- ◆Played against North Dakota and Eastern Michigan and Washington, but did not record any statistics

2014

Caught two passes for 25 yards

DREW VAN MAANEN CAREER STATISTICS

				Keceiving						
YEAR	G	REC	YARDS	REC	GAME	TDS	LONG			
2014	12	2	25	12.5	2.1	0	23			
2015	12	2	4	2.0	0.4	0	4			
2016	1	0	0	0.0	0.0	0	0			
Totals	25	4	29	7.3	1.2	0	23			
	Single-game career highs									

Yards: 2 Attempts: 1 Rush TDs: None Long rush: 2

48 Jordan Ellis

Fullback, 6-2, 250, Senior Colorado Spring, Colo. (UT-San Antonio) 2015

- Made first career start at App State
- Appeared against Eastern Michigan and New Mexico 2014
- Had one rush for five vards

JORDAN ELLIS CAREER STATISTICS **RUSHING**

			NET	AVG			AVG
YEAR	G	ATT	YARDS	ATT	TDS	LONG	GAME
2014	8	1	5	5.0	0	5	0.6
2015	8	0	0	0.0	0	0	0.0
2016	1	0	0	0.0	0	0	0.0
Totals	17	1	5	5.0	0	5	0.3

WIDE RECEIVERS/TIGHT ENDS

4 Tanner Gentry Wide Receiver, 6-2, 210, Senior

Aurora, Colo. (Grandview)

- ◆Recorded 104 receiving on eight catches with one touchdown.
- ◆Has 100 yards receiving in back-to-back season openers
- Has at least three catches in six straight games

- •Was second in the MW and 15th in the nation in receiving yards at 96.9 per game prior to injury
- •Had seven grabs for 127 yards and a touchdown against Washington
- ◆Hauled in a career-high 176 yards against North Dakota. Also tied a career-high with nine catches. Caught a career-long 92 yard touchdown pass against UND as well

2014

- •Led Pokes vs. Colorado State with six catches, career-high 96 yards, 1 TD.
- ◆Career-long catch of 44 yards vs. UNM to put UW in scoring position.
- ◆Third on squad with 32 grabs for 435 yards.

WW.GoWyo.com

- •Scored first career TD against Oregon, along with 35 yards receiving. 2013
- ◆Team's third-leading receiver with 376 yards through 12 games.
- ◆Tallied career highs in catches (nine) and yards (79) versus Air Force.

Posted six catches for 76 yards versus Idaho.

TANNER GENTRY CAREER STATISTICS

				RECEIVING			
				AVG	AVG		
YEAR	G	REC	YARDS	REC	GAME	TDS	LONG
2013	12	39	376	9.6	31.3	0	31
2014	12	32	435	13.6	36.3	2	44
2015	7	37	678	18.3	96.9	4	92
2016	1	8	104	13.0	104.0	1	24
Totals	32	116	1593	13.7	49.8	7	92

Single-game career highs

Receptions: 9 Three Times (Last New Mexico 2015) Yards: 176 (North Dakota 2015) Long reception: 92 (North Dakota 2015) TDs: 1 seven Times last (Northern Illinois 2016) Rush attempts: 3 twice last (Northern Illinois 2016) Rush yards: 27 (Nevada 2015)

33 Josh Harshman

Tight End, 6-3, 226, Sophomore Casper, Wyo. (Natrona)

2016

- ◆Recorded one catch for three yards against Northern Illinois 2015
- ◆Caught Touchdown pass against new mexico

JOSH HARSHMAN CAREER STATISTICS RECEIVING

				AVG	AVG		
YEAR	G	REC	YARDS	REC	GAME	TDS	LONG
2015	11	1	39	19.5	3.4	1	26
2016	1	1	3	3.0	3.0	0	3
Totals	12	3	43	14.3	3.6	1	26

Single-game career highs

Receptions: 1 three times last (Northern Illinois 2016) Yards: 26 (New Mexico 2015) Long reception: 26 (New Mexico 2015)

88 Jacob Hollister

Tight End, 6-4, 239, Senior Bend, Ore. (Arizona Western CC, Ariz.) 2016

◆Recorded two grabs for seven yards with a touchdown against Northern Illinois

- •Recorded a career-high 119 yards receiving and one touchdown that prove to be the game winner against UNLV.
- ◆His 119 receiving yards was the most by a tight end since Mike Jones in 1993
- •Recorded five catches for a career-high 75 yards against New Mexico
- ◆Caught three passes for 26 yards against Eastern Michigan
- ◆Caught one pass for 21 yards against North Dakota

2014

- ◆Four snags for 75 yards and a score against New Mexico.
- •Career day against Fresno State with two catches, 66 yards and 1 TD.

JACOB HOLLISTER CAREER STATISTICS RECEIVING

				AVG	AVG		
YEAR	G	REC	YARDS	REC	GAME	TDS	LONG
2014	12	17	244	14.4	20.3	2	66
2015	12	26	355	13.7	29.6	3	64
2016	1	2	7	3.5	7.0	1	5
Totals	25	45	606	13.5	24.2	6	66

Single-game career highs

Yards: 119 (UNLV 2015) Receptions: 5 (UNLV 2015) Long reception: 66 (Fresno State 2014) TDs: 1 six times last (Northern Illinois 2016)

2016 Wyoming Cowboys

University of Wyoming Football

83 Jake Maulhardt

Wide Receiver, 6-6, 230, Senior Camarillo, Calif. (Camarillo)

2016

- •Recorded five catches for 106 yards for his third 100-yard game and second in his last three contests dating back to last season.
- •Ranked sixth in the MW in receptions per game at 4.75
- ◆Caught a team-high eight touchdowns
- ◆Caught a team-high six passes for 76 yards and a TD at Boise State
- ◆Caught a team-high six passes against Nevada
- ◆Caught a career-high two touchdowns at Air Force and Utah State
- ◆Caught a career-high 10 passes for career-high 113 yards against Washington State

2014

- ◆Career high in grabs (6), yards (89), long reception (53) vs. Utah State.
- ◆Two catches against Fresno State, including 16-yard TD reception.
- ◆Good day against CSU: three grabs, 57 yards, long of 46.
- ◆Caught the first touchdown of his career against San José State.
- Played in 11 games.

JAKE MAULHARDT CAREER STATISTICS RECEIVING AVG

AVG

				AV	J AVO	l .	
YEAR	G	REC	YARDS	REC	GAN	ME TDS	LONG
2013	11	9	76	8.4	6.9	1	14
2014	12	21	274	13.0	22.8	1	53
2015	12	57	653	11.5	5 54.4	8	42
2016	1	5	106	21.2	106.	0 0	44
Totals	36	92	1109	12.1	I 30.8	10	53

Single-game career highs

Receptions: 10 (Washington St. 2015) Long reception: 53 (Colorado State 2014) TDs: 2 Twice Last (Utah State 2015)

Yards: 113 (Washington St. 2015)

80 Jame Price

Wide receiver, 6-2, 208, Sophomore Camas, Wash. (Camas)

- ◆Caught one pass for 13 yards against Northern Illinois 2015
- ◆Caught first career touchdown against UNLV
- ◆Recorded a career-high 44 receiving yards against UNLV
- ◆Caught career-high three passes against Colorado State

JAMES PRICE CAREER STATISTICS

Single-game career highs

RECEIVING AVG AVG REC YARDS GAME TDS LONG YEAR REC 2015 12 12 143 11.9 11.9 1 35 2016 13 13.0 13.0 0 13 **Totals** 13 13 156 12.0 12.0 35

Receptions: 3 (Colorado State 2015)

Touchdowns: 1 (UNLV 2015)

Yards: 44 (UNLV 2015)

3 Joseph Parker

Wide Receiver, 5-10, 185, Sophomore Castle Rock, Colo. (Cherry Creek)

- ◆Caught career-long 16 yard pass at Utah State
- ◆Made first career start against Washington State
- Caught first career pass for four yards against North Dakota

JOSEPH PARKER CAREER STATISTICS RECEIVING

				AVG	AVG		
YEAR	G	REC	YARDS	REC	GAME	TDS	LONG
2015	12	7	68	6.7	5.7	0	16
2016	1	0	0	0.0	0.0	0	0
Totals	13	7	68	6.7	5.2	0	16

Single-game career highs

Receptions: 1 seven Times (last vs UNLV 2015) Long reception: 16 (Utah State 2015) Yards: 16 (Utah State 2015) TDs: None

OFFENSIVE LINE

59 Ryan Cummings Offensive Tackle, 6-6, 319, Junior Littleton, Colo. (Valor Christian)

◆Started against Northern Illinois

2015

- ◆Started against North Dakota, Eastern Michigan and Washington State New Mexico, Appalachian State, Air Force and Nevada, Boise Stat, Utah State, Colorado State, San Diego State and UNLV 2014
- In last game of season, UW rolled up 541 yards of offense.
- •Helped post 363 yards of offense against stout Utah State team.
- Outstanding blocking led to 694 yards of offense vs. Fresno State.

RYAN CUMMINGS CAREER STATISTICS

Games Played: 20 (1 in 2016, 12 in 2015, 7 in 2014) Games Started: 20 (1 in 2016, 12 in 2015, 7 in 2014)

61 Kaden Jackson

Offensive Guard , 6-2, 294, Sophomore Kingfischer, Okla. (Kingfischer) 2016

◆Started against Northern Illinois 2015

Started Washington State and New Mexico

KADEN JACKSON CAREER STATISTICS

Games Played: 12 (1 in 2016, 11 in 2015) Games Started: 3 (1 in 2016, 2 in 2015)

73 Chase Roullier

Offensive Guard, 6-3, 313, Senior Savage, Minn. (Burnsville) 2016

◆Started against Northern Illinois

2015

- ◆Second Team All-MW Selection
- ◆Started against North Dakota, Eastern Michigan and Washington State and New Mexico and Appalachian State and Air Force and Nevada and Boise State and Utah State and Colorado State and SDSU and UNLV 2014
- ◆Honorable Mention All-Mountain West
- ◆Helped Pokes to 175 yards on the ground against New Mexico.
- ◆Roullier and the line posted 454 yards of offense versus Colorado State.
- ♦ Wyoming tallied 284 yards passing thanks to solid blocking against UO.
- ◆Good effort versus Hawai'i included 295 rushing yards.
- •Made first career start against Northern Colorado.

CHASE ROULLIER CAREER STATISTICS

Games Played: 34 (1 in 2016, 12 in 2015, 9 in 2013, 12 in 2014) Games Started: 28 (1 in 2016, 12 in 2015, 3 in 2013, 12 in 2014)

55 Gavin Rush

Offensive Guard, 6-3, 301, Freshman Phillips, Neb. (Aurora)

2016

◆Started against Northern Illinois 2015

◆Earned his first career start at Washington State, also started against New Mexico and Appalachian State and Air Force and Nevada and Boise State and Utah State and Colorado State and San Diego State and UNLV

GAVIN RUSH CAREER STATISTICS

Games Played: 1 (1 in 2016) Games Started: 1 (1 in 2016)

2016 Wyoming Cowboys

University of Wyoming Football

72 Zach Wallace

Offensive Tackle, 6-7, 297, Sophomore Lake Zurich, Ill. (Lake Zurich)

◆Started against Northern Illinois 2015

◆Earned his first career start at Washington State, also started against New Mexico and Appalachian State and Air Force and Nevada and Boise State and Utah State and Colorado State and San Diego State and UNLV

ZACH WALLACE CAREER STATISTICS

Games Played: 12 (1 in 2016, 11 in 2015) Games Started: 11 (1 in 2016, 10 in 2015)

DEFENSE DEFENSIVE LINE

57 Chase Appleby Nose Tackle, 6-0, 268, Senior

Frisco, Texas (Centennial)

2016

- ◆Tied a career-high with three tackles against Northern Illinois 2015
- •Recorded two tackles at Appalachian State and Air Force
- ◆Recorded a career-high three tackles against North Dakota and New Mexico

2014

- *Finished with 12 tackles for the season.
- ◆Two tackles against San José State and first career fumble recovery.

CHASE APPLEBY CAREER STATISTICS

					SACKS/	TFL/		FR/		INT/
YEAR	G	UT	ΑT	TT	YDS	YDS	FF	YDS	PBU	YDS
2014	12	7	5	12	0.0/0	1.0/4	0	1/0	2	0/0
2015	7	5	6	11	0.0/0	0.5/2	0	1/0	2	0/0
2016	1	2	1	3	0.0/0	0.0/0	0	0/0	1	0/0
Totals	20	14	12	26	0.0/0	1.5/6	0	1/0	5	0/0

Single-game career highs

Solo: 2 twice last (Northern Illinois 2016) Assisted: 3 (North Dakota 2015) Total tackles: 3 twice last (Northern Illinois 2016) Pass breakups: 1 (Colorado State 2014) Fumbles recovered: 1 (San José State 2014)

87 Conner Cain

Defensive Tackle, 6-4, 279, Sophomore Littleton, Colo. (Heritage)

2016

- Recorded one tackle and a tackle for loss against Northern Illinois 2015
- Recorded four tackles and 1.5 tackles for loss against Colorado State 2014
- Redshirted

CONNER CAIN CAREER STATISTICS

					SACKS/	TFL/		FR/		INT/
YEAR	G	UT	ΑT	TT	YDS	YDS	FF	YDS	PBU	YDS
2015	11	4	8	12	0.0/0	1.5/2	0	0/0	0	0/0
2016	1	1	0	1	0.0/0	1.0/1	0	0/0	0	0/0
Totals	12	5	8	13	0.0/0	2.5/3	0	0/0	0	0/0

Single-game career highs

Solo: 1 Five times (last vs Northern Illinois 2016) Assisted: 3 (Colorado State 2015 Total tackles: 4 (Colorado State 2015) Tackles for Loss: 1.5 (Colorado State 2015)

98 Dalton Fields

Defensive Tackle, 6-3, 284, Junior Colorado Springs, Colo. (Pine Creek)

- ◆Had one solo stop against Washington State
- Did not record any statistics against North Dakota or Eastern Michigan 2014
- Appeared in all 12 games recording two tackles

DALTON FIELDS CAREER STATISTICS

					SACKS	/ TFL/		FR/		INT/	
YEAR	G	UT	AT	TT	YDS	YDS	FF	YDS	PBU	YDS	
2014	12	0	2	2	0.0/0	0.0/0	0	0/0	0	0/0	
2015	12	2	2	4	0.0/0	0.0/0	0	0/0	0	0/0	
2016	1	0	0	0	0.0/0	0.0/0	0	0/0	0	0/0	
Totals	24	2	4	6	0.0/0	0.0/0	0	0/0	0	0/0	
				Sing	gle-gam	e career	high	าร			

Solo: 1 (Washington State 2015)

Assisted: 1 (Twice) (last vs. Boise State 2014) Total tackles: 1 three times (last vs. Washington State

91 Carl Granderson

Defensive End, 6-6, 243, Sophomore Sacramento, Calif. (Grant)

2016

- •Recorded two tackles with a sack and a tackle for loss. 2015
- ◆Recorded a career-high six tackles at Boise State and San Diego State
- ◆Recorded first career sack at San Diego State

CARL GRANDERSON CAREER STATISTICS

					SACKS/	I FL/		FR/		IN I /
YEAR	G	UT	ΑT	TT	YDS	YDS	FF	YDS	PBU	YDS
2015	12	21	15	36	1.0/5	6.0/18	0	0/0	0	0/0
2016	1	2	0	2	1.0/10	1.0/10	0	0/0	0	0/0
Totals	13	23	15	38	2.0/15	7.0/28	0	0/0	0	0/0
				Sing	le-game c	areer hid	ıhs			

Solo: 4 (San Diego State 2015) Total tackles: 6 (San Diego State 2015)

Assisted: 4 (Boise State 2015) Sack: 1 twice (Northern Illinois 2016)

96 Sidney Malauulu Nose Tackle, 6-3, 301, Sophomore

Seoul, South Korea (Buena H.S., Ariz.)

2015

- •Recorded a career-high four tackles at Utah State
- ◆Recorded three solo tackles at Boise State
- ◆Recorded a half a tackle for loss against Colorado State

SIDNEY MALAUULU CAREER STATISTICS

					SACKS/	TFL/		FR/		INT/
YEAR	G	UT	ΑT	TT	YDS	YDS	FF	YDS	PBU	YDS
2015	12	9	10	19	0.0/0	0.5/1	0	0/0	0	0/0
2016	1	0	0	0	0.0/0	0.0/0	0	0/0	0	0/0
Totals	12	9	10	19	0.0/0	0.5/1	0	0/0	0	0/0
				Sing	le-game c	areer hi	ghs			

Solo: 3 (Boise State 2015) Assisted: 3 (Utah State 2015)

Total tackles: 4 (Utah State 2015)

42 Kevin Prosser

Defensive End, 6-2, 215 Sophomore Aurora, Colo. (Overland)

- ◆Recorded two tackles with a tackle for loss against Northern Illinois
- ◆Recorded a career-hightwo solo tackles at Washington State
- ◆Recorded first career sack at Washington State



2016 Wyoming Cowboys

University of Wyoming Football

KEVIN PROSSER CAREER STATISTICS

G	UT	ΑT	TT	YDS	YDS	FF	VDC		
					נעז	FF	YDS	PBU	YDS
12	4	2	6	1.0/5	1.0/5	0	0/0	0	0/0
1	1	1	2	0.0/0	1.0/1	0	0/0	0	0/0
13	5	3	8	1.0/5	2.0/6	0	0/0	0	0/0
	12 1 13	1 1	1 1 1 13 5 3	1 1 1 2 13 5 3 8	1 1 1 2 0.0/0 13 5 3 8 1.0/5	1 1 1 2 0.0/0 1.0/1 13 5 3 8 1.0/5 2.0/6	1 1 1 2 0.0/0 1.0/1 0 13 5 3 8 1.0/5 2.0/6 0	1 1 1 2 0.0/0 1.0/1 0 0/0 13 5 3 8 1.0/5 2.0/6 0 0/0	1 1 1 2 0.0/0 1.0/1 0 0/0 0 13 5 3 8 1.0/5 2.0/6 0 0/0 0

Single-game career highs Solo: 2 (Washington State 2015)

Assisted: 1 (UNLV 2015)

Total tackles: 2 twice last (Northern Illinois 2016 2015)

Sacks: 1 (Washington State)

LINEBACKERS

23 Tim Kamana

Linebacker/Nickel, 5-11, 213, Junior Honolulu, Hawai'i (West Point Prep)

2015

- ◆Recorded season-high six tackles against Colorado State
- ◆Recorded an interception against UNLV

2014

- ◆Two tackles and first career interception against New Mexico.
- ◆Career-high 10 tackles against San José State.
- •Had seven tackles against Michigan State.

TIM KAMANA CAREER STATISTICS

					SACKS/	TFL/		FR/		INT/
YEAR	G	UT	ΑT	TT	YDS	YDS	FF	YDS	PBU	YDS
2014	12	27	17	44	0.0/0	0.0/0	0	0/0	1	1/0
2015	12	16	15	31	0.0/0	1.0/4	0	0/0	1	1/5
2016	1	0	0	0	0.0/0	0.0/0	0	0/0	0	0/0
Totals	24	43	32	75	0.0/0	1.0/4	0	0/0	2	2/5

Single-game career highs
Solo: 8 (San José State 2014)

Total tackles: 10 (San José State 2014)

Assisted: 4 (Michigan State 2014)

Passes broken up: 1 (Florida Atlantic 2014)

Interceptions: 1 (UNLV 2015)

7 D.J. May

Linebacker/Nickel, 5-11, 216, Senior Federal Way, Wash. (Federal Way)

2016

- •Record nine total tackles with one tackle for loss against Northern Illinois
- ◆Led the Pokes in pass breakups with 10.
- •Recorded a career-high nine tackles against Nevada and also added two breakups.
- ◆Recorded seven tackles against Washington State
- •Recorded five pass breakups this season to lead the team

2014

Played running back for the Cowboys rushing for 260 yards

D.J. MAY CAREER STATISTICS

					SACKS/	I FL/		FK/		IN I /	
YEAR	G	UT	ΑT	TT	YDS	YDS	FF	YDS	PBU	YDS	
2015	11	42	27	69	1.0/18	4.5/22	0	1/0	10	0/0	
2016	1	7	2	9	0.0/0	1.0/1	0	0/0	0	0/0	
Totals	12	49	29	78	1.0/18	5.5/23	1	1/0	10	0/0	
				Sina	le-game c	areer hic	ıhs				

Solo: 7 (Boise State 2015)

Assisted: 7 (Boise State 2015)

Total tackles: 14 (Boise State 2015)

11 Eric Nzeocha

Linebacker, 6-3, 225, Senior Neusitz, Germany (FOS Ansbach) 2015

- ◆Tied a career-high with eight tackles at Air Force
- ◆Recorded six solo tackles at Washington State
- ◆Recorded six tackles against Eastern Michigan
- •Recorded eight tackles in his first game on the defensive side of the ball for the Cowboys

2014

◆Played tight end for the Cowboys. He hauled in 8 catches for 65 yards.

ERIC NZEOCHA CAREER STATISTICS

					SACKS/	TFL/		FR/		INT/
YEAR	G	UT	ΑT	TT	YDS	YDS	FF	YDS	PBU	YDS
2015	11	20	15	35	0.0/0	1.0/1	0	0/0	0	0/0
2016	1	1	0	1	0.0/0	0.0/0	0	0/0	0	0/0
Totals	12	21	15	36	0.0/0	1.0/1	0	0/0	0	0/0
				Sina	le-game c	areer hi	ahs			

Solo: 6 (Washington St. 2015) Assisted: 6 (North Dakota 2015)

Total tackles: 8 (Air Force 2015)

32 Adam Pilapil

Linebacker, 6-1, 194, Sophomore Torrance, Calif. (Loyola)

2015

- ◆Recorded seven tackles in his career debut against Eastern Michigan **2014**
- Redshirted

ADAM PILAPIL CAREER STATISTICS

				Sing	le-game c	areer hi	ghs			
Totals	11	5	8	13	0.0/0	0.0/0	0	0/0	0	0/0
2015	11	5	8	13	0.0/0	0.0/0	0	0/0	0	0/0
YEAR	G	UT	AT	TT	YDS	YDS	FF	YDS	PBU	YDS
					SACKS/	TFL/		FR/		INT/

Solo: 3 (Eastern Michigan 2015) **Assisted:** 4 (Eastern Michigan 2015)

Total tackles: 7 (Eastern Michigan 2015)

45 Lucas Wacha

Linebacker, 6-1, 230, Senior Texarkana, Texas (Pleasant Grove)

2016

- ◆Recorded eight tackles with a tackle for loss against Northern Illinois 2015
- •Second on team with 96 tackles, a new single season career-high
- •He tied a career-high with two tackles for loss at Air Force and SDSU
- ◆He tied a career high with 13 tackles against New Mexico. Leads Wyoming with 52 tackles on the season
- •Recorded a career-high eight assisted tackles against North Dakota
- **2014**•Good game versus Boise State: 12 tackles, two tackles for loss.
- ◆Eight tackles, one TFL for 3 yards against San José State.
- One of best games of season came vs. Michigan State: 9 tackles, 1 TFL.
 2013
- ◆Had career-best 13 tackles versus New Mexico.
- ◆7 tackles, 1 TFL, 1 forced fumble, 1 fumble recovery, 1 PBU vs. UNM.
- ◆Had team-high 10 stops against Air Force.
- Led the UW defense versus Idaho with 11 stops and a fumble recovery.
- ◆Had nine tackles versus Nebraska.

LUCAS WACHA CAREER STATISTICS

					SACKS/	TFL/		FR/		INT/
YEAR	G	UT	ΑT	TT	YDS	YDS	FF	YDS	PBU	YDS
2013	12	41	47	88	1.0/9	2.0/10	1	2/0	1	0/0
2014	12	31	21	52	0.0/0	4.0/8	0	0/0	1	0/0
2015	11	46	50	96	0.0/0	6.0/18	1	0/0	0	0/0
2016	1	4	4	8	0.0/0	1.0/1	2	0/0	0	0/0
Totals	36	122	122	244	1.0/9	13.0/37	2	2/0	2	0/0

Single-game career highs

Solo: 10 (New Mexico 2015)

Total tackles: 13 (New Mexico 2015)

Passes broken up: 1 (Oregon 2014)

Assisted: 8 (Colorado State 2015)

Tackles for loss: 2 for 6 yards (San Diego State 2015)

Fumbles forced: 1 (San Diego State 2015)

Fumbles recovered: 1 (Utah State 2013)



2016 Wyoming Cowboys

University of Wyoming Football

LINEBACKERS/SECONDARY

30 Logan Wilson Linebacker, 6-2, 225, Redshirt Freshman Casper, Wyo. (Natrona)

•Recorded nine tackles with a tackle for loss and a fumble recovery in his first game with the Cowboys

LOGAN WILSON CAREER STATISTICS

					SACKS/	TFL/		FR/		INT/
YEAR	G	UT	ΑT	TT	YDS	YDS	FF	YDS	PBU	YDS
2016	1	7	2	9	0.0/0	1.0/1	0	1/0	0	0/0
Totals	1	7	2	9	0.0/0	1.0/1	0	1/0	0	0/0

Single-game career highs

Solo: 7 (Northern Illinois 2016) Assisted: 2 (Northern Illinois 2016) Total tackles: 9 (Northern Illinois 2016) Fumble Recovery: 1 (Northern Illinois 2016)

6 Marcus Epps Free safety, 6-0, 203, Sophomore Los Angeles, Calif. (Loyola)

- •Recorded five tackles and a pass breakup against Northern Illinois 2015
- ◆Recorded a career-high 13 tackles at Utah State and Colorado State
- ◆LeD team with two interceptions ON THE SEASON
- ◆Recorded first career intercpetion at Washington State
- ◆Recorded 11 tackles against UND in his first career contest
- ◆Redshirted last season, will be making first career start

MARCUS EPPS CAREER STATISTICS

					SACKS/	TFL/		FR/		INT/
YEAR	G	UT	AT	TT	YDS	YDS	FF	YDS	PBU	YDS
2015	11	59	24	83	0.0/0	2.0/5	1	0/0	4	2/27
2016	1	3	2	5	0.0/0	0.0/0	0	0/0	1	0/0
Totals	12	62	26	88	0.0/0	2.0/5	1	0/0	5	2/27
Single-game career highs										

Assisted: 6 (Utah State 2015) Solo: 11 (Colorado State 2015) **Total tackles:** 13 (Utah State and Colorado State 2015) Forced Fumble: 1 (SDSU 2015)

21 Antonio Hull Cornerback, 5-10, 188, Sophomore Diamond Bar, Calif. (Diamond Bar)

- ◆Recorded two tackles and two pass breakups against Northern Illinois
- ◆Recorded a career-high six tackles at Utah State
- ◆Recorded five tackles against Air Force. Also recovered a fumble

ANTONIO HULL CAREER STATISTICS

					SACKS/	TFL/		FR/		INT/
YEAR	G	UT	ΑT	TT	YDS	YDS	FF	YDS	PBU	YDS
2015	12	18	15	33	0.0/0	0.0/0	0	1/0	6	0/0
2016	1	2	0	2	0.0/0	0.0/0	0	0/0	2	0/0
Totals	13	20	15	35	0.0/0	0.0/0	0	1/0	8	0/0
Single-game career highs										

Solo: 4 (San Diego State 2015) Total tackles: 7 (San Diego State 2015) Assisted: 4 (Air Force 2015)

5 Rico Gafford

Cornerback, 5-11, 185, Junior West Des Moines, Iowa (Iowa Western CC)

- ◆Recorded eight tackles in his Cowboy debut against Northern Illinois
- ◆Recorded nine tackles with a tackle for loss and a fumble recovery in his first game with the Cowboys

RICO GAFFORD CAREER STATISTICS

					SACKS/	TFL/		FR/		INT/
YEAR	G	UT	AT	TT	YDS	YDS	FF	YDS	PBU	YDS
2016	1	7	1	8	0.0/0	0.0/0	0	0/0	0	0/0
Totals	1	7	1	8	0.0/0	0.0/0	0	0/0	0	0/0

Single-game career highs

Solo: 7 (Northern Illinois 2016) Assisted: 2 (Northern Illinois 2016) Total tackles: 9 7 (Northern Illinois 2016)

19 Anthony Makransky Cornerback, 5-10, 184, Sophomore Friendswoods, Texas (Friendswood)

- ◆Recorded his first career pass breakup against Eastern Michigan
- •Recorded eight total tackles against UND. Also added tackle for loss 2014
- Redshirted

ANTHONY MAKRANSKY CAREER STATISTICS

					SACKS/	TFL/		FR/		INT/
YEAR	G	UT	ΑT	TT	YDS	YDS	FF	YDS	PBU	YDS
2015	8	6	4	10	0.0/0	1.0/3	0	0/0	1	0/0
2016	1	0	0	0	0.0/0	0.0/0	0	0/0	0	0/0
Totals	8	6	4	10	0.0/0	1.0/3	0	0/0	1	0/0

Single-game career highs

Solo: 4 (North Dakota 2015) Assisted: 4 (North Dakota 2015) Total tackles: 8 (North Dakota 2015)

31 Chavez Pownell Jr.

Strong Safety, 5-11, 198, Sophomore Tampa, Fla. (Jefferson)

- ◆Recorded 16 tackles in his career debut. It was the most tackles since Marqueston Huff recorded 20 against Nebraska in 2013. 2014
- Redshirted

CHAVEZ POWNELL JR. CAREER STATISTICS

					SACKS/	TFL/		FR/		INT/	
YEAR	G	UT	ΑT	TT	YDS	YDS	FF	YDS	PBU	YDS	
2015	11	10	8	18	0.0/0	0.0/0	0	0/0	0	0/0	
2016	1	0	0	0	0.0/0	0.0/0	0	0/0	0	0/0	
Totals	11	10	8	18	0.0/0	0.0/0	0	0/0	0	0/0	
Single-game career highs											

Solo: 9 (North Dakota 2015) Assisted: 7 (North Dakota 2015)

Total tackles: 16 (North Dakota 2015)



2016 Wyoming Cowboys

University of Wyoming Football

2 Robert Priester

Cornerback, 5-9, 180, Junior Tampa, Fla. (Robinson)

*Recorded one tackle against Northern Illinois

2015

- ◆Recorded a fumble recovery and pass breakup at San Diego State
- •Recorded his first career interception against Air Force. He also forced a
- ◆Tied a career-high with nine tackles against Eastern Michigan
- ◆Recorded six tackles against North Dakota

- ◆Suffered season-ending injury versus Boise State.
- ◆Nice game against Hawai'i included 8 tackles, forced fumble, 1 PBU.
- ◆Career-high nine tackles vs. Florida Atlantic, including forced fumble.

ROBERT PRIESTER CAREER STATISTICS

					SACKS/	TFL/		FR/		INT/
YEAR	G	UT	AT	TT	YDS	YDS	FF	YDS	PBU	YDS
2014	11	29	10	39	0.0/0	0.0/0	2	0/0	2	0/0
2015	11	36	14	50	0.0/0	2.0/2	1	1/5	3	1/0
2016	1	1	0	1	0.0/0	0.0/0	0	0/0	0	0/0
Totals	23	66	24	90	0.0/0	2.0/2	3	1/5	5	1/0
				Sing	gle-game	career h	ighs			

Solo: 7 (Hawai'i 2014)

Assisted: 2 (North Dakota 2015)

Total tackles: 9 (Eastern Michigan 2015) Forced fumbles: 1 Three Times (Air Force 2015) Fumbles recovered: 1 (Utah State 2014) Passes broken up: 1 (Utah State 2015)

Interceptions: 1 (Air Force 2015)

28 Andrew Wingard Free Safety, 6-0, 207, Sophomore

Arvada, Colo. (Ralston Valley)

- •Record a team-high 12 tackles and a tackle for loss against NIU
- ◆Recorded at least 10 tackles in five of his last six games 2015
- Second Team All-MW selection. •Ranked fifth in the nation in solo tackles with 6.9 per game.
- •ranked second in the MW and 12th in the nation in tackles with 122
- ◆Recorded a career-high 16 tackles at San Diego State. He added a careerhigh 12 solo stops.
- ◆Leads the team with 113 tackles on the season ranking second in the MW and 10th in the nation. He leads all freshman in the nation in tackles
- ◆Recorded a career-high 15 tackles against Utah State
- ◆Recorded a team-high 10 tackles at Air Force
- ◆Led Wyoming with eight tackles at Appalachian State
- ◆Second on the Cowboys with 51 tackles and is tied for ninth in MW. Has most tackles in MW by a true freshman
- ◆Recorded a team-high 12 tackles against Eastern Michigan and Washington State.

ANDREW WINGARD CAREER STATISTICS

					SACKS/	TFL/		FR/		INT/
YEAR	G	UT	AT	TT	YDS	YDS	FF	YDS	PBU	YDS
2015	12	83	39	122	0.0/0	7.0/18	1	0/0	2	1/0
2016	1	7	5	12	0.0/0	1.0/1	0	0/0	0	0/0
Totals	13	90	44	134	0.0	8 0/18	1	0/0	2	1/0

Single-game career highs

Solo: 12 (San Diego State 2015) Assisted: 6 three times (Last Utah State 2015)

Total tackles: 16 (San Diego State 2015)

SPECIAL TEAMS KICKERS/PUNTERS

41 Ethan Wood

Punter/Kicker, 6-3, 176, Senior Colorado Springs, Colo. (Liberty)

2016

- •Recorded six punts with an average of 39.2 per punt 2015
- ◆Sixth in the MW and 47th averaging 41.8 yards per punt
- ◆Tied a career-high with a 67 yard punt against Eastern Michigan
- •Recorded seven puts in the season opener against North Dakota
- •Career day versus Utah State: 10 punts, 448 yards.
- •Eight punts for 332 yards against Air Force.

- ◆Had career-long 64-yard punt versus Utah State.
- *Booted 46-yard punt versus San Jose State, pinning Spartans at their 1.
- *Averaged 45 yards per kick against Colorado State, including 62-yarder.
- ◆Punted seven times for 310 yards against Texas State.
- *Assumed kickoff duties versus Air Force, earning six touchbacks.
- ◆Punted five times for average of 38.6 yards per kick against UNC.
- •Recorded career-high seven punts against Idaho
- Outstanding debut vs. Nebraska, averaging 52 yards per kick.

ETHAN WOOD CAREER STATISTICS

				PUNTING	5			
YEAR	G	PUNTS	YARDS	AVG.	IN20	TB	FC L	ONG
2013	12	69	2899	42.0	17	8	4	64
2014	12	66	2733	41.4	18	5	18	67
2015	12	67	2800	41.8	19	4	9	67
2016	1	6	235	39.2	3	0	0	50
Totals	37	208	8667	41.7	54	17	31	67

Single-game career highs Punts: 10 (Boise State 2014)

Long punt: 67 (Eastern Michigan 2015) Kickoff yards: 562 (Air Force 2013)

Punt yards: 448 (Boise State 2014) Kickoffs: 9 (Air Force 2013) Kickoff touchbacks: 9 (Air Force 2013)

94 Brendan Turelli

Long Snapper, 6-2, 230, Senior Phoenix, Ariz. (Arcadia)

BRENDAN TURELLI CAREER STATISTICS

Games Played: 37 (12 in 2013, 12 in 2014, 12 in 2015, 1 in 2016) Games Started: 37 (12 in 2013, 12 in 2014, 12 in 2015, 1 in 2016)

40 Cooper Rothe

Place-kicker, 5-11, 170, Freshman Longmont, Colo. (Longmont)

◆Made his first career field goal NIU. Finished the contest 4-for-4 on extra points and 2-for-4 on field goals

TRISTAN BAILEY CAREER STATISTICS PLACE-KICKING

		/\l				
Year	G	XPA	FGA	Long		
2016	1	4-4	2-4	39		
Totals	1	4-4	2-4	39		

56

VD



2016 Wyoming CowboysUniversity of Wyoming Football

Quarterbacks

#17 Josh Allen Game-by-Game Passing

	2015	Season			
		TDs/	Pass	Rush	Tot
Opponent	Comp Att.	Int.	Yards	Yards	Off
North Dakota	1-2	0/0	19	0	19
Eastern Michigan	3-4	0/0	32	40	72
at Washington St.	Did Not Play	/- injury			
New Mexico	Did Not Play	/- injury			
at Appalachian St.	Did Not Play	/- injury			
at Air Force	Did Not Play	/- injury			
Nevada	Did Not Play	/- injury			
at Boise State	Did Not Play	/-injury			
at Utah State	Did Not Play	/ - Injury			
Colorado State	Did Not Play	/-injury			
at San Diego State	Did Not Play	/ - injury			
UNLV	Did Not Play	/ - injury			
Totals	4-6	0/0	51	40	91

2016 Season						
	TDs/ Pass Rush Tot					
Opponent	Comp Att.	Int.	Yards	Yards	Off	
Northern Illinois	19-29	2/0	245	70	315	
Totals	19-29	2/0	245	70	315	

#15 Nick Smith **Game-by-Game Passing**

		TDs/	Pass	Rush	Tot
Opponent	Comp Att.	Int.	Yards	Yards	Off
North Dakota	Did Not Play				
Eastern Michigan	3-13	0/0	0	65	65
at Washington St.	Did Not Play				
New Mexico	Did Not Play				
at Appalachian St.	Did Not Play				
at Air Force	Did Not Play				
Nevada	Did Not Play				
at Boise State	4-8	0/0	53	18	71
at Utah State	10-18	2/0	83	53	136
Colorado State	10-21	0/1	109	20	129
at San Diego State	0-0	0/0	0	1	1
UNLV	Did Not Play				
Totals	27-60	2/1	245	156	402
2016 Season					

Northern Illinois	Did Not Play
Tatala	

Opponent

Running Backs/Fullbacks #48 Jordan Ellis **Game-by-Game Receiving**

Comp.- Att. Int.

TDs/ Pass

Yards

Rush

Yards

		2014 Season		
Opponent	Rec.	Yards	TDs	Long
Montana	DNP			
At Air Force	DNP			
at Oregon	1	12	0	12
Florida Atlantic	DNP			
at Michigan State	0	0	0	0
at Hawai'i	0	0	0	0
San José State	DNP			
at Colorado State	0	0	0	0
at Fresno State	0	0	0	0
Utah State	0	0	0	0
Boise State	1	16	0	16
at New Mexico	0	0	0	0
Totals	2	28	0	16

^{*}Ellis has one carry for 5 yards this season.

	2	015 Season		
Opponent	Rec.	Yards	TDs	Long
North Dakota	Did no	t play		
Eastern Michigan	0	0	0	0
at Washington State	Did N	Not Play		
New Mexico	0	0	0	0
at Appalachian State	e 0	0	0	0
at Air Force	0	0	0	0
Nevada	0	0	0	0
at Boise State	0	0	0	0
at Utah State	Did N	Not Play		
Colorado State	0	0	0	0
at San Diego State	0	0	0	0
2				

Quarterbacks/Running Backs/Wide Receivers

UNLV	0	0	0	0
Totals	0	0	0	0
	20	16 Season		
Opponent	Rec.	Yards	TDs	Long
Opponent Northern Illinois	Rec.	Yards 0	TDs 0	Long 0

#22 Nico Evans

	2015	Season		
Opponent	Att.	Yards	TDs	Long
North Dakota	Did not p	lay		
Eastern Michigan	Did Not P	lay		
at Washington State	1	-1	0	-1
New Mexico	0	0	0	0
at Appalachian State	4	9	0	7
at Air Force	2	5	0	4
Nevada	0	0	0	0
at Boise State	3	25	0	17
at Utah State	0	0	0	0
Colorado State	2	14	0	14
at San Diego State	0	0	0	0
UNLV	1	4	0	4
Totals	14	56	0	17

2016 Season					
Opponent	Att.	Yards	TDs	Long	
Northern Illinois	0	0	0	0	
Totals	0	0	Λ	0	

#5 Brian Hill **Game-by-Game Rushing**

2014 Season					
Opponent	Att.	Yards	TDs	Long	
Montana	1	18	0	18	
Air Force	0	0	0	0	
at Oregon	8	14	0	4	
Florida Atlantic	1	1	0	1	
at Michigan State	6	9	0	9	
at Hawai'i	1	4	0	4	
San José State	3	4	0	2	
at Colorado State	28	121	2	40	
at Fresno State	23	281	2	89	
Utah State	25	122	0	18	
Boise State	21	65	2	14	
at New Mexico	28	157	1	44	
Totals	145	796	7	89	

*Hill had 13 catches for 204 yards for the season.

	2015	C		
0		Season Yards	TDs	Lone
Opponent	Att.			$\overline{}$
North Dakota	10	31	0	9
Eastern Michigan	21	242	2	65
at Washington State	20	139	0	31
New Mexico	18	49	0	17
at Appalachian State	30	208	1	28
at Air Force	24	128	0	24
Nevada	33	188	0	33
at Boise State	23	76	0	19
at Utah State	26	201	1	47
Colorado State	21	65	1	12
at San Diego State	20	72	0	11
UNLV	35	232	1	72
Totals	281	1631	6	72
*Hill has 20 catches f	or 132 ya	rds		

2016 Season				
Opponent	Att.	Yards	TDs	Long
Northern Illinois	33	125	2	13
Totals	33	125	2	13

#20 Kallan Overstreet

#29 Kellen Overstreet					
	2015	Season			
Opponent	Att.	Yards	TDs	Long	
North Dakota	0	0	0	0	
Eastern Michigan	0	0	0	0	
at Washington State	0	0	0	0	
New Mexico	0	0	0	0	
at Appalachian State	0	0	0	0	
at Air Force	1	2	0	2	
Nevada	8	27	1	13	
at Boise State	0	0	0	0	
at Utah State	3	13	0	6	
Colorado State	2	31	0	16	
at San Diego State	2	11	0	9	
UNLV	0	0	0	0	
Total	16	84	1	16	

*Overstreet has three catches for 33 yards

#36 Drew Van Maanen **Game-by-Game Rushing**

Opponent	Rec.	Yards	TDs	Long
Montana	0	0	0	0
Air Force	0	0	0	0
at Oregon	0	0	0	0
Florida Atlantic	0	0	0	0
at Michigan State	0	0	0	0
at Hawai'i	1	2	0	2
San José State	0	0	0	0
at Colorado State	0	0	0	0
at Fresno State	0	0	0	0
Utah State	0	0	0	0
Boise State	0	0	0	0
at New Mexico	0	0	0	0
Totals	1	2	0	2

*Van Maanen had two catches for 25 yards for the season.

2015 Season				
Opponent	Att.	Yards	TDs	Long
North Dakota	0	0	0	0
Eastern Michigan	0	0	0	0
at Washington State	0	0	0	0
New Mexico	0	0	0	0
at Appalachian State	0	0	0	0
at Air Force	0	0	0	0
Nevada	0	0	0	0
at Boise State	0	0	0	0
at Utah State	0	0	0	0
Colorado State	0	0	0	0
at San Diego State	0	0	0	0
UNLV	0	0	0	0
Totals	0	0	0	0
*Van Maanen has tw	o catches	for four vard	ds	

2016 Season Att. Yards Northern Illinois Totals

#21 Shaun Wick **Game-by-Game Rushing**

	20	12 Season		
Opponent	Att.	Yards	TDs	Long
at Texas	5	9	0	4
Toledo	4	27	0	13
Cal Poly	21	64	3	14
at Idaho	1	1	0	1
at Nevada	2	4	0	2
at Air Force	14	79	1	31
at Fresno State	8	34	0	13
Boise State	7	17	0	7
Colorado State	25	98	0	16
at New Mexico	4	13	0	6
at UNLV	1	4	0	4
San Diego State	DNP (Ir	njured)		
Totals	92	350	4	31

*Wick had 11 catches for 87 yards for the season.

2013 Season					
Opponent	Att.	Yards	TDs	Long	
at Nebraska	12	101	1	37	
Idaho	15	110	0	27	
Northern Colorado	16	87	2	20	
at Air Force	15	55	2	12	
at Texas State	4	9	0	4	
New Mexico	17	116	2	33	
Colorado State	15	64	1	11	
at San Jose State	17	234	1	67	
Fresno State	16	47	0	9	
at Boise State	11	27	0	13	
Hawai'i	16	89	0	23	
at Utah State	12	40	0	13	
Totals	166	979	9	67	

*Wick had 21 catches for 118 yards and two TDs for the season.

2014 Season				
Opponent	Att.	Yards	TDs	Long
Montana	22	134	1	19
Air Force	14	37	0	12
at Oregon	16	122	0	42
Florida Atlantic	14	111	1	41
at Michigan State	5	85	1	57

San José State at Colorado State 97 -2 48 -2 16 at Fresno State DNP (Injured) Utah State DNP (Injured) Boise State at New Mexico Totals DNP (Injured) 14 48

*Wick has 10 catches for 62 yards for the season.

2015 Season					
Opponent	Att.	Yards	TDs	Long	
North Dakota	6	15	0	9	
Eastern Michigan	20	76	1	24	
at Washington State	12	8	0	9	
New Mexico	5	-2	0	3	
at Appalachian State	Did Not	Play-Injured			
at Air Force	Did Not	Play-Injured			
Nevada	Did Not	Play-Injured			
at Boise State	Did Not	Play-Injured			
at Utah State	Did Not	Play-injured			
Colorado State	Did Not	Play-injured			
at San Diego State	Did Not	Play-injured			
UNLV	Did Not	Play - injured			
Totals	43	97	1	24	

2016 Season					
Opponent	Att.	Yards	TDs	Long	
Northern Illinois	7	19	0	10	
Totals	7	19	0	10	

Wide Receivers **#25 Austin Conway** Game-by-Game Receiving

Opponent	20			
	Rec.	Yards	TDs	Long
Northern Illinois	0	0	0	0
Totals	Λ	Λ	Λ	0

^{*} One rush for 22 yards

#4 Tanner Gentry Game-by-Game Receiving

2013 Season			
Rec.	Yards	TDs	Long
2	21	0	15
6	76	0	20
5	51	0	17
9	79	0	31
5	70	0	31
0	0	0	0
5	35	0	14
3	15	0	8
2	15	0	12
0	0	0	0
2	14	0	8
0	0	0	0
39	376	0	31
	Rec. 2 6 5 9 5 0 0 5 3 2 0 0 2 0	2 21 6 76 5 51 9 79 5 70 0 0 0 5 35 3 15 2 15 0 0 0 2 14 0 0	Rec. Yards TDs 2 21 0 6 76 0 5 51 0 9 79 0 0 0 0 5 35 0 3 15 0 2 15 0 0 0 0 2 14 0 0 0 0

2014 Season				
Rec.	Yards	TDs	Long	
3	24	0	14	
8	91	0	25	
2	35	1	18	
2	29	0	18	
1	41	0	41	
2	11	0	6	
2	25	0	17	
6	96	1	38	
3	24	0	11	
1	10	0	10	
1	5	0	5	
1	44	0	44	
32	435	1	44	
	Rec. 3 8 2 2 1 2 2 6 3 1 1 1	3 24 8 91 2 35 2 29 1 41 2 11 2 25 6 96 3 24 1 10 1 5	Rec. Yards TDs 3 24 0 8 91 0 2 35 1 2 29 0 1 41 0 2 11 0 2 25 0 6 96 1 3 24 0 1 10 0 1 5 0 1 44 0	

2015 Season					
Opponent	Rec.	Yards	TDs	Long	
North Dakota	9	176	1	92	
Eastern Michigan	1	6	0	6	
at Washington St.	7	127	1	45	
New Mexico	9	130	1	33	
at Appalachian St.	3	77	0	43	
at Air Force	4	76	0	44	
Nevada	4	86	1	46	
at Boise State	Did Not	Play-injury			
at Utah State	Did Not	Play-Injury			

Did Not Play-injury Did Not Play-injury orado State Diego State

2016 Wyoming Cowboys University of Wyoming Football

Running Backs/Wide Receivers

UNLV	Did Not I	Play - injury	,	
Totals	37	678	4	92
*Has five rushe	s for 48 yards			

	201	16 Season		
Opponent	Rec.	Yards	TDs	Long
Northern Illinois	8	104	1	24
Totals	8	104	1	24

#33 Josh Harshman **Game-by-Game Receiving**

2015 Season				
Opponent	Rec.	Yards	TDs	Long
North Dakota	0	0	0	0
Eastern Michigan	0	0	0	0
at Washington St.	1	13	0	13
New Mexico	1	26	1	26
at Appalachian St.	0	0	0	0
at Air Force	0	0	0	0
Nevada	0	0	0	0
at Boise State	0	0	0	0
at Utah State	0	0	0	0
Colorado State	0	0	0	0
at San Diego State	0	0	0	0
UNLV	0	0	0	0
Totals	2	39	1	26

	2016 Season				
Opponent	Rec.	Yards	TDs	Long	
Northern Illinois	1	3	0	3	
Totals	1	3	0	3	

#88 Jacob Hollister Game-by-Game Receiving

2014 Season					
Opponent	Rec.	Yards	TDs	Long	
Montana	0	0	0	0	
Air Force	1	5	0	5	
at Oregon	0	0	0	0	
Florida Atlantic	0	0	0	0	
at Michigan State	3	33	0	19	
at Hawai'i	0	0	0	0	
San José State	1	10	0	10	
at Colorado State	2	20	0	15	
at Fresno State	2	66	1	66	
Utah State	2	15	0	12	
Boise State	2	20	0	13	
at New Mexico	4	75	1	26	
Totals	17	244	2	66	
		2015 Season			
Opponent	Rec.	Yards	TDs	Long	
North Dakota	1	21	0	21	
Eastern Michigan	3	26	0	19	

Opponent	Rec.	Yards	TDs	Long
North Dakota	1	21	0	21
Eastern Michigan	3	26	0	19
at Washington St.	3	14	0	6
New Mexico	5	75	1	37
at Appalachian St.	2	27	0	17
at Air Force	1	15	0	15
Nevada	3	36	1	18
at Boise State	2	16	0	10
at Utah State	0	0	0	0
Colorado State	1	6	0	6
at San Diego State	0	0	0	0
UNLV	5	119	1	64
Totals	26	355	3	64

	201	16 Season		
Opponent	Rec.	Yards	TDs	Long
Northern Illinois	2	7	1	5
Totals	2	7	1	5

#14 C.J. Johnson Game-by-Game Receiving

	20			
Opponent	Rec.	Yards	TDs	Long
Northern Illinois	1	7	0	7
Totals	1	7	0	7

#83 Jake Maulhardt Game-by-Game Receiving 2013 Season

		J JCuJoii		
Opponent	Rec.	Yards	TDs	Long
at Nebraska	0	0	0	0
Idaho	1	7	0	7
Northern Colorado	0	0	0	0

at Air Force	0	0	0	0
at Texas State	0	0	0	0
New Mexico	0	0	0	0
Colorado State	2	18	0	13
at San Jose State	3	29	1	14
Fresno State	0	0	0	0
at Boise State	3	22	0	11
Hawai'i	DNP			
at Utah State	0	0	0	0
Totals	9	76	1	14

	2014 S	eason		
Opponent	Rec.	Yards	TDs	Long
Montana	0	0	0	0
Air Force	1	6	0	6
at Oregon	2	32	0	24
Florida Atlantic	1	6	0	6
at Michigan State	1	9	0	9
at Hawai'i	2	19	0	12
San José State	0	0	0	0
at Colorado State	3	57	0	46
at Fresno State	2	27	1	16
Utah State	6	89	0	53
Boise State	1	8	0	8
at New Mexico	2	21	0	11
Totals	21	274	1	53

	2015 9	eason		
Opponent	Rec.	Yards	TDs	Long
North Dakota	5	53	0	14
Eastern Michigan	1	6	0	6
at Washington St.	10	113	1	42
New Mexico	6	67	0	14
at Appalachian St.	2	8	0	0
at Air Force	5	65	2	31
Nevada	6	54	1	12
at Boise State	6	76	1	25
at Utah State	4	30	2	9
Colorado State	3	25	0	10
at San Diego State	5	107	0	30
UNLV	3	49	1	20
Totals	57	653	8	42

	20			
Opponent	Rec.	Yards	TDs	Long
Northern Illinois	5	106	0	44
Totals	5	106	0	44

#85 Tyree Mayfield Game-by-Game Receiving

2015 Season										
Opponent	Rec.	Yards	TDs	Long						
North Dakota	1	12	1	12						
Eastern Michigan	0	0	0	0						
at Washington St.	0	0	0	0						
New Mexico	0	0	0	0						
at Appalachian St.	0	0	0	0						
at Air Force	0	0	0	0						
Nevada	0	0	0	0						
at Boise State	0	0	0	0						
at Utah State	0	0	0	0						
Colorado State	0	0	0	0						
at San Diego State	2	4	0	5						
UNLV	1	5	0	5						
Totals	4	21	1	12						
	2016 Season									

	20			
Opponent	Rec.	Yards	TDs	Long
Northern Illinois	0	0	0	0
Totals	0	0	0	0

#3 Joseph Parker Game-by-Game Receiving

2015 Season							
Opponent	Rec.	Yards	TDs	Long			
North Dakota	1	4	0	4			
Eastern Michigan	0	0	0	0			
at Washington St.	1	6	0	6			
New Mexico	0	0	0	0			
a Appalachian St.	1	9	0	9			
at Air Force	1	15	0	15			
Nevada	0	0	0	0			
at Boise State	1	5	0	5			
at Utah State	1	16	0	16			
Colorado State	0	0	0	0			
at San Diego State	0	0	0	0			
UNLV	1	13	0	13			
Totals	6	55	0	16			

Opponent Rec. Yards TDs Long Northern Illinois 0 0 0 0 Totals 0 0 0 0

#80 James Price Game-by-Game Receiving

2015 Season								
Opponent	Rec.	Yards	TDs	Long				
North Dakota	0	0	0	0				
Eastern Michigan	0	0	0	0				
at Washington St.	0	0	0	0				
New Mexico	2	26	0	17				
at Appalachian St.	1	8	8	8				
at Air Force	0	0	0	0				
Nevada	0	0	0	0				
at Boise State	0	0	0	0				
at Utah State	2	16	0	10				
Colorado State	3	31	0	13				
at San Diego State	2	18	0	10				
UNLV	2	44	1	35				
Totals	12	143	1	35				

	20			
Opponent	Rec.	Yards	TDs	Long
Northern Illinois	1	13	0	13
Totals	1	13	0	13

<u>Defensive Backs</u> #6 Marcus Epps Game-by-Game Defense

2013 3643011								
Opponent	UT	ΑT	TT	Sacks	TFL	FF/FR	PBU	Int.
North Dakota	7	4	11	0-0	0-0	0/0	0	0-0
Eastern Michigan	Did	not	Play					
at Washington St.	2	3	5	0-0	0-0	0/0	1	1-19
New Mexico	1	0	0	0-0	0-0	0/0	0	0-0
at Appalachian St.	4	1	5	0-0	1-2	0/0	0	1-8
at Air Force	5	0	5	0-0	0-0	0/0	0	0-0
Nevada	6	2	8	0-0	0-0	0/0	0	0-0
at Boise State	6	2	8	0-0	1-3	0/0	2	0-0
at Utah State	7	6	13	0-0	0-0	0/0	1	0-0
Colorado State	11	2	13	0-0	0-0	0/0	0	0-0
at San Diego State	3	1	4	0-0	0-0	1/0	0	0-0
UNLV	7	3	10	0-0	0-0	0/0	0	0-0
Totals	59	24	83	0-0	2-5	1/0	4	2-27

2016 Season								
Opponent	UT	ΑT	TT	Sacks	TFL	FF/FR	PBU	Int.
Northern Illinois	3	2	5	0-0	0-0	0/0	1	0-0
Totals	3	2	5	0-0	0-0	0/0	1	0-0

#5 Rico Gafford Game-by-Game Defense

2010 3003011										
Opponent	UT	ΑT	TT	Sacks	TFL	FF/FR	PBU	Int.		
Northern Illinois	7	1	8	0-0	0-0	0/0	0	0-0		
Totals	7	1	8	0-0	0-0	0/0	0	0-0		

#21 Antonio Hull Game-by-Game Defense

2015 Season										
Opponent	UT	ΑT	TT	Sacks	TFL	FF/FR	PBU	Int.		
North Dakota	0	0	0	0-0	0-0	0/0	0	0-0		
Eastern Michigan	0	0	0	0-0	0-0	0/0	0	0-0		
at Washington St.	1	1	2	0-0	0-0	0/0	0	0-0		
New Mexico	1	0	1	0-0	0-0	0/0	0	0-0		
at Appalachian St.	1	0	1	0-0	0-0	0/0	1	0-0		
at Air Force	1	4	5	0-0	0-0	0/0	0	0-0		
Nevada	4	0	4	0-0	0-0	0/0	2	0-0		
at Boise State	1	2	3	0-0	0-0	0/0	0	0-0		
at Utah State	3	3	6	0-0	0-0	0/0	1	0-0		
Colorado State	2	0	2	0-0	0-0	0/0	0	0-0		
at San Diego State	4	3	7	0-0	0-0	0/0	0	0-0		
UNLV	0	2	2	0-0	0-0	0/0	2	0-0		
Totals	18	15	33	0-0	0-0	0/0	6	0-0		

2016 Season										
Opponent	UT	ΑT	TT	Sacks	TFL	FF/FR	PBU	Int.		
Northern Illinois	2	0	2	0-0	0-0	0/0	2	0-0		
To- tals	2	0	2	0-0	0-0	0/0	2	0-0		



2016 Wyoming Cowboys

University of Wyoming Football

Defensive Backs/Linebackers

#19 Anthony Makransky Game-by-Game Defense

2015 Season										
	Opponent	UT	ΑT	TT	Sacks	TFL	FF/FR	PBU	Int.	
	North Dakota	4	4	8	0-0	1-3	0/0	0	0-0	
	Eastern Michigan	0	0	0	0-0	0-0	0/0	1	0-0	
	at Washington St.	0	0	0	0-0	0-0	0/0	0	0-0	
	New Mexico	0	0	0	0-0	0-0	0/0	0	0-0	
	at Appalachian St.	0	0	0	0-0	0-0	0/0	0	0-0	
	at Air Force	0	0	0	0-0	0-0	0/0	0	0-0	
	Nevada	0	0	0	0-0	0-0	0/0	0	0-0	
	at Boise State	0	0	0	0-0	0-0	0/0	0	0-0	
	at Utah State	Did	Not	Play						
	Colorado State	1	0	1	0-0	0-0	0/0	0	0-0	
	at San Diego State	1	0	1	0-0	0-0	0/0	0	0-0	
	UNLV	0	0	0	0-0	0-0	0/0	0	0-0	
	Totals	6	4	10	0-0	1-3	0/0	1	0-0	

2016 Season									
Opponent	UT	ΑT	TT	Sacks	TFL	FF/FR	PBU	Int.	
Northern Illinois	0	0	0	0-0	0-0	0/0	0	0-0	
Totals	0	0	0	0-0	0-0	0/0	0	0-0	

#8 Jalen Ortiz Game-by-Game Defense

2016 Season										
Opponent	UT	ΑT	TT	Sacks	TFL	FF/FR	PBU	Int.		
Northern Illinois	0	1	1	0-0	0-0	0/0	0	0-0		
Totals	0	1	1	0-0	0-0	0/0	0	0-0		

#2 Robert Priester Game-by-Game Defense 2014 Season IIT AT IT Sacks TFL FF/FR PBU Int.

Opponent	UT	ΑT	TT	Sacks	TFL	FF/FR	PBU	Int.			
Montana	0	0	0	0-0	0-0	0/0	0	0-0			
Air Force	0	0	0	0-0	0-0	0/0	0	0-0			
at Oregon	3	1	4	0-0	0-0	0/0	0	0-0			
Florida Atlantic	7	2	9	0-0	0-0	1/0	0	0-0			
at Michigan State	2	1	3	0-0	0-0	0/0	0	0-0			
at Hawai'i	7	1	8	0-0	0-0	1/0	1	0-0			
San José State	3	3	6	0-0	0-0	0/0	0	0-0			
at Colorado State	4	0	4	0-0	0-0	0/0	0	0-0			
at Fresno State	2	1	3	0-0	0-0	0/0	0	0-0			
Utah State	1	1	2	0-0	0-0	0/1	1	0-0			
Boise State	0	0	0	0-0	0-0	0/0	0	0-0			
at New Mexico	DNF	(Inj	ured)	1				_			
Totals	29	10	39	0-0	0-0	2/1	2	0-0			
2015 Season											
Opponent	UT	AT	TT	Sacks	TFL	FF/FR	PBU	Int.			
Opponent North Dakota	<u>UT</u>	AT	TT	Sacks 0-0	TFL 0-0	FF/FR 0/0	PBU	Int. 0-0			
			6 9								
North Dakota Eastern Michigan at Washington St.	4 5 3	2 4 0	6 9 3	0-0 0-0 0-0	0-0 0-0 0-0	0/0 0/0 0/0	0 0 0	0-0			
North Dakota Eastern Michigan	4 5	2 4	6 9 3 3	0-0 0-0	0-0 0-0	0/0 0/0	0	0-0 0-0			
North Dakota Eastern Michigan at Washington St.	4 5 3 2	2 4 0	6 9 3 3	0-0 0-0 0-0	0-0 0-0 0-0	0/0 0/0 0/0	0 0 0	0-0 0-0 0-0			
North Dakota Eastern Michigan at Washington St. New Mexico	4 5 3 2	2 4 0 1	6 9 3 3	0-0 0-0 0-0 0-0	0-0 0-0 0-0 0-0	0/0 0/0 0/0 0/0 0/0	0 0 0 0	0-0 0-0 0-0 0-0			
North Dakota Eastern Michigan at Washington St. New Mexico at Appalachian St.	4 5 3 2 2 5	2 4 0 1	6 9 3 3 2 6	0-0 0-0 0-0 0-0 0-0	0-0 0-0 0-0 0-0 1-1	0/0 0/0 0/0 0/0 0/0 0/0	0 0 0 0	0-0 0-0 0-0 0-0 0-0			
North Dakota Eastern Michigan at Washington St. New Mexico at Appalachian St. at Air Force	4 5 3 2 2 5	2 4 0 1 0	6 9 3 3 2 6	0-0 0-0 0-0 0-0 0-0	0-0 0-0 0-0 0-0 1-1	0/0 0/0 0/0 0/0 0/0 0/0	0 0 0 0	0-0 0-0 0-0 0-0 0-0			
North Dakota Eastern Michigan at Washington St. New Mexico at Appalachian St. at Air Force Nevada	4 5 3 2 2 5 Did	2 4 0 1 0 1 Not	6 9 3 3 2 6 Play	0-0 0-0 0-0 0-0 0-0 0-0	0-0 0-0 0-0 0-0 1-1 0-0	0/0 0/0 0/0 0/0 0/0 0/0 1/0	0 0 0 0 0	0-0 0-0 0-0 0-0 0-0 1-0			
North Dakota Eastern Michigan at Washington St. New Mexico at Appalachian St. at Air Force Nevada at Boise State	4 5 3 2 2 5 Did 6	2 4 0 1 0 1 Not	6 9 3 2 6 Play 7 4 5	0-0 0-0 0-0 0-0 0-0 0-0	0-0 0-0 0-0 0-0 1-1 0-0	0/0 0/0 0/0 0/0 0/0 0/0 1/0	0 0 0 0 0 0	0-0 0-0 0-0 0-0 1-0			
North Dakota Eastern Michigan at Washington St. New Mexico at Appalachian St. at Air Force Nevada at Boise State at Utah State	4 5 2 2 5 Did 6 1	2 4 0 1 0 1 Not 1 3	6 9 3 2 6 Play 7 4 5	0-0 0-0 0-0 0-0 0-0 0-0 0-0	0-0 0-0 0-0 0-0 1-1 0-0	0/0 0/0 0/0 0/0 0/0 0/0 1/0 0/0 0/0	0 0 0 0 0 0	0-0 0-0 0-0 0-0 1-0			
North Dakota Eastern Michigan at Washington St. New Mexico at Appalachian St. at Air Force Nevada at Boise State at Utah State Colorado State	4 5 2 2 5 Did 6 1 4	2 4 0 1 0 1 Not 1 3	6 9 3 2 6 Play 7 4 5 2 3	0-0 0-0 0-0 0-0 0-0 0-0 0-0 0-0	0-0 0-0 0-0 0-0 1-1 0-0	0/0 0/0 0/0 0/0 0/0 0/0 1/0 0/0 0/0 0/0	0 0 0 0 0 0 1 1 0 1	0-0 0-0 0-0 0-0 1-0 0-0 0-0 0-0			
North Dakota Eastern Michigan at Washington St. New Mexico at Appalachian St. at Air Force Nevada at Boise State at Utah State Colorado State at San Diego State at San Diego State	4 5 2 2 5 Did 6 1 4	2 4 0 1 0 1 Not 1 3 1	6 9 3 2 6 Play 7 4 5	0-0 0-0 0-0 0-0 0-0 0-0 0-0 0-0 0-0	0-0 0-0 0-0 0-0 1-1 0-0 0-0 1-1 0-0	0/0 0/0 0/0 0/0 0/0 0/0 1/0 0/0 0/0 0/0	0 0 0 0 0 0 1 1 0	0-0 0-0 0-0 0-0 1-0 0-0 0-0 0-0			

2016 Season										
Opponent	UT	ΑT	TT	Sacks	TFL	FF/FR	PBU	Int		
Northern Illinois	1	0	1	0-0	0-0	0/0	0	0-0		
Totals	1	0	1	0-0	0-0	0/0	0	0-0		

#31 Chavez Pownell, Jr. Game-by-Game Defense

		_						
Opponent	UT	ΑT	TT	Sacks	TFL	FF/FR	PBU	Int
North Dakota	9	7	16	0-0	0-0	0/0	0	0-0
Eastern Michigan	0	0	0	0-0	0-0	0/0	0	0-0
at Washington St.	0	0	0	0-0	0-0	0/0	0	0-0
New Mexico	0	0	0	0-0	0-0	0/0	0	0-0
at Appalachian St.	0	0	0	0-0	0-0	0/0	0	0-0
at Air Force	0	0	0	0-0	0-0	0/0	0	0-0
Nevada	0	0	0	0-0	0-0	0/0	0	0-0
at Boise State	Did	Not	Play					
at Utah State	0	0	0	0-0	0-0	0/0	0	0-0
Colorado State	0	0	0	0-0	0-0	0/0	0	0-0
at San Diego State	1	0	1	0-0	0-0	0/0	0	0-0
UNLV	0	1	1	0-0	0-0	0/0	0	0-0
Totals	19	8	27	0-0	0-0	0/0	0	0-0

2016 Season										
Opponent	UT	ΑT	TT	Sacks	TFL	FF/FR	PBU	Int.		
Northern Illinois	0	0	0	0-0	0-0	0/0	0	0-0		
Totals	0	0	0	0-0	0-0	0/0	0	0-0		

#28 Andrew Wingard Game-by-Game Defense

2015 Season										
Opponent	UT	ΑT	TT	Sacks	TFL	FF/FR	PBU	Int.		
North Dakota	1	1	2	0-0	1-4	0/0	0	0-0		
Eastern Michigan	6	6	12	0-0	1-1	0/0	0	0-0		
at Washington St.	6	6	12	0-0	0.5-1	0/0	0	0-0		
New Mexico	5	2	7	0-0	1.0-3	0/0	0	0-0		
at Appalachian St.	6	2	8	0-0	1-3	0/0	0	0-0		
at Air Force	6	4	10	0-0	0.5-1	0/0	0	0-0		
Nevada	6	3	9	0-0	0-0	0/0	0	0-0		
at Boise State	10	1	11	0-0	1-3	1/0	0	0-0		
at Utah State	9	6	15	0-0	0-0	0/0	0	0-0		
Colorado State	10	1	11	0-0	0-0	0/0	0	1-0		
at San Diego State	12	4	16	0-0	1-2	0/0	0	0-0		
UNLV	6	3	9	0-0	0-0	0/0	2	0-0		
Totals	83	39	122	0-0	7-18	1/0	2	1-0		

2016 Season										
Opponent	UT	ΑT	TT	Sacks	TFL	FF/FR	PBU	Int		
Northern Illinois	7	5	12	0-0	1-1	0/0	0	0/0		
Totals	7	5	12	0-0	1-1	0/0	0	0/0		

Linebackers

#12 Christian Irving Game-by-Game Defense

2015 Season										
Opponent	UT	ΑT	TT	Sacks	TFL	FF/FR	PBU	Int.		
North Dakota	Did	Not	Play							
Eastern Michigan	0	1	1	0-0	0-0	0/0	0	0-0		
at Washington St.	Did	Not	play							
New Mexico	Did	Not	Play							
at Appalachian St.	0	0	0	0-0	0-0	0/0	0	0-0		
at Air Force	0	0	0	0-0	0-0	0/0	0	0-0		
Nevada	0	0	0	0-0	0-0	0/0	0	0-0		
at Boise State	0	0	0	0-0	0-0	0/0	0	0-0		
at Utah State	Did	Not	Play							
Colorado State	Did	Not	Play							
at San Diego State	0	0	0	0-0	0-0	0/0	0	0-0		
UNLV	Did	Not	Play							
Totals	0	1	1	0-0	0-0	0/0	0	0-0		
		2	016	Cascan						

2016 Season										
Opponent	UT	ΑT	TT	Sacks	TFL	FF/FR	PBU	Int.		
Northern Illinois	0	0	0	0-0	0-0	0/0	0	0-0		
Totals	0	0	0	0-0	0-0	0/0	0	0-0		

#23 Tim Kamana Game-by-Game Defense

2014 Season											
Opponent	UT	ΑT	TT	Sacks	TFL	FF/FR	PBU	Int.			
Montana	0	0	0	0-0	0-0	0/0	0	0-0			
Air Force	0	0	0	0-0	0-0	0/0	0	0-0			
at Oregon	0	0	0	0-0	0-0	0/0	0	0-0			
Florida Atlantic	2	3	5	0-0	0-0	0/0	1	0-0			
at Michigan State	3	4	7	0-0	0-0	0/0	0	0-0			
at Hawai'i	4	1	5	0-0	0-0	0/0	0	0-0			
San José State	8	2	10	0-0	0-0	0/0	0	0-0			
at Colorado State	3	2	5	0-0	0-0	0/0	0	0-0			
at Fresno State	2	0	2	0-0	0-0	0/0	0	0-0			
Utah State	1	3	4	0-0	0-0	0/0	0	0-0			
Boise State	2	2	4	0-0	0-0	0/0	1	0-0			
at New Mexico	2	0	2	0-0	0-0	0/0	0	1-0			
Totals	27	17	44	0-0	0-0	0/0	2	1-0			
2015 Season											

2015 Season										
Opponent	UT	ΑT	TT	Sacks	TFL	FF/FR	PBU	Int		
North Dakota	3	2	5	0-0	1-4	0/0	0	0-0		
Eastern Michigan	0	2	2	0-0	0-0	0/0	0	0-0		
at Washington St.	0	0	0	0-0	0-0	0/0	0	0-0		
New Mexico	1	0	1	0-0	0-0	0/0	0	0-0		
at Appalachian St.	0	0	0	0-0	0-0	0/0	0	0-0		
at Air Force	2	1	3	0-0	0-0	0/0	0	0-0		
Nevada	1	2	3	0-0	0-0	0/0	0	0-0		
at Boise State	3	1	4	0-0	0-0	0/0	1	0-0		
at Utah State	0	3	3	0-0	0-0	0/0	0	0-0		
Colorado State	3	3	6	0-0	0-0	0/0	0	0-0		
San Diego State	2	0	2	0-0	0-0	0/0	0	0-0		

UNLV	1	1	2	0-0	0-0	0/0	0	1-5
Totals	16	15	31	0-0	1-4	0/0	1	1-5

2016 Season										
Opponent	UT	ΑT	TT	Sacks	TFL	FF/FR	PBU	Int.		
Northern Illinois	0	0	0	0-0	0-0	0/0	0	0-0		
Totals	0	0	0	0-0	0-0	0/0	0	0-0		

#7 D.J. May **Game-by-Game Defense**

2015 Season											
Opponent	UT	ΑT	TT	Sacks	TFL	FF/FR	PBU	Int.			
North Dakota	1	3	4	0-0	0-0	0/0	0	0-0			
Eastern Michigan	Did	Not	Play								
at Washington St.	5	2	7	0-0	1-1	0/0	2	0-0			
New Mexico	6	1	7	0-0	0-0	0/0	1	0-0			
at Appalachian St.	2	1	3	0-0	1-2	0/0	1	0-0			
at Air Force	1	1	2	0-0	0-0	0/0	1	0-0			
Nevada	6	3	9	1-18	1.5-18	31/0	2	0-0			
at Boise State	7	7	14	0-0	1-1	0/0	1	0-0			
at Utah State	1	2	3	0-0	0-0	0/0	0	0-0			
Colorado State	2	2	4	0-0	0-0	0/0	0	0-0			
at San Diego State	5	3	8	0-0	0-0	1/0	1	0-0			
UNLV	6	2	8	0-0	0-0	0/0	1	0-0			
Totals	42	27	69	1-18	4.5-22	2 2/0	20	0-0			

2016 Season

Opponent	UT	ΑT	TT	Sacks	TFL	FF/FR	PBU	Int.
Northern Illinois	7	2	9	0-0	1-1	0/0	0	0-0
Totals	7	2	9	0-0	1-1	0/0	0	0-0

#44 Devin McKenna Game-by-Game Defense

2015 Season										
Opponent	UT	ΑT	TT	Sacks	TFL	FF/FR	PBU	Int.		
North Dakota	0	2	2	0-0	0.5-2	0/0	0	0-0		
Eastern Michigan	1	2	3	0-0	0-0	0/0	0	0-0		
at Washington St.	0	0	0	0-0	0-0	0/0	0	0-0		
New Mexico	0	1	1	0-0	0-0	0/0	0	0-0		
at Appalachian St.	0	0	0	0-0	0-0	0/0	0	0-0		
at Air Force	Did	Not	Play							
Nevada	Did	Not	Play							
at Boise State	Did	Not	Play							
at Utah State	Did	Not	Play							
Colorado State	Did	Not	Play							
at San Diego State	Did	Not	Play							
UNLV	Did	Not	Play							
Totals	1	5	6	0-0	0.5-2	0/0	0	0-0		

2016 Season

Opponent	UT	ΑT	TT	Sacks	TFL	FF/FR	PBU	Int.
Northern Illinois	Did	Not	Play					
Totals								

#11 Eric Nzeocha Game-by-Game Defense 2015 Season

2013 3683011										
Opponent	UT	ΑT	TT	Sacks	TFL	FF/FR	PBU	Int.		
North Dakota	2	6	8	0-0	0-0	0/0	0	0-0		
Eastern Michigan	4	2	6	0-0	1-1	0/0	0	0-0		
at Washington St.	6	0	6	0-0	0-0	0/0	0	0-0		
New Mexico	1	2	3	0-0	0-0	0/0	0	0-0		
at Appalachian St.	Did	Not	Play							
at Air Force	5	3	8	0-0	0-0	0/0	0	0-0		
Nevada	1	1	2	0-0	0-0	0/0	1	0-0		
at Boise State	0	0	0	0-0	0-0	0/0	0	0-0		
at Utah State	1	1	2	0-0	0-0	0/0	0	0-0		
Colorado State	0	0	0	0-0	0-0	0/0	0	0-0		
San Diego State	0	0	0	0-0	0-0	0/0	0	0-0		
UNLV	0	0	0	0-0	0-0	0/0	0	0-0		
Totals	20	15	35	0-0	1-1	0/0	1	0-0		

2016 Season

Opponent	UT	ΑT	П	Sacks	TFL	FF/FR	PBU	Int.
Northern Illinois	1	0	1	0-0	0-0	0/0	0	0-0
Totals	1	0	1	0-0	0-0	0/0	0	0-0

#32 Adam Pilapil **Game-by-Game Defense**

2015 Season UT AT TT Sacks TFL FF/FR PBU Int. Opponent *xxxxxLGolV/syoLgom*

2016 Wyoming CowboysUniversity of Wyoming Football

North Dakota	Did	Not	Play					
Eastern Michigan	3	4	7	0-0	0-0	0/0	0	0-0
at Washington St.	0	0	0	0-0	0-0	0/0	0	0-0
New Mexico	0	0	0	0-0	0-0	0/0	0	0-0
at Appalachian St.	0	0	0	0-0	0-0	0/0	0	0-0
at Air Force	0	1	1	0-0	0-0	0/0	0	0-0
Nevada	1	0	1	0-0	0-0	0/0	0	0-0
at Boise State	0	0	0	0-0	0-0	0/0	0	0-0
at Utah State	1	2	3	0-0	0-0	0/0	0	0-0
Colorado State	0	0	0	0-0	0-0	0/0	0	0-0
at San Diego State	0	1	1	0-0	0-0	0/0	0	0-0
UNLV	0	0	0	0-0	0-0	0/0	0	0-0
Totals	5	8	13	0-0	0-0	0/0	0	0-0

2016 Season									
Opponent	UT AT 1	TT Sacks	TFL	FF/FR	PBU	Int			
Northern Illinois	Did Not F	Play							
Totals									

#45 Lucas Wacha Game-by-Game Defense

	2015 5005011										
Opponent	UT	ΑT	TT	Sacks	TFL	FF/FR	PBU	Int.			
at Nebraska	4	5	9	0-0	0-0	0/0	0	0-0			
Idaho	6	5	11	0.5-4	0.5-4	0/1	0	0-0			
Northern Colorado	3	2	5	0-0	0-0	0/0	0	0-0			
at Air Force	6	4	10	0-0	0-0	0/0	0	0-0			
at Texas State	0	3	3	0-0	0-0	0/0	0	0-0			
New Mexico	4	3	7	0-0	1-1	1/1	1	0-0			
Colorado State	7	6	13	0-0	0-0	0/0	0	0-0			
at San Jose State	2	2	4	0-0	0-0	0/0	0	0-0			
Fresno State	1	6	7	0.5-5	0.5-5	0/0	0	0-0			
at Boise State	6	1	7	0-0	0-0	0/0	0	0-0			
Hawai'i	1	6	7	0-0	0-0	0/0	0	0-0			
at Utah State	1	4	5	0-0	0-0	0/0	0	0-0			
Totals	41	47	88	1.0-9	2.0-10	1/2	1	0-0			

2014 Season										
Opponent UT AT TT Sacks TFL FF/FR PBU										
Montana	0	0	0	0-0	0-0	0/0	0	0-0		
Air Force	0	0	0	0-0	0-0	0/0	0	0-0		
at Oregon	3	1	4	0-0	0-0	0/0	1	0-0		
Florida Atlantic	2	1	3	0-0	0-0	0/0	0	0-0		
at Michigan State	4	5	9	0-0	1-1	0/0	0	0-0		
at Hawai'i	0	0	0	0-0	0-0	0/0	0	0-0		
San José State	5	3	8	0-0	1-3	0/0	0	0-0		
at Colorado State	3	2	5	0-0	0-0	0/0	0	0-0		
at Fresno State	3	0	3	0-0	0-0	0/0	0	0-0		
Utah State	2	2	4	0-0	0-0	0/0	0	0-0		
Boise State	6	6	12	0-0	2-4	0/0	0	0-0		
at New Mexico	3	1	4	0-0	0-0	0/0	0	0-0		
Totals	31	21	52	0-0	3-7	0/0	1	0-0		

2015 Season										
Opponent	UT	ΑT	TT	Sacks	TFL	FF/FR	PBU	Int.		
North Dakota	0	8	8	0-0	0-0	0/0	0	0-0		
Eastern Michigan	6	4	10	0-0	1-2	0/0	0	0-0		
at Washington St.	3	2	5	0-0	0-0	0/0	0	0-0		
New Mexico	10	3	13	0-0	0-0	0/0	0	0-0		
at Appalachian St.	5	2	7	0-0	0-0	0/0	0	0-0		
at Air Force	5	4	9	0-0	2-6	0/0	0	0-0		
Nevada	Did	Not	Play							
at Boise State	4	4	8	0-0	0-0	0/0	0	0-0		
at Utah State	2	7	9	0-0	0.5-3	0/0	0	0-0		
Colorado State	4	8	12	0-0	0.5-1	0/0	0	0-0		
at San Diego State	5	4	9	0-0	2-6	1/0	0	0-0		
UNLV	2	4	6	0-0	0-0	0/0	0	0-0		
Totals	46	50	96	0-0	6-18	0/0	0	0-0		

2016 Season										
Opponent	UT	ΑT	TT	Sacks	TFL	FF/FR	PBU	Int.		
Northern Illinois	4	4	8	0-0	1-1	0/0	0	0-0		
Totals	4	4	8	0-0	1-1	0/0	0	0-0		

#30 Logan Wilson Game-by-Game Defense

20.0 50050									
Opponent	UT	ΑT	TT	Sacks	TFL	FF/FR	PBU	Int.	
Northern Illinois	7	2	9	0-0	1-6	0/1	0	0-0	
Totals	7	2	9	0-0	1-6	0/1	0	0-0	

Defensive Line #57 Chase Appleby Game-by-Game Defense 2014 Season

Opponent	UT	ΑT	TT	Sacks	TFL	FF/FR	PBU	Int.		
Montana	0	0	0	0-0	0-0	0/0	1	0-0		
Air Force	1	0	1	0-0	1-4	0/0	0	0-0		
at Oregon	0	0	0	0-0	0-0	0/0	0	0-0		
Florida Atlantic	0	2	2	0-0	0-0	0/0	0	0-0		

at Michigan State	0	1	1	0-0	0-0	0/0	0	0-0
at Hawai'i	1	1	2	0-0	0-0	0/0	0	0-0
San José State	2	0	2	0-0	0-0	0/1	0	0-0
at Colorado State	0	0	0	0-0	0-0	0/0	1	0-0
at Fresno State	2	0	2	0-0	0-0	0/0	0	0-0
Utah State	1	0	1	0-0	0-0	0/0	0	0-0
Boise State	0	0	0	0-0	0-0	0/0	0	0-0
at New Mexico	0	1	1	0-0	0-0	0/0	0	0-0
Totals	7	5	12	0-0	1-4	0/1	2	0-0

2015 Season										
	Opponent	UT	ΑT	TT	Sacks	TFL	FF/FR	PBU	Int.	
	North Dakota	0	3	3	0-0	0.5-0	0/0	0	0-0	
	Eastern Michigan	1	0	1	0-0	0-0	0/0	0	0-0	
	at Washington St.	0	0	0	0-0	0-0	0/0	0	0-0	
	New Mexico	2	1	3	0-0	0-0	0/0	0	0-0	
	at Appalachian St.	1	1	2	0-0	0-0	0/0	0	0-0	
	at Air Force	1	1	2	0-0	0-0	0/0	0	0-0	
	Nevada	0	0	0	0-0	0-0	0/0	0	0-0	
	at Boise State	Did	Not	Play						
	at Utah State	Did	Not	Play						
	Colorado State	Did	Not	Play						
	at San Diego State	Did	Not	Play						
	UNLV	Did	Not	Play						
	Totals	5	6	11	0-0	0.5-0	0/0	0	0-0	

2016 Season									
Opponent	UT	ΑT	TT	Sacks	TFL	FF/FR	PBU	Int.	
Northern Illinois	2	1	3	0-0	0-0	0/0	1	0-0	
Totals	2	1	3	0-0	0-0	0/0	1	0-0	

#87 Conner Cain **Game-by-Game Defense**

2015 Season										
Opponent	UT	ΑT	TT	Sacks	TFL	FF/FR	PBU	Int.		
North Dakota	1	1	2	0-0	0-0	0/0	0	0-0		
Eastern Michigan	0	2	2	0-0	0-0	0/0	0	0-0		
at Washington St.	1	0	1	0-0	0-0	0/0	0	0-0		
New Mexico	0	0	0	0-0	0-0	0/0	0	0-0		
at Appalachian St.	0	1	1	0-0	0-0	0/0	0	0-0		
at Air Force	1	0	1	0-0	0-0	0/0	0	0-0		
Nevada	0	1	1	0-0	0-0	0/0	0	0-0		
at Boise State	0	0	0	0-0	0-0	0/0	0	0-0		
at Utah State	0	0	0	0-0	0-0	0/0	0	0-0		
Colorado State	1	3	4	0-0	1.5-5	0/0	0	0-0		
at San Diego State	0	0	0	0-0	0-0	0/0	0	0-0		
UNLV	0	0	0	0-0	0-0	0/0	0	0-0		
Totals	4	8	12	0-0	1.5/5	0/0	0	0-0		

2016 Season										
Opponent	UT	ΑT	TT	Sacks	TFL	FF/FR	PBU	Int.		
Northern Illinois	1	0	1	0-0	1-1	0/0	0	0-0		
Totals	1	0	1	0-0	1-1	0/0	0	0-0		

#93 Youhanna Ghaifan **Game-by-Game Defense** 2016 Season

į	Opponent	UT	ΑT	TT	Sacks	TFL	FF/FR	PBU	Int.
	Northern Illinois	0	0	0	0-0	0-0	0/0	1	0-0
	Totals	0	0	0	0-0	0-0	0/0	1	0-0

#91 Carl Granderson Game-by-Game Defense

2013 3645011											
Opponent	UT	ΑT	TT	Sacks	TFL	FF/FR	PBU	Int			
North Dakota	0	1	1	0-0	0-0	0/0	0	0-0			
Eastern Michigan	2	0	2	0-0	1-5	0/0	0	0-0			
at Washington St.	1	0	1	0-0	0-0	0/0	0	0-0			
New Mexico	1	1	2	0-0	1-2	0/0	0	0-0			
at Appalachian St.	2	1	3	0-0	0-0	0/0	0	0-0			
at Air Force	4	1	5	0-0	1-2	0/0	0	0-0			
Nevada	2	1	3	0-0	0-0	0/0	0	0-0			
at Boise State	2	4	6	0-0	1-3	0/0	0	0-0			
at Utah State	0	1	1	0-0	0.5-1	0/0	0	0-0			
Colorado State	0	1	1	0-0	0-0	0/0	0	0-0			
San Diego State	4	2	6	1-5	1-5	0/0	0	0-0			
UNLV	3	2	5	0-0	0.5-0	0/0	0	0-0			
Totals	21	15	36	1-5	6-18	0/0	0	0-0			
2016 Season											

Opponent	UT	ΑT	TT	Sacks	TFL	FF/FR	PBU	Int
Northern Illinois	2	0	2	1-10	1-10	0/0	0	0-0
Totals	2	0	2	1-10	1-10	0/0	0	0-0

2016 Wyoming CowboysUniversity of Wyoming Football

#53 Josiah Hall Game-by-Game Defense

2010 3643011										
Opponent	UT	ΑT	TT	Sacks	TFL	FF/FR	PBU	Int.		
Northern Illinois	0	0	0	0-0	0-0	0/0	0	0-0		
Totals	0	0	0	0-0	0-0	0/0	0	0-0		

#58 Nela Loloha Game-by-Game Defense

2016 Season											
Opponent	UT	ΑT	TT	Sacks	TFL	FF/FR	PBU	Int.			
Northern Illinois	0	0	0	0-0	0-0	0/0	0	0-0			
Totals	0	0	0	0-0	0-0	0/0	0	0-0			

#96 Sidney Malauulu Game-by-Game Defense 2015 Season

2013 3683011									
Opponent	UT	ΑT	TT	Sacks	TFL	FF/FR	PBU	Int.	
North Dakota	1	0	1	0-0	0-0	0/0	0	0-0	
Eastern Michigan	0	0	0	0-0	0-0	0/0	0	0-0	
at Washington St.	0	0	0	0-0	0-0	0/0	0	0-0	
New Mexico	0	0	0	0-0	0-0	0/0	0	0-0	
at Appalachian St.	0	0	0	0-0	0-0	0/0	0	0-0	
at Air Force	0	1	1	0-0	0-0	0/0	0	0-0	
Nevada	0	2	2	0-0	0-0	0/0	0	0-0	
at Boise State	3	0	3	0-0	0-0	0/0	0	0-0	
at Utah State	1	3	4	0-0	0-0	0/0	0	0-0	
Colorado State	1	1	2	0-0	0.5-1	0/0	0	0-0	
at San Diego State	2	1	3	0-0	0-0	0/0	0	0-0	
UNLV	1	2	3	0-0	0-0	0/0	0	0-0	
Totals	9	10	19	0-0	0.5-1	0/0	0	0-0	

2016 Season

Opponent	UT	AT	TT	Sacks	TFL	FF/FR	PBU	Int.
Northern Illinois	0	0	0	0-0	0-0	0/0	0	0/0
Totals	0	0	0	0-0	0-0	0/0	0	0/0

#42 Kevin Prosser Game-by-Game Defense

2015 Season									
Opponent	UT	ΑT	TT	Sacks	TFL	FF/FR	PBU	Int.	
North Dakota	0	0	0	0-0	0-0	0/0	0	0-0	
Eastern Michigan	0	0	0	0-0	0-0	0/0	0	0-0	
at Washington St.	2	0	2	1-5	1-5	0/0	0	0-0	
New Mexico	0	0	0	0-0	0-0	0/0	0	0-0	
at Appalachian St.	0	0	0	0-0	0-0	0/0	0	0-0	
at Air Force	0	0	0	0-0	0-0	0/0	0	0-0	
Nevada	1	0	1	0-0	0-0	0/0	0	0-0	
at Boise State	0	1	1	0-0	0-0	0/0	0	0-0	
at Utah State	0	0	0	0-0	0-0	0/0	0	0-0	
Colorado State	0	0	0	0-0	0-0	0/0	0	0-0	
at San Diego State	0	0	0	0-0	0-0	0/0	0	0-0	
UNLV	1	1	2	0-0	0-0	0/0	0	0-0	
Totals	3	3	6	1-5	1-5	0/0	0	0-0	

2016	Season
------	--------

Opponent	UT	ΑT	П	Sacks	TFL	FF/FR	PBU	Int.
Northern Illinois	1	1	2	0-0	1-1	0/0	0	0-0
Totals	1	1	2	0-0	1-0	0/0	0	0-0

Specialists #41 Ethan Wood **Game-by-Game Kicking**

2013 Season Punting												
Opponent	No.	Yards	Avg.	Long	In20	TB						
at Nebraska	4	209	52.2	61	2	2						
Idaho	7	274	39.1	50	1	1						
Northern Colorado	5	193	38.6	54	1	1						
at Air Force	3	154	51.3	58	1	0						
at Texas State	7	310	44.3	59	1	1						
New Mexico	5	195	39.0	43	1	1						
Colorado State	7	316	45.1	62	2	1						
at San Jose State	5	221	44.2	59	2	0						
Fresno State	6	265	44.2	59	0	1						
at Boise State	6	216	36.0	44	2	0						
Hawai'i	5	169	33.8	48	1	0						
at Utah State	9	377	41.9	64	3	0						
Totals	69	2899	42.0	64	17	8						

2013 Season Kickoffs									
Opponent	No.	Yards	Avg.	TB	OB				
at Nebraska	0	0	0	0	0				
Idaho	0	0	0	0	0				
Northern Colorado	1	65	65.0	1	0				
at Air Force	9	562	62.4	6	0				
at Texas State	4	255	63.8	2	0				
New Mexico	7	422	60.3	4	0				
Colorado State	4	235	58.8	3	0				
at San Jose State	8	475	59.4	3	1				
Fresno State	3	184	61.3	1	0				
at Boise State	2	128	64.0	0	0				
Hawai'i	2	127	63.5	1	1				
at Utah State	0	0	0	0	0				
Totals	40	2453	61.3	21	2				
2014 Season Punting									

2014 Jeason Funding									
Opponent	No.	Yards	Avg.	Long	In20	TB			
Montana	5	222	44.4	57	2	0			
Air Force	8	332	41.5	51	1	0			
at Oregon	3	117	39.0	46	2	0			
Florida Atlantic	7	300	42.9	58	2	0			
at Michigan State	4	166	41.5	59	0	0			
at Hawai'i	8	329	41.1	49	1	2			
San José State	5	215	43.0	52	2	0			
at Colorado State	3	120	40.0	43	0	0			
at Fresno State	3	108	36.0	40	2	0			
Utah State	7	259	37.0	45	2	1			
Boise State	10	448	44.8	67	4	1			
at New Mexico	3	117	39.0	47	0	1			
Totals	66	2733	41.4	67	18	5			
2015 Season Punting									

Opponent	No.	Yards	Avg.	Long	In20	TB
North Dakota	7	333	47.6	55	1	2
Eastern Michigan	ı 3	150	50.0	67	2	0
atWashington St	. 5	193	38.6	44	1	0
New Mexico	5	207	41.4	55	2	0
atAppalachian St	.5	183	36.6	43	1	1
at Air Force	8	377	47,1	62	4	1
Nevada	3	147	49.0	50	2	0
at Boise State	7	267	38.1	50	2	0
at Utah State	5	186	37.2	47	1	0
Colorado State	6	250	41.7	52	2	0
San Diego State	7	256	36.6	47	1	0
UNLV	6	251	41.8	48	0	0
Totals	61	2549	41.8	67	19	4
	20	14C C I				

2016 Season Punting								
Opponent	No.	Yards	Avg.	Long	In20	TE		
Northern Illinois	6	235	39.2	50	3	0		
Totals	6	235	39.2	50	3	0		

#40 Cooper Rothe Game-by-Game Kicking

	2016 Field Goals						
	XP-	FG-	Distances	Distances			
pponent	XPA	FGA	Made	Missed			
lorthern Illinois	4-4	2-4	35, 39	48, 37			
otals	4-4	2-4	35, 39	48, 37			

	2016 S	eason Kicko	offs		
Opponent	No.	Yards	Avg.	TB	OB
Northern Illinois	6	374	62.3	3	0
Totals	6	374	62.3	3	0



WYOMING

2016 Team Last Times

FOOTBALL 2016 Scoring Wyoming scored... **60 points or more:** 66 vs. Hawaii (9/14/96) **50-59 points:** 59 vs. Hawai'i (11/23/13) **40-49 points:** 40 vs. Northern Illinois (9/3/16) **30-39 points:** 35 vs. UNLV (11/28/15) **20-29 points:** 27 vs. Utah State (10/30/15) **10-19 points:** 14 vs. Boise State (10/24/15) Less than 10 points: 3 vs. San Diego State (11/14/15) **Shutout:** 0 vs. TCU (10/9/10) Opponent scored... **60 points or more:** 63 by Boise State (11/22/14) **50-59 points:** 58 by Utah State (10/30/15) **40-49 points:** 48 by Eastern Michigan (9/12/15) **30-39 points:** 34 by Northern Illinois (9/3/16) **20-29 points:** 28 by UNLV (11/28/15) **10-19 points:** 17 by Fresno State (11/1/14) Less than 10 points: 7 by Northern Colorado (9/14/13) Shutout: 0 by Colorado State (11/20/10) Rushing Wyoming Gained... **500 yards:** 504 vs. Northern Colorado (11/5/49) **400 yards:** 430 vs. Eastern Michigan (9/12/15) **300 yards:** 374 vs. Fresno State (11/1/14) 200 yards: 243 vs. Northern Illinois (9/3/16) **100 yards:** 130 vs. Colorado State (11/7/15) Less than 100 yards: 62 vs. San Diego State (11/14/15) Less than 0 yards: -21 vs. Boise State (9/18/10) Opponent Gained... 500 yards: 548 by Wisconsin (10/6/73) 400 yards: 400 by San Diego State (11/24/12) **300 yards:** 302 by Utah State (10/30/15) 200 yards: 293 by San Diego State (11/14/15) **100 yards:** 133 by Northern Illinois (9/3/16) Less than 100 yards: 75 by Washington State (9/19/15) Less than 0 yards: -3 by Virginia (9/1/07) **Passing** Wyoming Gained... 500 yards: Never (School record of 499 vs. Houston, 1987) 400 yards: 498 vs. Hawai'i (11/23/12) **300 yards:** 366 vs. New Mexico (9/26/15) 200 yards: 245 vs. Northern Illinois (9/3/16) **100 yards:** 129 vs. San Diego State (11/14/15) Less than 100 yards: 83 vs. Utah State (10/30/15) Opponent Gained... 500 yards: 587 by Idaho (8/31/96) 400 yards: 411 by Colorado State (10/25/14) **300 yards:** 329 by Northern Illinois (9/3/16)

200 yards: 273 by UNLV (11/28/15) 100 yards: 138 by San Diego State (11/14/15)

Wyoming Gained...

700 yards total offense: 793 vs. Hawai'i (11/23/13) 600 yards total offense: 694 vs. Fresno State (11/1/14) **500 yards total offense:** 538 vs. UNLV (11/28/15) **400 yards total offense:** 488 vs. Northern Illinois (9/3/16)

Total Offense

Less than 100 yards: 80 by Air Force (10/10/15)

300 yards total offense: 353 vs. Utah State (10/30/15) 200 yards total offense: 239 vs. Colorado State (11/7/15) **100 yards total offense:** 191 vs. San Diego State (11/14/15)

Opponent Gained...

600 yards total offense: 624 by Hawai'i (11/23/13) 500 yards total offense: 592 by Utah State (10/30/15) **400 yards total offense:** 462 by Northern Illinois (9/3/16) **300 yards total offense:** 348 by Colorado State (11/7/15) 200 yards total offense: 296 by Florida Atlantic (9/20/14) 100 yards total offense: 189 by Texas State (9/10/11)

First Downs

Wyoming Gained... **30 first downs:** 34 vs. Hawai'i (11/23/13) 25 first downs: 28 vs. Northern Illinois (9/3/16) 20 first downs: 23 vs. UNLV (11/28/15) 15 first downs: 16 vs. Boise State (10/24/15) **10 first downs:** 12 vs. San Diego State (11/14/15) **Less than 10 first downs:** 8 vs. TCU (10/9/10)

Opponent Gained...

35 first downs: 35 by Ole Miss (9/25/04) **30 first downs:** 34 by Utah State (10/30/15) 25 first downs: 25 by San Diego State (11/14/15) 20 first downs: 23 by UNLV (11/28/15) 15 first downs: 19 by Northern Illinois (9/3/16) 10 first downs: 14 by Appalachian State (10/3/15) Less than 10 first downs: 5 by Virginia (9/1/07) **Passing Attempts**

Wyoming attempted...

65 passes: 67 vs. Air Force (9/19/92) **55 passes:** 55 vs. San Diego State (11/19/05) **50 passes:** 50 vs. Texas (9/12/09) 45 passes: 48 vs. Hawai'i (11/23/13) 40 passes: 42 vs. New Mexico (9/26/15) 35 passes: 36 vs. Washington State (9/19/15) **30 passes:** 30 vs. Hawai'i (10/11/14) 25 passes: 29 vs. Northern Illinois (9/3/16) **20 passes:** 21 vs. San Diego State (11/14/15) 10 passes: 18 vs. Utah State (10/30/15)

Opponent attempted...

55 passes: 55 by Bowling Green (9/17/11) **50 passes:** 50 by Hawai'i (11/23/13) 45 passes: 45 by Washington State (9/19/15) **40 passes:** 41 by by Nevada (10/17/15) 35 passes: 39 by Northern Illinois (9/3/16) 30 passes: 34 by UNLV (11/28/15) 25 passes: 28 vs. Boise State (10/24/15) **20 passes:** 23 by North Dakota (9/5/15) **15 passes:** 19 by San Diego State (11/14/15) **10 passes:** 10 by Air Force (10/10/15) **5 passes:** 8 by New Mexico (9/26/15) Less than 5 passes: 4 by Air Force (9/6/08) **Pass Completions**

Wyoming completed...

35 passes: 35 vs. Air Force (9/21/13) 30 passes: 30 vs. New Mexico (9/26/15) 25 passes: 25 vs. Washington State (9/19/15) 20 passes: 20 vs. North Dakota (9/5/15) 15 passes: 19 vs. Northern Illinois (9/3/16) **10 passes:** 14 vs. UNLV (11/28/15) Less than 10 passes: 9 vs. San Diego State (11/14/15)

Opponent completed...

35 passes: 37 by Washington State (9/19/15) **30 passes:** 33 by San José State (10/18/14) 25 passes: 25 by Nevada (10/17/15) 20 passes: 24 by Northern Illinois (9/3/16) 15 passes: 19 by UNLV (11/28/15)

10 passes: 12 by San Diego State (11/14/15) Less than 10 passes: 5 by Air Force (10/10/15) **Total Plays**

Wyoming ran...

95 offensive plays: 98 vs. Hawai'i (11/23/13) 90 offensive plays: 94 vs. New Mexico (11/29/14) 80 offensive plays: 85 vs. Northern Illinois (9/3/16) 70 offensive plays: 71 vs. UNLV (11/28/15) 60 offensive plays: 67 vs. Utah State (10/30/15) 50 offensive plays: 53 vs. San Diego State (11/14/15) **40 offensive plays:** 45 vs. TCU (10/9/10)

Opponent ran...

100 offensive plays: 100 by Ole Miss (9/25/04) 95 offensive plays: 95 by Baylor (9/6/86) 90 offensive plays: 92 by Hawai'i (11/23/13) 80 offensive plays: 86 by San José State (10/18/14) 70 offensive plays: 76 by Northern Illinois (9/3/16) **60 offensive plays:** 68 by UNLV (11/28/15) 50 offensive plays: 55 by New Mexico (9/26/15) Page 43

www.GoWyo.com

2016 Team Last Times

Miscellaneous Team Last Times

Had 400 Total Yards in a Half

Wyoming: 491 vs. Hawai'i, first half (11/23/13) Opponent: 409 by Boise State, first half (11/18/10)

Had 300 Total Yards in a Half

Wyoming: 319 vs. New Mexico, first half (11/29/14) Opponent: 313 by Utah State, second half (10/30/15)

Seven Turnovers Forced in a Game

Wyoming: NA

Opponent: 7, Ohio forced seven Wyoming turnovers (9/22/07) (Five interceptions and two fumble recoveries)

Six Turnovers Forced in a Game

Wyoming: 6 vs. Bowling Green (9/17/11) (Two interceptions and four fumble recoveries)

Opponents: 6, BYU forced six Wyoming turnovers (9/20/08) (Three interceptions and three fumble recoveries)

Five Turnovers Forced in a Game

Wyoming: 5 vs. TCU (11/5/11) (One interception and four fumble recoveries)

Opponents: 5, Utah forced five Wyoming turnovers (10/11/08) (Three interceptions and two fumble recoveries)

Four Turnovers Forced in a Game

Wyoming: 4 vs. Air Force (11/12/11) (One interception and three fumble recoveries)

Opponents: 4, Colorado State forced four Wyoming turnovers (11/7/15) (one interception and three fumble recoveries)

Six Interceptions Forced in a Game

Wyoming: NA

Opponent: 6, San Diego State intercepted six passes vs. Wyoming (11/17/01)

Five Interceptions Forced in a Game

Wyoming: 5 vs. Weber State (9/5/09)

Opponent: NA

Four Interceptions Forced in a Game

Wyoming: 4 vs. Ole Miss (9/25/04)
Opponents: 4 by Bowling Green (9/27/08)

Three Interceptions Forced in a Game

Wyoming: 3 vs. Colorado State (12/3/11) Opponents: 3 by Temple (12/17/11)

Four Fumble Recoveries in a Game

Wyoming: 4 vs. TCU (11/5/11) **Opponent:** 4 by Air Force (9/6/08)

Three Fumble Recoveries in a Game

Wyoming: 3 vs. Hawai'i (10/11/14) Opponent: 3 by Colorado State (11/7/15)

Scored 40 Points in a Half

Wyoming: 42 vs. Air Force, first half (9/21/13) Opponent: 42 by Michigan State, first half (9/27/14)

Scored 30 Points in a Half

Wyoming: 35 vs. Hawai'i. first half (11/23/13) **Opponent:** 30 by Utah State, first half (10/30/15)

Scored 20 Points in a Half

Wyoming: 21 vs. UNLV Second half (11/28/15) Opponent: 21 by UNLV, second half (11/28/15)

Scored 20 Points in a Quarter

Wyoming: 21 vs. Nevada, second quarter (10/17/15)
Opponent: 21 by Utah State, fourth quarter (10/30/15)

Shutouts

Wyoming shutout an opponent: 44-0 vs. Colorado State (11/20/10)

An opponent shutout Wyoming: 0-45 by TCU (10/9/10)

Had a Shutout in a Half

Wyoming: Wyoming shut out Northern Colorado in the first half (9/14/13) **Opponent:** San Dlego State shut out Wyoming in the first half (11/14/15)

Tie Games

The last time Wyoming played in a tie game:

28-28 vs. UTEP (9/28/91)

Games on Artificial Turf

The last time Wyoming played on artificial turf:

Wyoming 40, NIU 34 3 OT at War Memorial Stadium in Laramie, Wyo. (9/3/16)

The last time Wyoming won on artificial turf:

Wyoming 40, NIU 34 3 OT at War Memorial Stadium in Laramie, Wyo. (9/3/16)

Games on Grass

The last time Wyoming played on grass:

San Diego State 38, Wyoming 3 at Qualcomm Stadium in San Diego, Calif. (11/14/15)

The last time Wyoming won on grass:

Wyoming 30, San Diego State 27 at Qualcomm Stadium in San Diego, Calif. (10/29/11)



2016 Team Last Times

Individual Last Times

200 Yards Rushing

Wyoming: 232 Brian Hill, UNLV (11/28/15)

Opponent: 201 Kapri Bibbs, Colorado State (10/19/13)

150 Yards Rushing

Wyoming: 188 by Brian Hill, Nevada (10/17/15)

Opponent: 152, Chase Price, San Diego State (11/14/15)

100 Yards Rushing

Wyoming: 125 Brian Hill vs. Northern Illinois (9/3/16)

Opponent: 152, Chase Price, San Diego State (11/14/15), 140 Donnell Pumphrey, San Diego State (11/14/15)

Three Players Same Team with 100-yards Rushing

Wyoming: 151 Alvester Alexander, 122 Robert Herron and 119 Austyn Carta-Samuels vs. New Mexico (11/6/10)

Opponent: NA

Two Players Same Team with 100-yards Rushing

Wyoming: 138 Brett Smith and 116 Shaun Wick vs. New Mexico (10/12/13)

Opponent: 152, Chase Price, San Diego State (11/14/15), 140 Donnell Pumphrey, San Diego State (11/14/15)

500 Yards Passing

Wyoming: N/A

Opponent: 542 Ryan Fien, Idaho (8/31/96)

400 Yards Passing

Wyoming: 498 Brett Smith vs. Hawai'i (11/23/13)

Opponent: 499 Sean Schroeder, Hawai'i (11/23/13)

300 Yards Passing

Wyoming: 366 Cameron Coffman vs. New Mexico (9/26/15) Opponent: 330 Brogan Roback, Eastern Michigan (9/12/15)

200 Yards Receiving

Wyoming: 219 Chris McNeill vs. Idaho in overtime (9/22/12) Opponent: 226 Jimmy Young, TCU (10/25/08)

100 Yards Receiving

Wyoming: 104 Tanner Gentry vs. Northern Illinois (9/3/16) and 106 Jake Maulhardt vs. Northern Illinois (9/3/16) Opponent: 144 Kenny Golladay Northern Illinois (9/3/16)
Three Players Same Team with 100-yards Receiving

Wyoming: N/A

Opponent: 171 Tyler Winston, 129 Chandler Jones and 119 Billy Freeman, San Jose State (10/26/13)

Two Players Same Team with 100-yards Receiving

Wyoming: 104 Tanner Gentry vs. Northern Illinois (9/3/16) and 106 Jake Maulhardt vs. Northern Illinois (9/3/16)

Opponent: 150 Richy Turner and 111 Aaron Bradley, Nevada (10/6/12)

Three or More Touchdown Passes Thrown

Wyoming: 3 by Cameron Coffman vs. Nevada (10/17/15)

Opponent: 3 by Maxwell Smith, San Diego State (11/14/15)

Three or More Receiving Touchdowns

Wyoming: 4 by Robert Herron vs. Hawai'i (11/23/13) Opponent: 4 by Chris Gant, Hawai'i (11/23/13)

Four or More Rushing Touchdowns:

Wyoming: 5 by Alvester Alexander vs. Colorado State (11/20/10)

Opponent: 4 by Adam Muema, San Diego State (11/24/12)

Three Rushing Touchdowns:

Wyoming: 3 by Shaun Wick vs. Cal Poly (9/15/12)

Opponent: 3 by Jay Ajayi, Boise State (11/16/13)

Three Interceptions by One Player in the Same Game

Wyoming: 3 by Shamiel Gary vs. Weber State (9/5/09)

Opponent: NA

Two Interceptions by One Player in the Same Game

Wyoming: 2 by Tyran Finley vs. Fresno State (11/1/14) Opponent: 2 by Wes Steelhammer Air force, (10/10/15)

Three Fumble Recoveries by One Player in the Same Game

Wyoming: NA

Opponent: 3 by Justin Luettgerodt, Brigham Young (11/12/05)

Miscellaneous Individual Last Times

Punt Return for a Touchdown

Wyoming: Chris McNeill vs. UNLV, 76 yards (10/15/11)

Kickoff Return for a Touchdown

Wyoming: Devin Moore vs. Colorado State, 98 yards (11/23/07)

Interception Return for a Touchdown

Wyoming: Blair Burns vs. Colorado State, 99 yards (11/3/12)

Two Interception Returns for Touchdowns by the Same Team

Wyoming: Jordan Stanton vs. Northern Colorado, 39 yards (9/14/13)

Cortland Fort vs. Northern Colorado, 50 yards (9/14/13)

Fumble Return for a Touchdown

Wyoming: Blair Burns vs. San José State, 63 yards (10/18/14)

Recovered Fumble in End Zone for a Touchdown

Wyoming: James Caraway vs. Utah State (10/8/11)

Fake Punt for a Touchdown

Wyoming: Brett Ralph vs. Nevada, 35 yards (9/23/00)

Blocked Punt Return for a Touchdown

Wyoming: Ghaali Muhammad vs. Texas, 6 yards (9/12/09)

(Punt blocked by Luke Ruff)

Blocked Field Goal for a Touchdown

Wyoming: N/A

Safety Wyoming: Mitch Unrein and Weston Johnson vs. New Mexico (10/10/09) Opponent: Donte Deayon, Boise State, 75 yards (11/22/14)

Opponent: Carlos Wiggins, New Mexico, 97 yards (11/29/14)

Opponent: Latrell Gibbs, Appalachian State, 91 yards (10/3/15)

Opponent: Stephen Persley, New Mexico, 6 yards (10/6/01) David Crockett, New Mexico, 17 yards (10/6/01)

Opponent: Corey Bell, Boise State, 19 yards (10/27/12)

Opponent: Shea McClellin, Boise State, (9/18/10)

Opponent: N/A

Opponent: Jon rocquemore, Utah state, 14 yards (10/30/15)

Opponent: Sidney Hodge, UNLV, 53 yards (11/17/12)

Opponent: Team, BYU (10/23/10)



Wyoming Cowboys Wyoming Cowboys Combined Team Statistics (as of Sep 04, 2016) All games

	onent Score Att. THERN ILLINOIS W 40-34 18483	Record: Over: All games 1-0 Conference 0-0	1-0 0-0 0-0
Rushing HILL, Brian ALLEN, Josh CONWAY, Austin WICK, Shaun GENTRY, Tanner Total Opponents Passing	gp att gain loss net avg td lg avg/g 1 33 132 7 125 3.8 2 13 125.0 1 10 73 3 70 7.0 1 25 70.0 1 1 22 0 22 22.0 0 22 22.0 1 7 23 4 19 2.7 0 10 19.0 1 3 16 6 10 3.3 0 8 10.0 1 56 266 23 243 4.3 3 25 243.0 1 37 155 22 133 3.6 2 34 133.0 gp effic comp-att-int pct yds td lg syg	Non-Conference 1-0 Team Statistics FIRST DOWNS Rushing Passing Penalty RUSHING YARDAGE Rushing Attempts Average Per Rush	1-0 0-0 0-0 WY OPP 28 19 9 6 13 12 6 1 243 133 56 37 4.3 3.6
ALLEN, Josh Total Opponents Receiving	1 159.24 19-29-0 65.5 245 2 44 245 1 159.24 19-29-0 65.5 245 2 44 245 1 157.78 24-39-0 61.5 329 3 51 329 gp no. yds avg td lg avg/g	0 TDs Rushing 0 PASSING YARDAGE Comp-Att-Int Average Per Pass	243.0 133.0 3 2 245 329 19-29-0 24-39-0 8.4 8.4
GENTRŸ, Tanner MAULHARDT, J. HOLLISTER, J. PRICE, James JOHNSON, C.J. HILL, Brian HARSHMAN, J. Total Opponents	1 8 104 13.0 1 24 104.0 1 5 106 21.2 0 44 106.0 1 2 7 3.5 1 5 7.0 1 1 13 13.0 0 13 13.0 1 1 7 7.0 0 7 7.0 1 1 5 5.0 0 5 5.0 1 1 3 3.0 0 3 3.0 1 19 245 12.9 2 44 245.0 1 24 329 13.7 3 51 329.0	Average Per Catch Average Per Game TDs Passing TOTAL OFFENSE Average Per Play Average Per Game KICK RETURNS: #-Yards PUNT RETURNS: #-Yards INT RETURNS: #-Yards FUMBLES-LOST	12.9 13.7 245.0 329.0 2 3 488 462 5.7 6.1 488.0 462.0 3-95 3-70 51 3-23 0-0 0-0 1-0 1-1
Field Goals ROTHE, Cooper	fg pct. 01-19 20-29 30-39 40-49 50-99 lg 2-4 50.0 0-0 0-0 2-3 0-1 0-0 39	0 PUNTS-AVG TIME OF POSSESSION/Ga 3RD-DOWN Conversions	7/18 5/18
Scoring HILL, Brian ROTHE, Cooper HOLLISTER, J. ALLEN, Josh	td fg kick rush rcv pass dxp saf pts 2 12 - 2-4 4-4 10 1 6 1 6	4TH-DOWN Conversions Interceptions r Punting no	1/1 1/3 no. yds avg td Ig
GENTRY, Tanner Total Opponents Score by Quarters	1 - 6 5 2-4 4-4 40 5 0-2 4-5 - 34 1st 2nd 3rd 4th OT Total		6 235 39.2 50 0 0 3 1 0 no. yds avg td lg 5 -1 -0.2 0 7 5 -1 -0.2 0 7
Wyoming Cowboys Opponents	3 10 14 0 13 40 7 6 7 7 7 34	Opponents	3 23 7.7 0 19 no. yds avg td lg 3 95 31.7 0 48 3 95 31.7 0 48 3 70 23.3 0 36
		,	5 5 0 0 0 130 130 0 0 104 0 0 0 114 114 0 0 106 0 0 0 106 106 0 0 0 0 95 95 0 95 95 0 0 0 0 0 70 70 0 3 245 -1 95 0 582 582 0
		ALLEN, Josh HILL, Brian CONWAY, Austin WICK, Shaun GENTRY, Tanner Total	g plays rush pass total avg/g 1 39 70 245 315 315.0 1 33 125 0 125 125.0 1 1 22 0 22 22.0 1 7 19 0 19 19.0 1 3 10 0 10 10.0 1 85 243 245 488 488.0 1 76 133 329 462 462.0
## Defensive Leaders 28 WINGARD, Andrew 30 WILSON, Logan 7 MAY, D.J. 45 WACHA, Lucas 5D GAFFORD, Rico Total Opponents	Tackles gp ua a tot tfl/yds v 1 7 5 12 1.0-1 1 7 2 9 1.0-6 1 7 2 9 1.0-1 1 4 4 8 1.0-1 1 7 1 8 1 47 22 69 7-21 1 47 44 91 7-21	Sacks no-yds Pass defense int-yds brup <td>Fumbles blkd rcv-yds ff kick saf</td>	Fumbles blkd rcv-yds ff kick saf

Wyoming Cowboys Wyoming Cowboys Overall Team Statistics (as of Sep 04, 2016) All games

Team Statistics	WY	OPP
SCORING	40	34
Points Per Game	40.0	34.0
Points Off Turnovers	0	0
FIRST DOWNS	28	19
Rushing	9	6
Passing	13	12
Penalty	6	1
RUSHING YARDAGE	243	133
Yards gained rushing	266	155
Yards lost rushing	23	22
Rushing Attempts	56	37
Average Per Rush	4.3	3.6
Average Per Game	243.0	133.0
TDs Rushing	3	2
PASSING YARDAGE	245	329
Comp-Att-Int	19-29-0	24-39-0
Average Per Pass	8.4	8.4
Average Per Catch	12.9	13.7
Average Per Game	245.0	329.0
TDs Passing	2	3
TOTAL OFFENSE	488	462
Total Plays	85	76
Average Per Play	5.7	6.1
Average Per Game	488.0	462.0
KICK RETURNS: #-Yards	3-95	3-70
PUNT RETURNS: #-Yards	51	3-23
INT RETURNS: #-Yards	0-0	0-0
KICK RETURN AVERAGE	31.7	23.3
PUNT RETURN AVERAGE	-0.2	7.7
INT RETURN AVERAGE	0.0	0.0
FUMBLES-LOST	1-0	1-1
PENALTIES-Yards	10-100	12-106
Average Per Game	100.0	106.0
PUNTS-Yards	6-235	6-252
Average Per Punt	39.2	42.0
Net punt average	35.3	42.2
KICKOFFS-Yards	6-374	5-325
Average Per Kick	62.3	65.0
Net kick average	38.2	36.0
TIME OF POSSESSION/Game	35:39	24:21
3RD-DOWN Conversions	7/18	5/18
3rd-Down Pct	39%	28%
4TH-DOWN Conversions	1/1	1/3
4th-Down Pct	100%	33%
SACKS BY-Yards	1-10	0-0
MISC YARDS	0	0
TOUCHDOWNS SCORED	5	5
FIELD GOALS-ATTEMPTS	2-4	0-2
ON-SIDE KICKS	0-0	0-0
RED-ZONE SCORES	(5-6) 83%	(3-3) 100%
RED-ZONE TOUCHDOWNS	(4-6) 67%	(3-3) 100%
PAT-ATTEMPTS	(4-4) 100%	(4-5) 80%
ATTENDANCE	18483	0
Games/Avg Per Game	1/18483	0/0
Neutral Site Games		0/0

Score by Quarters	1st	2nd	3rd	4th	ОТ	Total
Wyoming Cowboys	3	10	14	0	13	40
Opponents	7	6	7	7	7	34

Wyoming Cowboys Wyoming Cowboys Overall Individual Statistics (as of Sep 04, 2016) All games

Rushing	gp	att	gain	loss	net	avg	td	lg	avç	<u> </u>
HILL, Brian	1	33	132	7	125	3.8	2	13	125	5.0
ALLEN, Josh	1	10	73	3	70	7.0	1	25	70	0.0
CONWAY, Austin	1	1	22	0	22	22.0	0	22	22	2.0
WICK, Shaun	1	7	23	4	19	2.7	0	10	19	0.0
GENTRY, Tanner	1	3	16	6	10	3.3	0	8	10	0.0
TEAM	1	2	0	3	-3	-1.5	0	0	-3	3.0
Total	1	56	266	23	243	4.3	3	25	243	3.0
Opponents	1	37	155	22	133	3.6	2	34	133	3.0
Passing	gp			np-att-in		oct	yds	td	lg	avg/g
ALLEN, Josh	1	159.24		9-29-0		5.5	245	2	44	245.0
Total	1	159.24		9-29-0	65	.5	245	2	44	245.0
Opponents	1	157.78	24	4-39-0	61	.5	329	3	51	329.0
Receiving	gp	no.	yds	avg	td	lg	avg/	g		
GENTRY, Tanner	1	8	104	13.0	1	24	104.	0		
MAULHARDT, J.	1	5	106	21.2	0	44	106.	0		
HOLLISTER, J.	1	2	7	3.5	1	5	7.	0		
PRICE, James	1	1	13	13.0	0	13	13.	0		
JOHNSON, C.J.	1	1	7	7.0	0	7	7.	0		
HILL, Brian	1	1	5	5.0	0	5	5.	0		
HARSHMAN, J.	1	1	3	3.0	0	3	3.	0		
Total	1	19	245	12.9	2	44				
Opponents	1	24	329	13.7	3	51	329.	0		

Punt Returns	no.	yds	avg	td	lg
CONWAY, Austin	5	-1	-0.2	0	7
Total	5	-1	-0.2	0	7
Opponents	3	23	7.7	0	19
Interceptions	no.	yds	avg	td	lg
Total	0	0	0.0	0	0
Opponents	0	0	0.0	0	0
Kick Returns	no.	yds	avg	td	lg
MAY, D.J.	3	95	31.7	0	48
Total	3	95	31.7	0	48
Opponents	3	70	23.3	0	36
Fumble Returns	no.	yds	avg	td	lg
Total	0	0	0.0	0	0
Opponents	0	0	0.0	0	0

Wyoming Cowboys Wyoming Cowboys Overall Individual Statistics (as of Sep 04, 2016) All games

				PAT	•				
Scoring	td	fg	kick	rush	rcv	pass	dxp	saf	pts
HILL, Brian	2	-	-	-	-	-	-	-	12
ROTHE, Cooper	-	2-4	4-4	-	-	-	-	-	10
ALLEN, Josh	1	-	-	-	-	-	-	-	6
GENTRY, Tanner	1	-	-	-	-	-	-	-	6
HOLLISTER, J.	1	-	-	-	-	-	-	-	6
Total	5	2-4	4-4	-	-	-	-	-	40
Opponents	5	0-2	4-5	-	-	-	-	-	34
* *			•				•		

Total Offense	g	plays	rush	pass	total	avg/g
ALLEN, Josh	1	39	70	245	315	315.0
HILL, Brian	1	33	125	0	125	125.0
CONWAY, Austin	1	1	22	0	22	22.0
WICK, Shaun	1	7	19	0	19	19.0
GENTRY, Tanner	1	3	10	0	10	10.0
TEAM	1	2	-3	0	-3	-3.0
Total	1	85	243	245	488	488.0
Opponents	1	76	133	329	462	462.0

Field Goals	fg	pct. 01-19	20-29	30-39	40-49	50-99	lg	blk
ROTHE, Cooper	2-4	50.0 0-0	0-0	2-3	0-1	0-0	39	0
FG Sequence	Wyomi	ng Cowboys		Oppo	nents			
Northern Illinois	(35),(3	9),48,37		53,38				

Punting	no.	yds	avg	lg	tb	fc	i20	50+	blk
WOOD, Ethan	6	235	39.2	50	0	0	3	1	0
Total	6	235	39.2	50	0	0	3	1	0
Opponents	6	252	42.0	48	0	1	1	0	0

	Kickoffs	no.	yds avg	tb c	ob retn	net y	ydln
Numbers in (parentheses) indicate field goal was made.	ROTHE, Cooper	6	374 62.3	3	0		
	Total	6	374 62.3	3	0 23.3 3	38.2	26
	Opponents	5	325 65.0	2	0 31.7 3	36.0	29

Wyoming Cowboys Wyoming Cowboys Overall Individual Statistics (as of Sep 04, 2016) All games

All Purpose	g	rush	rcv	pr	kr	ir	total	avg/g
HILL, Brian	1	125	5	0	0	0	130	130.0
GENTRY, Tann	1	10	104	0	0	0	114	114.0
MAULHARDT, J.	1	0	106	0	0	0	106	106.0
MAY, D.J.	1	0	0	0	95	0	95	95.0
ALLEN, Josh	1	70	0	0	0	0	70	70.0
CONWAY, Austi	1	22	0	-1	0	0	21	21.0
WICK, Shaun	1	19	0	0	0	0	19	19.0
PRICE, James	1	0	13	0	0	0	13	13.0
HOLLISTER, J.	1	0	7	0	0	0	7	7.0
JOHNSON, C.J.	1	0	7	0	0	0	7	7.0
HARSHMAN, J.	1	0	3	0	0	0	3	3.0
TEAM	1	-3	0	0	0	0	-3	-3.0
Total	1	243	245	-1	95	0	582	582.0
Opponents	1	133	329	23	70	0	555	555.0

Wyoming Cowboys Wyoming Cowboys Overall Defensive Statistics (as of Sep 04, 2016) All games

				Та	ckles		Sacks	Pass	defens	e .	Fumbles	3	blkd	
#	Defensive Leaders	gp	ua	а	tot	tfl/yds	no-yds	int-yds	brup	qbh	rcv-yds	ff	kick	saf
28	WINGARD, Andrew	1	7	5	12	1.0-1								
30	WILSON, Logan	1	7	2	9	1.0-6					1-0			
7	MAY, D.J.	1	7	2	9	1.0-1			•					
5D	GAFFORD, Rico	1	7	1	8								•	•
45	WACHA, Lucas	1	4	4	8	1.0-1			•					
6	EPPS, Marcus	1	3	2	5				1				•	
57	APPLEBY, Chase	1	2	1	3				1					
85	MAYFIELD, Tyree	1	2	1	3								•	
1	HULL, Antonio	1	2		2				2					
42	PROSSER, Kevin	1	1	1	2	1.0-1							•	
91	GRANDERSON, C.	1	2		2	1.0-10	1.0-10		1					
87	CAIN, Conner	1	1		1	1.0-1								
11	NZEOCHA, Eric	1	1		1									
8	ORTIZ, Jalen	1	•	1	1								•	•
22	EVANS, Nico	1	•	1	1				•					
2	PRIESTER, R.	1	1		1								•	
13	OKWOLI, John	1		1	1									
93	GHAIFAN, Y.	1							1					
	Total	1	47	22	69	7-21	1-10		6		1-0			
	Opponents	1	47	44	91	7-21	0-0		3					

Wyoming Cowboys Wyoming Cowboys Team Game-by-Game (as of Sep 04, 2016) All games

TEAM STATISTICS

			Rushin	g		F	Receivir	ng	-	Pass	sing			Kic	k Retu	ırns		Pu	nt Reti	urns		tot
Date	Opponent	no.	yds	td	lg	no.	yds	td I	lg	cmp-att-int	yds	td	lg	no.	yds	td	Ig	no.	yds	td	Ig	off
Sep 03	NORTHERN ILLINOIS	56	243	3	25	19	245	2 4	14	19-29-0	245	2	44	3	95	0	48	5	-1	0	7	488
		56	243	3	25	19	245	2 4	14	19-29-0	245	2	44	3	95	0	48	5	-1	0	7	488
Opponent	S	37	133	2	34	24	329	3 5	51	24-39-0	329	3	51	3	70	0	36	3	23	0	19	462

Games: 1 • Avg/rush: 4.3 • Avg/catch: 12.9 • Pass effic: 159.24 • KR avg: 31.7 • PR avg: -0.2 • All purpose avg/game: 582.0 • Total offense avg/gm: 488.0

		Ta	ckles		Sacks	Fun	nble	Pass I	Defens	е	blkd	PAT A	Attempt	s		off	
Date Opponent	ua	a	total	tfl-yds	no-yds	ff	fr-yds	int-yds	qbh	brup	kick	kick	rush	rcv	saf	t/o	pts
Sep 03 NORTHERN ILLINOIS	47	22	69	7.0-21	1.0-10	0	1-0	0-0	0	6	0	4-4	0	0	0	0	40
	47	22	69	7.0-21	1.0-10	0	1-0	0-0	0	6	0	4-4	0	0	0	0	40
Opponents	47	44	91	7.0-21	0.0-0	0	0-0	0-0	0	3	0	4-5	0	0	0	0	34

				Pun	nting					Field	Goals		Ki	ckoffs		
Date Opponent	no.	yds	avg	long	blkd	tb	fc	50+	i20	md-att	long blkd	no.	yds	avg	tb	ob
Sep 03 NORTHERN ILLINOIS	6	235	39.2	50	0	0	0	1	3	2-4	39 0	6	374	62.3	3	0
	6	235	39.2	50	0	0	0	1	3	2-4	39 0	6	374	62.3	3	0
Opponents	6	252	42.0	48	0	0	1	0	1	0-2	0 0	5	325	65.0	2	0

Wyoming Cowboys Wyoming Cowboys Opponent Game-by-Game (as of Sep 04, 2016) All games

OPPONENT STATISTICS

			Rushin	g	F	Receivir	ng	Pas	sing		Ki	ck Reti	urns		Pui	nt Retu	urns		tot
Date	Opponent	no.	yds	td Ig	no.	J J		cmp-att-int	yds	td lo	no.	yds	td	lg	no.	yds	td	lg	off
Sep 03	NORTHERN ILLINOIS	37	133	2 34	24	329	3 51	24-39-0	329	3 51	3	70	0	36	3	23	0	19	462
		37	133	2 34	24	329	3 51	24-39-0	329	3 51	3	70	0	36	3	23	0	19	462
Wyoming (Cowboys	56	243	3 25	19	245	2 44	19-29-0	245	2 44	3	95	0	48	5	-1	0	7	488

Games: 1 • Avg/rush: 3.6 • Avg/catch: 13.7 • Pass effic: 157.78 • KR avg: 23.3 • PR avg: 7.7 • All purpose avg/game: 555.0 • Total offense avg/gm: 462.0

		Ta	ckles		Sacks	Fun	nble	Pass I	Defens	е	blkd	PAT A	Attempt	:S		off	
Date Opponent	ua	а	total	tfl-yds	no-yds	ff	fr-yds	int-yds	qbh	brup	kick	kick	rush	rcv	saf	t/o	pts
Sep 03 NORTHERN ILLINOIS	47	44	91	7.0-21	0.0-0	0	0-0	0-0	0	3	0	4-5	0	0	0	0	34
	47	44	91	7.0-21	0.0-0	0	0-0	0-0	0	3	0	4-5	0	0	0	0	34
Wyoming Cowboys	47	22	69	7.0-21	1.0-10	0	1-0	0-0	0	6	0	4-4	0	0	0	0	40

				Pun	iting					Field	Goals		Ki	ckoffs		
Date Opponent	no.	yds	avg	long	blkd	tb	fc	50+	i20	md-att	long blkd	no.	yds	avg	tb	ob
Sep 03 NORTHERN ILLINOIS	6	252	42.0	48	0	0	1	0	1	0-2	0 0	5	325	65.0	2	0
	6	252	42.0	48	0	0	1	0	1	0-2	0 0	5	325	65.0	2	0
Wyoming Cowboys	6	235	39.2	50	0	0	0	1	3	2-4	39 0	6	374	62.3	3	0

Wyoming Cowboys Wyoming Cowboys By-Quarter Statistics (as of Sep 04, 2016) All games

3rd-Down Conversions

Date	Opponent		Score	Overa	all	1st Q	tr	2nd C)tr	3rd Q	<u>l</u> tr	4th C	tr.	Overtii	me
Sep 03, 2016	NORTHERN ILLINOIS	W	40-34	7-18	38.9	2-5	40.0	1-4	25.0	1-2	50.0	2-5	40.0	1-2	50.0
	Wyoming Cowboys			7-18	38.9	2-5	40.0	1-4	25.0	1-2	50.0	2-5	40.0	1-2	50.0
	Opponents			5-18	27.8	3-5	60.0	1-3	33.3	1-4	25.0	0-3	0.0	0-3	0.0

4th-Down Conversions

Date	Opponent		Score	Over	rall	1st Q	tr	2nd	Qtr	3rd Q	<u>tr</u>	4th C)tr	Overti	me
Sep 03, 2016	NORTHERN ILLINOIS	W	40-34	1-1	100.0	0-0	0.0	1-1	100.0	0-0	0.0	0-0	0.0	0-0	0.0
	Wyoming Cowboys			1-1	100.0	0-0	0.0	1-1	100.0	0-0	0.0	0-0	0.0	0-0	0.0
	Opponents			1-3	33.3	0-0	0.0	0-0	0.0	0-0	0.0	1-2	50.0	0-1	0.0

Time of Possession

Date	Opponent		Score	Overall	1st Qtr	2nd Qtr	3rd Qtr	4th Qtr	Overtime
Sep 03, 2016	NORTHERN ILLINOIS	W	40-34	35:39	7:52	9:42	8:44	9:21	0:00
	Wyoming Cowboys		Total	35:39	7:52	9:42	8:44	9:21	0:00
			Avg.	35:39	7:52	9:42	8:44	9:21	0:00
	Opponents		Total	24:21	7:08	5:18	6:16	5:39	0:00
			Avg.	24:21	7:08	5:18	6:16	5:39	0:00

Wyoming Cowboys Wyoming Cowboys Red-Zone Results (as of Sep 04, 2016) All games

Wyoming Cowboys Inside Opponent Red-Zone

				Times	Times	Total		Rush	Pass	FGs		Failed	to sco	re inside	RZ	
Date	Opponent		Score	In RZ	Scored	Pts	TDs	TDs	TDs	Made	FGA	Down	Int	Fumb	Half	Game
Sep 03, 2016	NORTHERN ILLINOIS	W	40-34	6	5	30	4	2	2	1	1	0	0	0	0	0
	Totals			6	5	30	4	2	2	1	1	0	0	0	0	0
	5 of 6 (83.3%)		·							•						

Opponents Inside Wyoming Cowboys Red-Zone

				Times	Times	Total		Rush	Pass	FGs		Failed	to sco	re inside	RZ	
Date	Opponent		Score	In RZ	Scored	Pts	TDs	TDs	TDs	Made	FGA	Down	Int	Fumb	Half	Game
Sep 03, 2016	NORTHERN ILLINOIS	W	40-34	3	3	21	3	2	1	0	0	0	0	0	0	0
	Totals			3	3	21	3	2	1	0	0	0	0	0	0	0

3 of 3 (100.0%)

INDIVIDUAL GAME HIGHS

Rushes	33	HILL, Brian vs Northern Illinois (Sep 03, 2016)
Yards Rushing	125	HILL, Brian vs Northern Illinois (Sep 03, 2016)
TD Rushes	2	HILL, Brian vs Northern Illinois (Sep 03, 2016)
Long Rush	25	ALLEN, Josh vs Northern Illinois (Sep 03, 2016)
Pass attempts	29	ALLEN, Josh vs Northern Illinois (Sep 03, 2016)
Pass completions	19	ALLEN, Josh vs Northern Illinois (Sep 03, 2016)
Yards Passing	245	ALLEN, Josh vs Northern Illinois (Sep 03, 2016)
TD Passes	2	ALLEN, Josh vs Northern Illinois (Sep 03, 2016)
Long Pass	44	ALLEN, Josh vs Northern Illinois (Sep 03, 2016)
Receptions	8	GENTRY, Tanner vs Northern Illinois (Sep 03, 2016)
Yards Receiving	106	MAULHARDT, J. vs Northern Illinois (Sep 03, 2016)
TD Receptions	1	GENTRY, Tanner vs Northern Illinois (Sep 03, 2016)
	1	HOLLISTER, J. vs Northern Illinois (Sep 03, 2016)
Long Reception	44	MAULHARDT, J. vs Northern Illinois (Sep 03, 2016)
Field Goals	2	ROTHE, Cooper vs Northern Illinois (Sep 03, 2016)
Long Field Goal	39	ROTHE, Cooper vs Northern Illinois (Sep 03, 2016)
Punts	6	WOOD, Ethan vs Northern Illinois (Sep 03, 2016)
Punting Avg	39.2	WOOD, Ethan vs Northern Illinois (Sep 03, 2016)
Long Punt	50	WOOD, Ethan vs Northern Illinois (Sep 03, 2016)
Punts inside 20	3	WOOD, Ethan vs Northern Illinois (Sep 03, 2016)
Long Punt Return	7	CONWAY, Austin vs Northern Illinois (Sep 03, 2016)
Long Kickoff Return	48	MAY, D.J. vs Northern Illinois (Sep 03, 2016)
Tackles	12	WINGARD, Andrew vs Northern Illinois (Sep 03, 2016)
Sacks	1.0	GRANDERSON, C. vs Northern Illinois (Sep 03, 2016)
Tackles For Loss	1.0	MAY, D.J. vs Northern Illinois (Sep 03, 2016)
	1.0	WINGARD, Andrew vs Northern Illinois (Sep 03, 2016)
	1.0	WILSON, Logan vs Northern Illinois (Sep 03, 2016)
	1.0	PROSSER, Kevin vs Northern Illinois (Sep 03, 2016)
	1.0	WACHA, Lucas vs Northern Illinois (Sep 03, 2016)
	1.0	CAIN, Conner vs Northern Illinois (Sep 03, 2016)
	1.0	GRANDERSON, C. vs Northern Illinois (Sep 03, 2016)

TEAM GAME HIGHS

Rushes	56	vs Northern Illinois (Sep 03, 2016)
Yards Rushing	243	vs Northern Illinois (Sep 03, 2016)
Yards Per Rush	4.3	vs Northern Illinois (Sep 03, 2016)
TD Rushes	3	vs Northern Illinois (Sep 03, 2016)
Pass attempts	29	vs Northern Illinois (Sep 03, 2016)
Pass completions	19	vs Northern Illinois (Sep 03, 2016)
Yards Passing	245	vs Northern Illinois (Sep 03, 2016)
Yards Per Pass	8.4	vs Northern Illinois (Sep 03, 2016)
TD Passes	2	vs Northern Illinois (Sep 03, 2016)
Total Plays	85	vs Northern Illinois (Sep 03, 2016)
Total Offense	488	vs Northern Illinois (Sep 03, 2016)
Yards Per Play	5.7	vs Northern Illinois (Sep 03, 2016)
Points	40	vs Northern Illinois (Sep 03, 2016)
Sacks By	1	vs Northern Illinois (Sep 03, 2016)
First Downs	28	vs Northern Illinois (Sep 03, 2016)
Penalties	10	vs Northern Illinois (Sep 03, 2016)
Penalty Yards	100	vs Northern Illinois (Sep 03, 2016)
Punts	6	vs Northern Illinois (Sep 03, 2016)
Punting Avg	39.2	vs Northern Illinois (Sep 03, 2016)
Long Punt	50	vs Northern Illinois (Sep 03, 2016)
Punts inside 20	3	vs Northern Illinois (Sep 03, 2016)
Long Punt Return	7	vs Northern Illinois (Sep 03, 2016)

OPPONENT INDIVIDUAL GAME HIGHS

Rushes	11	HARE, Drew, vs Northern Illinois (Sep 03, 2016)
Yards Rushing	82	GOLLADAY, Kenny, vs Northern Illinois (Sep 03, 2016)
TD Rushes	1	HARE, Drew, vs Northern Illinois (Sep 03, 2016)
	1	GOLLADAY, Kenny, vs Northern Illinois (Sep 03, 2016)
Long Rush	34	GOLLADAY, Kenny, vs Northern Illinois (Sep 03, 2016)
Pass attempts	39	HARE, Drew, vs Northern Illinois (Sep 03, 2016)
Pass completions	24	HARE, Drew, vs Northern Illinois (Sep 03, 2016)
Yards Passing	329	HARE, Drew, vs Northern Illinois (Sep 03, 2016)
TD Passes	3	HARE, Drew, vs Northern Illinois (Sep 03, 2016)
Long Pass	51	HARE, Drew, vs Northern Illinois (Sep 03, 2016)
Receptions	10	GOLLADAY, Kenny, vs Northern Illinois (Sep 03, 2016)
Yards Receiving	144	GOLLADAY, Kenny, vs Northern Illinois (Sep 03, 2016)
TD Receptions	2	GOLLADAY, Kenny, vs Northern Illinois (Sep 03, 2016)
Long Reception	51	BLAKE, Christia, vs Northern Illinois (Sep 03, 2016)
Punts	6	AMBROSE, Jake, vs Northern Illinois (Sep 03, 2016)
Punting Avg	42.0	AMBROSE, Jake, vs Northern Illinois (Sep 03, 2016)
Long Punt	48	AMBROSE, Jake, vs Northern Illinois (Sep 03, 2016)
Punts inside 20	1	AMBROSE, Jake, vs Northern Illinois (Sep 03, 2016)
Long Punt Return	19	LURRY, Shawun, vs Northern Illinois (Sep 03, 2016)
Long Kickoff Return	36	TURNER, Areger, vs Northern Illinois (Sep 03, 2016)
Tackles	13	ALLEN, Mycial, vs Northern Illinois (Sep 03, 2016)
Tackles For Loss	1.5	PAYTON, Jamaal, vs Northern Illinois (Sep 03, 2016)

OPPONENT TEAM GAME HIGHS

Rushes	37	vs Northern Illinois (Sep 03, 2016)
Yards Rushing	133	vs Northern Illinois (Sep 03, 2016)
Yards Per Rush	3.6	vs Northern Illinois (Sep 03, 2016)
TD Rushes	2	vs Northern Illinois (Sep 03, 2016)
Pass attempts	39	vs Northern Illinois (Sep 03, 2016)
Pass completions	24	vs Northern Illinois (Sep 03, 2016)
Yards Passing	329	vs Northern Illinois (Sep 03, 2016)
Yards Per Pass	8.4	vs Northern Illinois (Sep 03, 2016)
TD Passes	3	vs Northern Illinois (Sep 03, 2016)
Total Plays	76	vs Northern Illinois (Sep 03, 2016)
Total Offense	462	vs Northern Illinois (Sep 03, 2016)
Yards Per Play	6.1	vs Northern Illinois (Sep 03, 2016)
Points	34	vs Northern Illinois (Sep 03, 2016)
First Downs	19	vs Northern Illinois (Sep 03, 2016)
Penalties	12	vs Northern Illinois (Sep 03, 2016)
Penalty Yards	106	vs Northern Illinois (Sep 03, 2016)
Turnovers	1	vs Northern Illinois (Sep 03, 2016)
Punts	6	vs Northern Illinois (Sep 03, 2016)
Punting Avg	42.0	vs Northern Illinois (Sep 03, 2016)
Long Punt	48	vs Northern Illinois (Sep 03, 2016)
Punts inside 20	1	vs Northern Illinois (Sep 03, 2016)
Long Punt Return	19	vs Northern Illinois (Sep 03, 2016)